

M12 male recept. A-cod. rear

PUR AWG24+22 shielded vt UL/CSA+drag ch. 1m

DeviceNet, CANopen Flange male M12, 5-pole shielded Rear mounting

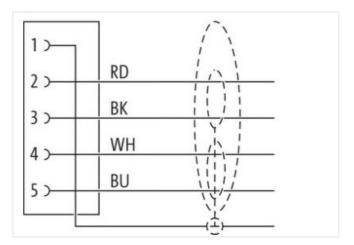
Further cable lengths on request.

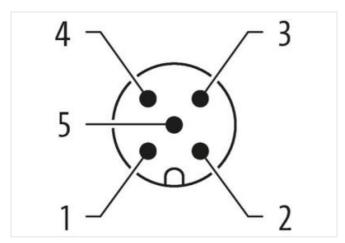
The resistance to aggressive media should be individually tested for your application. Further details on request.

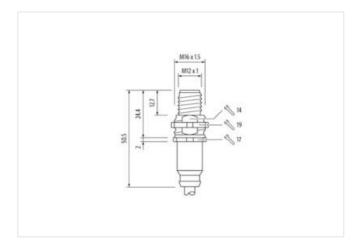
Link to Product

Illustration









Product may differ from Image











Cable length

1 m

Side 1

Tightening torque 0,6 Nm

The information in this Product-PDF has been compiled with the utmost care.

Liability for the correctness completeness and topicality of the information is restricted to gross negligence. Version: 2024-05-17



stay connected

Mounting method	inserted, screwed
Coating contact	gold plated
Family construction form	M12
Thread	M12 x 1
Coding	A
Material contact	Copper alloy
Material	Brass
No. of poles	5
Degree of protection (EN IEC 60529)	IP67
Side 2	
Stripping length (jacket)	20 mm
Commercial data	
ECLASS-6.0	27279220
ECLASS-6.1	27279220
ECLASS-7.0	27440103
ECLASS-7.0	27440103
ECLASS-9.0	27440103
ECLASS-9.0 ECLASS-10.1	27440103
ECLASS-10.1	27440103
ECLASS-11.1	27440103
ETIM-5.0	EC001855
customs tariff number	85444290
GTIN	4048879640435
Packaging unit	1
	'
Electrical data Supply	
Operating voltage AC max.	125 V
Operating voltage DC max.	125 V
Current operating per contact max.	4 A
Diagnostics	
Status indication LED	no
Installation Connection	
Stripping length (jacket)	20 mm
Mounting set	M16 x 1.5
Width across flats	SW19
Device protection Electrical	
	2.4.CD
Protection NEMA	3, 4, 6P
Additional condition protection degree Pollution Degree	inserted, screwed 3
Rated surge voltage Material group (IEC 60664-1)	1,5 kV
	1
Mechanical data Material data	nickel plated
Coating looking	· · · · · · · · · · · · · · · · · · ·
Coating locking	nickel plated
Coating of fitting	nickel plated
Locking material	Brass
Material screw connection	Brass
Mechanical data Mounting data	
Mounting method	Schraubgewinde Schraubgewinde
Looking techniques	Schraubgewinde
Environmental characteristics Climatic	



stay connected

Operating temperature many depending on cable quality Important installation notes	Operating temperature min.	-25 °C
Important Installation notes		05.00
Important installation notes Protect the connectors by suitable measures from machanical loads, e.g. by the usage of cable ties. Note on bending radius Attention. Observe the permissible bending radii when laying cables, as the IP protection class can be endangered by excessive bending forces. Approvals Very Control of Contro	<u> </u>	
Note on strain relief Protect the connectors by suitable measures from mechanical loads, e.g. by the usage of cable files. Note on bending radius Aftention: Observe the permissible bending radii when laying cables, as the IP protection class can be ordangerous by excessive bending forces. Approvals UL 50E yes yes Section bending forces. Cable identification Cable Cable identification Signature of Cable (Cable Section Secti	Additional condition temperature range	depending on cable quality
Note on bendring radius and Attentions: Observe the permissible bending radii when laying cables, as the IP protection class can be endangered by excessive bending forces. ### Approvats Ut. 50E	Important installation notes	
Approvals	Note on strain relief	Protect the connectors by suitable measures from mechanical loads, e.g. by the usage of cable ties.
U. SOE	Note on bending radius	
Cabb identification Cabbie 883 Cabb identification 883 Jacket Color violet Type of Certificate cURus Annount stranding 1 Shanding 2 wires twisted Annount stranding (type 2) 1 Shanding (type 2) 2 Stranded joints twisted Cabbe shielding (coverage) 65 % Banding Foll Drain wire (cross-section) 22 AWG wire arrangement (white, blue), (block, red) Cable weight 63,12 g/m Material spacet PUR Shore hardness jackel 90 ± 5 Shore A Freedom from ingredients (jacket) 6.9 mm Outer-diameter (jacket) 6.9 mm Tolerance outer diameter (jacket) 5.9 mm Outer diameter (jacket) 6.9 mm <td>Approvals</td> <td></td>	Approvals	
Cable identification 803 Jacket Color violet Type of Certificate CUBus Amount stranding 1 Stranding 2 wires twisted Amount stranding (type 2) 1 Stranding (type 2) 2 Stranded joints twisted Cable shielding (type) opper bad, tinned Cable shielding (coverage) 65 % Banding Foll Drain write (cross-section) 22 AWG wise arrangement (white, blue), (black, red) Cable weight 63.12 g/m Material jacket PUR Shore hardness jacket 90 £ 5 Shore A Froedom from imgredients (gacket) 90 £ 5 Shore A Froedom from imgredients (gacket) 69 mm Tolerance outler clameter (specket) 6,9 mm Tolerance outler diameter (specket) 6,9 mm Tolerance outler diameter insulation 2,1 mm Outler diameter insulation 2,1 mm Outler diameter insulation 2,4 mm Amount writers 2 Outler diameter insulation (wire) 19 </td <td>UL 50E</td> <td>yes</td>	UL 50E	yes
Jacket Color violet Type of Certificate cURus Amount stranding 1 Stranding 2 wires twisted Amount stranding (type 2) 1 Stranding (type 2) 2 Stranded joints twisted Cable shielding (coverage) 65 % Banding Foil Drain wire (cross-section) 22 AWG wire arrangement (white, blue), (black, red) Cable weigh 65.12 g/m Material jacket PUR Shore hardness jacket 90 ± 5 Shore A Freedom from ingredients (jacket) lead-free, cadmium-free, CFC-free, halogen-free, silicone-free Outer-diameter (jacket) 6,9 mm Tolerance outer diameter (sheath) ± 5 % Malerial wire insulation 2 Outer diameter insulation ± 5 % Outer diameter tolerance core insulation ± 5 % Norder diameter sive insulation ± 5 % Ingredient freeness wire insulation ± 5 % Diameter of single wires 24 AWG Conductor crosssection (wire) 24 AWG Diameter of si	Installation Cable	
Jacket Color violet Type of Certificate cURus Amount stranding 1 Stranding 2 wires twisted Amount stranding (type 2) 1 Stranding (type 2) 2 Stranded joints twisted Cable shielding (coverage) 65 % Cable shielding (coverage) 65 % Banding Foil Drain wire (cross-section) 22 AWG wire arrangement (white, blue), (black, red) Cable weight 63.12 g/m Material jacket PUR Shore hardness jacket 90 ± 5 Shore A Freedom from ingredients (jacket) lead-free, cadmium-free, CFC-free, halogen-free, silicone-free Outer-diameter (jacket) 6,9 mm Tolerance outer diameter (sheath) ± 5 % Material wire insulation 2 Outer diameter tolerance core insulation ± 5 % Outer diameter tolerance core insulation ± 5 % Ingredient froeness wire insulation e 4 ± 5 Shore D Ingredient froeness wire insulation e 4 ± 4 WG Onductor crossesection (wire) 24 AWG	Cable identification	803
Type of Certificate CURus Amount stranding 1 Stranding 2 wires twisted Amount stranding (type 2) 1 Stranding (type 2) 2 Stranded joints twisted Cable shielding (type) copper braid, linned Cable shielding (coverage) 65 % Banding Foil Drain wire (cross-section) 22 AWG wire arrangement (white, blue), (black, red) Cable weight 63.12 g/m Material jacket PUR Shore hardness jacket PUR Shore a familitum (space) (space) lead-free, carmium-free, CFC-free, halogen-free, silicone-free Amount silical (space) 6.9 m Outer-diameter (space) 6.9 m Outer diameter (space) 2.1 mm Outer diameter (space) 4.5 % Shore D Ingredient freeness wire insulation 6.4 ± 5 Shore D <td></td> <td></td>		
Amount stranding 1 2 wires twisted Amount stranding (type 2) 1 1 Stranding (type 2) 2 Stranded joints twisted Cable shielding (type) 0 copper brand, finned Cable shielding (type) 1 65 % Banding Foll Drain wire (cross-section) 2 2 AWG wire arrangement (white, blue), (black, red) Cable weigth 63.12 g/m Material jacket PUR Shore hardness sicket 90 ± 5 Shore A Freedom from ingredients (jacket) lead-free, cadmium-free, CFC-free, halogen-free, silicone-free Cuter diameter (isaket) ± 5 % Material wire insulation Cuter diameter insulation Cuter diameter insulation Amount wire or insulation Amount strands (wire) 19 Diameter of single wires 24 AWG Conductor cross-section) 22 AWG Material wire insulation PE Amount wire or insulation PE Amount wire insulation PE Amount wire or insulation PE Amount wire or insulation PE Amount wire or insulation PE Amount wire insulation PE Amount wire or insulation PE Amount wire insulation PE Amount wire insulation PE Amount wire insulation PE PR PR PR PR PR PR PR		
Stranding 2 wires twisted Amount stranding (type 2) 1 Stranding (type) 2 Stranded (pins) twisted Cable shielding (coverage) 65 % Banding Foil Drain wire (cross-section) 22 AWG wire arrangement (white, blue), (black, red) Cable weight 63.12 g/m Material jacket PUR Shore hardness jacket 90.5 Shore A Freedom from ingredients (jacket) lead-free, cadmium-free, CFC-free, halogen-free, silicone-free Outer-diameter (jacket) 6,9 mm Tolerance outer diameter (sheath) 5 % Material wire insulation PE Amount wires 2 Outer diameter insulation 2.1 mm Outer diameter insulation 4.5 % Shore D Ingredient freeness wire insulation 64.5 Shore D Ingredient freeness wire insulation lead-free, CFC-free, halogen-free Amount strands (wire) 19 Diameter of single wires 24 AWG Conductor cross-section (wire) 22 AWG Conductor cross-section (wire) 22 AWG		
Amount stranding (type 2) 1 Stranding (type) 2 Stranded joints twisted Cable shielding (type) copper braid, finned Cable shielding (coverage) 65 % Banding Foil Drain wire (cross-section) 22 AWG wire arrangement (white, blue), (black, red) Cable weight 63.12 g/m Material jacket PUR Shore hardness jacket 90 ± 5 Shore A Freedom from ingredients (jacket) lead-free, cadmium-free, CFC-free, halogen-free, silicone-free Outer-diameter (jacket) 6,9 mm Tolerance outer diameter (sheath) ± 5 % Material wire insulation PE Amount wires 2 Outer diameter tolerance core insulation ± 5 % Shore bardness wire insulation 64 ± 5 Shore D Ingredient freeness wire insulation 64 ± 5 Shore D Ingredient freeness wire insulation 19 Dameter of single wires 24 AWG Conductor crosssection (wire) 24 AWG Conductor crosssection (wire) Data Material undiston (Data) <td< td=""><td></td><td>2 wires twisted</td></td<>		2 wires twisted
Stranding (type 2) 2 Stranded joints twisted Cable shielding (type) copper braid, funed Cable shielding (coverage) 65 % Banding Foil Drain wire (cross-section) 22 AWG Wire arrangement (white, blue), (black, red) Cable weigh 53.12 g/m Material jacket PUR Shore hardness jacket PUR Shore hardness jacket 90 ± 5 Shore A Freedom from ingredients (jacket) 69 mm Outer-diameter (jacket) 59 mm Tolerance outer diameter (seath) ± 5 % Material wire insulation PE Amount wires 2 Outer diameter insulation 2 ± 5 % Shore hardness wire insulation 64 ± 5 Shore D Ingredient freeness wire insulation 19 G Parameter of single wires 24 AWG Conductor cross-section (wire) 24 AWG Oralin wire (cross-section) 22 AWG Material wire insulation (Data) PE Outer diameter wire insulation (Data) PE Outer diameter wire insulation (
Cable shielding (type) copper braid, tinned Cable shielding (coverage) 65 % Banding Foil Drain wire (cross-section) 22 AWG wire arrangement (white, blue), (black, red) Cable weigth 63.12 g/m Material jacket PUR Shore hardness jacket 90 ± 5 Shore A Freedom from ingredients (jacket) lead-free, cadmium-free, CFC-free, halogen-free, silicone-free Outer-diameter (jacket) 6,9 mm Tolerance outer diameter (sheath) ± 5 % Matorial wire insulation PE Amount wires 2 Outer diameter Insulation 2,1 mm Outer diameter so learnee ore insulation 4 ± 5 Shore D Ingredient freeness wire insulation 64 ± 5 Shore D Ingredient freeness wire insulation 19 Diameter of single wires 24 AWG Conductor cross-section (wire) 24 AWG Drain wire (cross-section) 22 AWG Material conductor wire copper stranded wire, tinned Electrical function wire Data Outer diameter wire insulation (D		
Cable shielding (coverage) 65 % Banding Foil Drain wire (cross-section) 22 AWG wire arrangement (white, blue), (black, red) Cable weigth 63,12 g/m Material jacket PUR Shore hardness jacket 90 ± 5 Shore A Freedom from ingredients (jacket) lead-free, cadmium-free, CFC-free, halogen-free, silicone-free Outer-diameter (jacket) 6,9 mm Tolerance outer diameter (sheath) ± 5 % Material wire insulation PE Amount wires 2 Outer diameter insulation 2,1 mm Outer diameter insulation ± 5 % Shore hardness wire insulation ± 5 Shore D Ingredient freeness wire insulation e4 ± 5 Shore D Ingredient freeness wire insulation lead-free, CFC-free, halogen-free Amount strands (wire) 19 Dameter of single wires 24 AWG Conductor crosssection (wire) 24 AWG Drain wire (cross-section) 22 AWG Material conductor wire (wire insulation (data) 1.5 mm Tolerance outer diameter wire i		· · · · · · · · · · · · · · · · · · ·
Banding Foil Drain wire (cross-section) 22 AWG wire arrangement (white, blue), (black, red) Cable weight 63.12 g/m Material jacket PUR Shore hardness jacket PUR Shore hardness jacket PUR Shore hardness jacket 6,9 mm Cuter-diameter (jacket) 6,9 mm Tolerance outer diameter (sheath) ± 5 % Material wire insulation PE Amount wires 2 Outer diameter loserance core insulation 2,1 mm Outer diameter loserance core insulation 64 ± 5 Shore D Ingredient freeness wire insulation 64 ± 5 Shore D Ingredient freeness wire insulation 19 Diameter of single wires 24 AWG Conductor crosssection (wire) 24 AWG Drain wire (cross-section) 22 AWG Material conductor wire Data Material conductor wire Data Material conductor wire wire insulation (Data) PE Outer diameter wire insulation (Data) 1,5 mm Tolerance outer diameter		
Drain wire (cross-section) 22 AWG wire arrangement (white, blue), (black, red) Cable weigth 63.12 //m Material jacket PUR Shore hardness jacket 90 ± 5 Shore A Freedom from ingredients (jacket) lead-free, cadmium-free, CFC-free, halogen-free, silicone-free Outer-diameter (jacket) 6,9 mm Tolerance outer diameter (sheath) ± 5 % Material wire insulation PE Amount wires 2 Outer diameter insulation 2,1 mm Outer diameter tolerance core insulation ± 5 % Shore hardness wire insulation 64 ± 5 Shore D Ingredient freeness wire insulation lead-free, CFC-free, halogen-free Amount strands (wire) 19 Diameter of single wires 24 AWG Conductor crosssection (wire) 24 AWG Drain wire (cross-section) 22 AWG Material conductor wire copper stranded wire, tinned Electrical function wire Data Material wire insulation (Data) 1,5 mm Tolerance outer diameter wire insulation (Data) 1,5 mm <tr< td=""><td></td><td></td></tr<>		
wire arrangement (white, blue), (black, red) Cable weight 63,12 g/m Material jacket PUR Shore hardness jacket 90 ± 5 Shore A Freedom from ingredients (jacket) lead-free, cadmium-free, CFC-free, halogen-free, silicone-free Outer-diameter (jacket) 6,9 mm Tolerance outer diameter (sheath) ± 5 % Material wire insulation PE Amount wires 2 Outer diameter insulation 2,1 mm Outer diameter lolerance core insulation ± 5 % Shore hardness wire insulation 64 ± 5 Shore D Ingredient freeness wire insulation 64 ± 5 Shore D Ingredient freeness wire insulation 19 Diameter of single wires 24 AWG Conductor crosssection (wire) 24 AWG Drain wire (cross-section) 22 AWG Material conductor wire copper stranded wire, tinned Electrical function wire Data Material wire insulation (Data) 1.5 mm Tolerance outer diameter wire insulation (data) ± 53 % Ingredient freeness wire insulation (Data) 1.5 mm </td <td></td> <td></td>		
Cable weight 63,12 g/m Material jacket PUR Shore hardness jacket 90 ± 5 Shore A Freedom from ingredients (jacket) lead-free, cadmium-free, CFC-free, halogen-free, silicone-free Outer-diameter (jacket) 6,9 mm Tolerance outer diameter (sheath) ± 5 % Material wire insulation PE Amount wires 2 Outer diameter insulation 2,1 mm Outer diameter insulation 64 ± 5 Shore D Ingredient freeness wire insulation 64 ± 5 Shore D Ingredient freeness wire insulation lead-free, CFC-free, halogen-free Amount strands (wire) 19 Diameter of single wires 24 AWG Conductor crosssection (wire) 24 AWG Outer diameter wire (cross-section) 22 AWG Material wire insulation (baric pata Material wire insulation (Data) PE Outer diameter wire insulation (Data) PE Outer diameter wire insulation (Data) PE Outer diameter wire insulation (Data) 1,5 mm Tolerance outer diameter wire insulation (Data) 16 mm		
Material jacket PUR Shore hardness jacket 90 ± 5 Shore A Freedom from ingredients (jacket) lead-free, cadmium-free, CFC-free, halogen-free, silicone-free Outer-diameter (jacket) 6,9 mm Tolerance outer diameter (sheath) ± 5 % Material wire insulation PE Amount wires 2 Outer diameter insulation 2,1 mm Outer diameter tolerance core insulation 64 ± 5 Shore D Ingredient freeness wire insulation 64 ± 5 Shore D Ingredient freeness wire insulation lead-free, CFC-free, halogen-free Amount strands (wire) 19 Diameter of single wires 24 AWG Onductor cross-section (wire) 24 AWG Drain wire (cross-section) 22 AWG Material conductor wire copper stranded wire, tinned Electrical function wire Data Material wire insulation (Data) 1,5 mm Tolerance outer diameter wire insulation (data) ±5 % Ingredient freeness wire insulation (Data) 1,5 mm Tolerance outer diameter wire insulation (Data) 1,5 mm Tolerance outer diameter	-	
Shore hardness jacket 90 ± 5 Shore A Freedom from ingredients (jacket) lead-free, cadmium-free, CFC-free, halogen-free, silicone-free Outer-diameter (jacket) 6,9 mm Tolerance outer diameter (sheath) ± 5 % Material wire insulation PE Amount wires 2 Outer diameter insulation 2,1 mm Outer diameter insulation 64 ± 5 Shore D Shore hardness wire insulation 64 ± 5 Shore D Ingredient freeness wire insulation 64 ± 5 Shore D Ingredient freeness wire insulation 19 Diameter of single wires 24 AWG Onductor crosssection (wire) 24 AWG Drain wire (cross-section) 22 AWG Material conductor wire copper stranded wire, tinned Electrical function wire Data Material wire insulation (Data) PE Outer diameter wire insulation (Data) 1,5 mm Tolerance outer diameter wire insulation (Data) 1,5 mm Tolerance outer diameter wire insulation (Data) lead-free, CFC-free, halogen-free Amount strands wire (Data) 19 Diameter of single w		-
Freedom from ingredients (jacket) lead-free, cadmium-free, CFC-free, halogen-free, silicone-free Outer-diameter (jacket) 6,9 mm Tolerance outer diameter (sheath) ± 5 % Material wire insulation PE Amount wires 2 Outer diameter insulation 2,1 mm Outer diameter tolerance core insulation ± 5 % Shore hardness wire insulation 64 ± 5 Shore D Ingredient freeness wire insulation lead-free, CFC-free, halogen-free Amount strands (wire) 19 Diameter of single wires 24 AWG Conductor cross-section (wire) 24 AWG Drain wire (cross-section) 22 AWG Material conductor wire copper stranded wire, tinned Electrical function wire Data Material wire insulation (Data) PE Outer diameter wire insulation (Data) 1,5 mm Tolerance outer diameter wire insulation (Data) ±5 % Ingredient freeness wire insulation (Data) 1ead-free, CFC-free, halogen-free Amount wires (Data) 2 Amount strands wire (Data) 22 AWG Conductor crosssection wi		
Outer-diameter (jacket) 6,9 mm Tolerance outer diameter (sheath) ± 5 % Material wire insulation PE Amount strands (wire) 19 Diameter of single wires Cooper stranded wire, tinned Electrical function wire insulation (Data) 1,5 mm Tolerance outer diameter wire insulation 22 AWG Amount strands wire insulation 64 ± 5 Shore D Ingredient freeness wire insulation lead-free, CFC-free, halogen-free Amount strands (wire) 19 Diameter of single wires 24 AWG Conductor crosssection (wire) 24 AWG Datain wire (cross-section) 22 AWG Material conductor wire copper stranded wire, tinned Electrical function wire Data Material wire insulation (Data) PE Outer diameter wire insulation (data) ± 53 % Ingredient freeness wire insulation (Data) 1,5 mm Tolerance outer diameter wire insulation (Data) 19 Diameter of single wires (Data) 22 AWG Conductor crosssection wire (Data) 22 AWG Traversing distance (C-track) 5 m Nominal voltage AC max. 300 V	•	
Tolerance outer diameter (sheath)		-
Material wire insulation PE Amount wires 2 Outer diameter insulation 2,1 mm Outer diameter tolerance core insulation ± 5 % Shore hardness wire insulation 64 ± 5 Shore D Ingredient freeness wire insulation lead-free, CFC-free, halogen-free Amount strands (wire) 19 Diameter of single wires 24 AWG Conductor crosssection (wire) 24 AWG Drain wire (cross-section) 22 AWG Material conductor wire copper stranded wire, tinned Electrical function wire Data Material wire insulation (Data) PE Outer diameter wire insulation (Data) 1,5 mm Tolerance outer diameter wire insulation (Data) 1,5 mm Tolerance outer diameter wire insulation (Data) lead-free, CFC-free, halogen-free Amount wires (Data) 2 Amount strands wire (Data) 19 Diameter of single wires (Data) 22 AWG Conductor crosssection wire (Data) 22 AWG Material conductor wire (Data) copper stranded wire, tinned Electrical function wire (data) P		· · · · · · · · · · · · · · · · · · ·
Amount wires 2 Outer diameter insulation 2,1 mm Outer diameter tolerance core insulation ±5 % Shore hardness wire insulation 64 ± 5 Shore D Ingredient freeness wire insulation lead-free, CFC-free, halogen-free Amount strands (wire) 19 Diameter of single wires 24 AWG Conductor crosssection (wire) 24 AWG Drain wire (cross-section) 22 AWG Material conductor wire copper stranded wire, tinned Electrical function wire Data Material wire insulation (Data) PE Outer diameter wire insulation (Data) 1,5 mm Tolerance outer diameter wire insulation (data) ± 53 % Ingredient freeness wire insulation (Data) lead-free, CFC-free, halogen-free Amount wires (Data) 2 Amount strands wire (Data) 19 Diameter of single wires (Data) 22 AWG Conductor crosssection (Data) 19 Diameter of single wires (Data) 22 AWG Conductor wire (Data) 22 AWG Conductor wire (Data) 29 AWG Conductor wire (Data) 29 AWG Conductor crosssection wire (Data) 29 AWG Conductor crosssection wire (Data) 29 AWG Conductor crosssection wire (Data) 29 AWG Conductor crossection wire (Data) 29 AWG Traversing distance (C-track) 5 m Nominal voltage AC max. 300 V	. , ,	
Outer diameter insulation 2,1 mm Outer diameter tolerance core insulation ± 5 % Shore hardness wire insulation 64 ± 5 Shore D Ingredient freeness wire insulation lead-free, CFC-free, halogen-free Amount strands (wire) 19 Diameter of single wires 24 AWG Conductor crosssection (wire) 22 AWG Material conductor wire copper stranded wire, tinned Electrical function wire Data Material wire insulation (Data) PE Outer diameter wire insulation (Data) 1,5 mm Tolerance outer diameter wire insulation (Data) lead-free, CFC-free, halogen-free Amount wires (Data) 2 Amount wires (Data) 2 Amount strands wire (Data) 19 Diameter of single wires (Data) 22 AWG Material conductor wire insulation (Data) 19 Diameter of single wires (Data) 22 AWG Material conductor wire (Data) 22 AWG Electrical function wire (Data) 19 Diameter of single wires (Data) 22 AWG Material conductor wire (Data) copper stranded wire, tinned Electrical function wire (Data) 22 AWG Material conductor wire (Data) copper stranded wire, tinned Electrical function wire (Data) Power Traversing distance (C-track) 5 m Nominal voltage AC max. 300 V		
Outer diameter tolerance core insulation ±5 % Shore hardness wire insulation 64 ± 5 Shore D Ingredient freeness wire insulation lead-free, CFC-free, halogen-free Amount strands (wire) 19 Diameter of single wires 24 AWG Conductor crosssection (wire) 22 AWG Material conductor wire copper stranded wire, tinned Electrical function wire Data Material wire insulation (Data) PE Outer diameter wire insulation (Data) 1,5 mm Tolerance outer diameter wire insulation (Data) lead-free, CFC-free, halogen-free Amount strands wire (Data) 19 Diameter of single wires (Data) 19 Diameter of single wires (Data) 22 AWG Conductor crosssection wire (Data) 19 Diameter of single wires (Data) 22 AWG Material conductor wire (Data) 22 AWG Conductor crosssection wire (Data) 22 AWG Conductor crosssection wire (Data) 22 AWG Material conductor wire (Data) 29 AWG Conductor crosssection wire (Data) 20 AWG Material conductor wire (Data) 300 V		
Shore hardness wire insulation 64 ± 5 Shore D Ingredient freeness wire insulation lead-free, CFC-free, halogen-free Amount strands (wire) 19 Diameter of single wires 24 AWG Conductor crosssection (wire) 24 AWG Material conductor wire copper stranded wire, tinned Electrical function wire Data Material wire insulation (Data) PE Outer diameter wire insulation (Data) 1,5 mm Tolerance outer diameter wire insulation (Data) lead-free, CFC-free, halogen-free Amount wires (Data) 2 Amount strands wire (Data) 19 Diameter of single wires (Data) 22 AWG Material conductor wire wire insulation (Data) lead-free, CFC-free, halogen-free Amount wires (Data) 19 Diameter of single wires (Data) 22 AWG Conductor crosssection wire (Data) 22 AWG Material conductor wire (Data) 22 AWG Electrical function wire (Data) 22 AWG Material conductor wire (Data) copper stranded wire, tinned Electrical function wire (Data) Power Traversing distance (C-track) 5 m Nominal voltage AC max. 300 V		
Ingredient freeness wire insulation lead-free, CFC-free, halogen-free Amount strands (wire) 19 Diameter of single wires 24 AWG Conductor crosssection (wire) 24 AWG Drain wire (cross-section) 22 AWG Material conductor wire copper stranded wire, tinned Electrical function wire Data Material wire insulation (Data) PE Outer diameter wire insulation (Data) 1,5 mm Tolerance outer diameter wire insulation (data) ± 53 % Ingredient freeness wire insulation (Data) lead-free, CFC-free, halogen-free Amount wires (Data) 2 Amount strands wire (Data) 19 Diameter of single wires (Data) 22 AWG Conductor crosssection wire (Data) 22 AWG Material conductor wire (Data) copper stranded wire, tinned Electrical function wire (data) Power Traversing distance (C-track) 5 m Nominal voltage AC max. 300 V		
Amount strands (wire) 19 Diameter of single wires 24 AWG Conductor crosssection (wire) 24 AWG Drain wire (cross-section) 22 AWG Material conductor wire copper stranded wire, tinned Electrical function wire Data Material wire insulation (Data) PE Outer diameter wire insulation (Data) 1,5 mm Tolerance outer diameter wire insulation (data) ± 53 % Ingredient freeness wire insulation (Data) lead-free, CFC-free, halogen-free Amount wires (Data) 2 Amount strands wire (Data) 19 Diameter of single wires (Data) 22 AWG Conductor crosssection wire (Data) 22 AWG Material conductor wire (Data) copper stranded wire, tinned Electrical function wire (data) Power Traversing distance (C-track) 5 m Nominal voltage AC max. 300 V		
Diameter of single wires 24 AWG Conductor crosssection (wire) 24 AWG Drain wire (cross-section) 22 AWG Material conductor wire copper stranded wire, tinned Electrical function wire Data Material wire insulation (Data) PE Outer diameter wire insulation (Data) 1,5 mm Tolerance outer diameter wire insulation (data) ± 53 % Ingredient freeness wire insulation (Data) lead-free, CFC-free, halogen-free Amount wires (Data) 2 Amount strands wire (Data) 19 Diameter of single wires (Data) 22 AWG Conductor crosssection wire (Data) 22 AWG Material conductor wire (Data) copper stranded wire, tinned Electrical function wire (data) Power Traversing distance (C-track) 5 m Nominal voltage AC max. 300 V		
Conductor crosssection (wire) 24 AWG Drain wire (cross-section) 22 AWG Material conductor wire copper stranded wire, tinned Electrical function wire Data Material wire insulation (Data) PE Outer diameter wire insulation (Data) 1,5 mm Tolerance outer diameter wire insulation (Data) ± 53 % Ingredient freeness wire insulation (Data) lead-free, CFC-free, halogen-free Amount wires (Data) 2 Amount strands wire (Data) 19 Diameter of single wires (Data) 22 AWG Conductor crosssection wire (Data) 22 AWG Material conductor wire (Data) copper stranded wire, tinned Electrical function wire (data) Power Traversing distance (C-track) 5 m Nominal voltage AC max. 300 V	, ,	
Drain wire (cross-section) Material conductor wire Electrical function wire Data Material wire insulation (Data) PE Outer diameter wire insulation (Data) Ingredient freeness wire insulation (Data) Diameter of single wires (Data) Diameter of single wires (Data) Conductor crosssection wire (Data) Material conductor wire (Data) Electrical function wire (Data) PE Outer diameter wire insulation (Data) Ingredient freeness wire insulation (Data) Ing	<u> </u>	
Material conductor wire copper stranded wire, tinned Electrical function wire Data Material wire insulation (Data) PE Outer diameter wire insulation (Data) 1,5 mm Tolerance outer diameter wire insulation (Data) ± 53 % Ingredient freeness wire insulation (Data) lead-free, CFC-free, halogen-free Amount wires (Data) 2 Amount strands wire (Data) 19 Diameter of single wires (Data) 22 AWG Conductor crosssection wire (Data) 22 AWG Material conductor wire (Data) copper stranded wire, tinned Electrical function wire (data) Power Traversing distance (C-track) 5 m Nominal voltage AC max. 300 V	. ,	
Electrical function wire Data Material wire insulation (Data) PE Outer diameter wire insulation (Data) 1,5 mm Tolerance outer diameter wire insulation (data) ± 53 % Ingredient freeness wire insulation (Data) lead-free, CFC-free, halogen-free Amount wires (Data) 2 Amount strands wire (Data) 19 Diameter of single wires (Data) 22 AWG Conductor crosssection wire (Data) 22 AWG Material conductor wire (Data) copper stranded wire, tinned Electrical function wire (data) Power Traversing distance (C-track) 5 m Nominal voltage AC max. 300 V	· · · · · · · · · · · · · · · · · · ·	
Material wire insulation (Data) Outer diameter wire insulation (Data) Tolerance outer diameter wire insulation (data) ± 53 % Ingredient freeness wire insulation (Data) Ingredient freeness wire insulation (Data) Iead-free, CFC-free, halogen-free Amount wires (Data) 2 Amount strands wire (Data) Diameter of single wires (Data) Conductor crosssection wire (Data) Material conductor wire (Data) Electrical function wire (data) Power Traversing distance (C-track) 5 m Nominal voltage AC max. 300 V		··
Outer diameter wire insulation (Data) 1,5 mm Tolerance outer diameter wire insulation (data) ± 53 % Ingredient freeness wire insulation (Data) lead-free, CFC-free, halogen-free Amount wires (Data) 2 Amount strands wire (Data) 19 Diameter of single wires (Data) 22 AWG Conductor crosssection wire (Data) 22 AWG Material conductor wire (Data) copper stranded wire, tinned Electrical function wire (data) Power Traversing distance (C-track) 5 m Nominal voltage AC max. 300 V		
Tolerance outer diameter wire insulation (data) ± 53 % Ingredient freeness wire insulation (Data) lead-free, CFC-free, halogen-free Amount wires (Data) 2 Amount strands wire (Data) 19 Diameter of single wires (Data) 22 AWG Conductor crosssection wire (Data) 22 AWG Material conductor wire (Data) copper stranded wire, tinned Electrical function wire (data) Power Traversing distance (C-track) 5 m Nominal voltage AC max. 300 V	. ,	
Ingredient freeness wire insulation (Data) Amount wires (Data) 2 Amount strands wire (Data) Diameter of single wires (Data) Conductor crosssection wire (Data) Material conductor wire (Data) Electrical function wire (data) Power Traversing distance (C-track) Nominal voltage AC max. Possible CFC-free, halogen-free 22 AWG 22 AWG 22 AWG Conductor crosssection wire (Data) Copper stranded wire, tinned Electrical function wire (data) Power Traversing distance (C-track) 5 m Nominal voltage AC max. 300 V		
Amount wires (Data) 2 Amount strands wire (Data) 19 Diameter of single wires (Data) 22 AWG Conductor crosssection wire (Data) 22 AWG Material conductor wire (Data) copper stranded wire, tinned Electrical function wire (data) Power Traversing distance (C-track) 5 m Nominal voltage AC max. 300 V		
Amount strands wire (Data) Diameter of single wires (Data) Conductor crosssection wire (Data) Material conductor wire (Data) Electrical function wire (data) Traversing distance (C-track) Nominal voltage AC max. 19 22 AWG copper stranded wire, tinned Power 5 m Nominal voltage AC max. 300 V		
Diameter of single wires (Data) Conductor crosssection wire (Data) Atterial conductor wire (Data) Electrical function wire (data) Traversing distance (C-track) Nominal voltage AC max. 22 AWG copper stranded wire, tinned Power 5 m Nominal voltage AC max. 300 V	<u> </u>	
Conductor crosssection wire (Data) Material conductor wire (Data) Electrical function wire (data) Traversing distance (C-track) Nominal voltage AC max. 22 AWG copper stranded wire, tinned Power 5 m Nominal voltage AC max. 300 V	· '	
Material conductor wire (Data) copper stranded wire, tinned Electrical function wire (data) Power Traversing distance (C-track) 5 m Nominal voltage AC max. 300 V		
Electrical function wire (data) Power Traversing distance (C-track) Nominal voltage AC max. 300 V	Conductor crosssection wire (Data)	22 AWG
Traversing distance (C-track) 5 m Nominal voltage AC max. 300 V	Material conductor wire (Data)	copper stranded wire, tinned
Nominal voltage AC max. 300 V	Electrical function wire (data)	Power
	Traversing distance (C-track)	5 m
A state of the sta	Nominal voltage AC max.	300 V
Current load capacity (standard) to DIN VDE 0298-4	Current load capacity (standard)	to DIN VDE 0298-4



Current load capacity min. wire	4,5 A
Current load capacity min. Wire (Data)	6 A
Electrical function wire	Data
Electrical function wire (data)	Power
Characteristic impedance	120 Ω ± 10 % @ 1 MHz
Electrical resistance line constant wire	78 Ω/km
Electrical resistance coating wire (Data)	54 Ω/km
AC withstand voltage (wire - wire)	2 kV @ 60 s
Electric capacitance	40000 pF/km
AC withstand voltage (wire - shield)	2 kV @ 60 s
Min. operating temperature (static)	-40 °C
Max. operating temperature (fixed)	80 °C
Operating temperature min. (dynamic)	-30 °C
Operating temperature max. (dynamic)	70 °C
Flame resistance	UL 1581 § 1100 FT2 IEC 60332-2-2 UL 1581 § 1090
chemical resistance	Good, application-related testing
Gasoline resistance	Good, application-related testing
Oil resistance	DIN EN 60811-404 Good, application-related testing
Bending radius (installation)	x Outer diameter
Bending radius (fixed)	6 x Outer diameter
Bending radius (dynamic)	10 x Outer diameter
Travel speed (C-track)	1 Mio.
No. of torsion cycles	2 Mio.
Torsion stress	± 30 °/m
Torsion speed	35 cycles/min