

M12 female 90° A-cod. with cable shielded

PUR 5x0.34 shielded bk UL/CSA+drag ch. 12m

Female 90° M12, 5-pole shielded with cable sleeves

Plastic housings with good resistance against chemicals and oils.

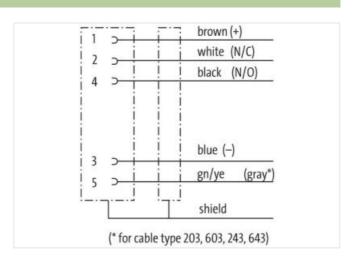
The resistance to aggressive media should be individually tested for your application. Further details on request.

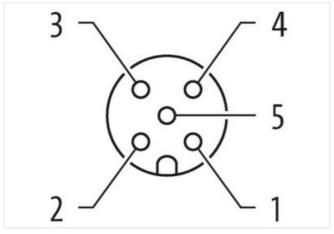
Further cable lengths on request.

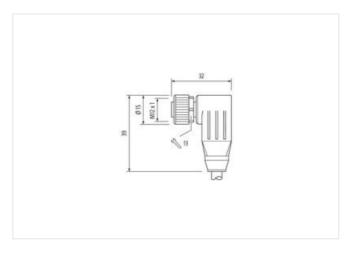
Link to Product

Illustration









Product may differ from Image













Cable length

12 m

Side 1

Tightening torque

0,6 Nm

The information in this Product-PDF has been compiled with the utmost care.

Liability for the correctness completeness and topicality of the information is restricted to gross negligence. Version: 2024-05-09



stay connected

Mounting method	inserted, screwed
Coating contact	gold plated
Family construction form	M12
Thread	M12 x 1
Coding	A
Material contact	Copper alloy
Material	PUR
No. of poles	5
Width across flats	SW13
Degree of protection (EN IEC 60529)	IP65, IP66K, IP67
Side 2	
Stripping length (jacket)	20 mm
Coating contact	gold plated
Commercial data	
ECLASS-6.0	27279218
ECLASS-7.0	27279218
ECLASS-8.0	27279218
ECLASS-9.0	27060311
ECLASS-10.1	27060311
ECLASS-11.1	27060311
ECLASS-12.0	27060311
ETIM-5.0	EC001855
customs tariff number	85444290
GTIN	4048879649322
Packaging unit	1
Electrical data Supply	
Operating voltage AC max.	60 V
Operating voltage DC max.	60 V
Operating voltage AC (UL-listed)	30 V
Operating voltage DC (UL-listed)	30 V
Current operating per contact max.	4 A
Diagnostics	
Status indication LED	no
Installation Connection	
Stripping length (jacket)	20 mm
Mounting set	M12 x 1
Device protection Electrical	
Additional condition protection degree	inserted, screwed
Pollution Degree	3
Rated surge voltage	1,5 kV
Material group (IEC 60664-1)	l I
Mechanical data	
Contour for corrugated hose	without
Mechanical data Material data	
Coating locking	Nickeled
Coating of fitting	nickel plated
Material gasket	FKM
Locking material	Zinc die-casting
Material screw connection	Zinc die-casting
Mechanical data Mounting data	



stay connected

Mounting method	inserted, screwed, Shaking protection	
Environmental characteristics Climatic		
Operating temperature min.	-25 °C	
Operating temperature max.	85 °C	
Additional condition temperature range	depending on cable quality	
Important installation notes		
Note on strain relief	Protect the connectors by suitable measures from mechanical loads, e.g. by the usage of cable ties.	
Note on bending radius	Attention: Observe the permissible bending radii when laying cables, as the IP protection class can be endangered by excessive bending forces.	
Conformity		
Product standard	DIN EN 61076-2-101 (M12)	
Installation Cable		
· · · · · · · · · · · · · · · · · · ·		
Cable identification	643	
Cable Type	3	
Jacket Color	black	
Type of Certificate	cURus	
Amount stranding	1	
Stranding	5 wires around Core filler twisted	
Cable shielding (type)	copper braid, tinned	
Cable shielding (coverage)	80 %	
Banding	Fleece, Foil	
Filler	yes	
vire arrangement	brown, black, blue, white, gray	
Fraversing distance (C-track)	5 m @ 25 °C horizontal	
Cable weigth	57,2 g/m	
Material jacket	PUR	
Shore hardness jacket	90 ± 5 Shore A	
reedom from ingredients (jacket)	lead-free, cadmium-free, CFC-free, halogen-free, silicone-free	
Outer-diameter (jacket)	5,6 mm	
Tolerance outer diameter (sheath)	± 5 %	
Material wire insulation	PP	
Amount wires	5	
Outer diameter insulation	1,25 mm	
Outer diameter tolerance core insulation	± 5 %	
Shore hardness wire insulation	70 ± 5 Shore D	
ngredient freeness wire insulation	lead-free, cadmium-free, CFC-free, halogen-free, silicone-free	
Amount strands (wire)	42	
Diameter of single wires	0,1 mm	
Conductor crosssection (wire)	0,34 mm ²	
Material conductor wire	Stranded copper wire, bare	
Conductor type (wire)	strand class 6	
Nominal voltage AC max.	300 V	
Current load capacity (standard)	to DIN VDE 0298-4	
Current load capacity min. wire	4,5 A	
Electrical resistance line constant wire	57 Ω/km @ 20 °C	
AC withstand voltage (wire - wire)	2 kV @ 60 s	
Power frequency withstand voltage (wire - acket)	2 kV @ 60 s	
AC withstand voltage (wire - shield)	2 kV @ 60 s	
Min. operating temperature (static)	-40 °C	
Max. operating temperature (fixed)	80 °C / 90 °C @ 10000 h Operation	
Operating temperature min. (dynamic)	-25 °C	
Operating temperature max. (dynamic)	80 °C / 90 °C @ 10000 h Operation	



UV resistance	DIN EN ISO 4892-2 A
Flame resistance	UL 1581 § 1100 FT2 IEC 60332-2-2 UL 1581 § 1090
chemical resistance	Good, application-related testing
Gasoline resistance	Good, application-related testing
Oil resistance	DIN EN 60811-404 Good, application-related testing
Bending radius (fixed)	5 x Outer diameter
Bending radius (dynamic)	10 x Outer diameter
Travel speed (C-track)	5 Mio. @ 25 °C
No. of torsion cycles	2 Mio.
Torsion stress	± 30 °/m
Torsion speed	35 cvcles/min