


M12 female 90° A-cod. with cable shielded

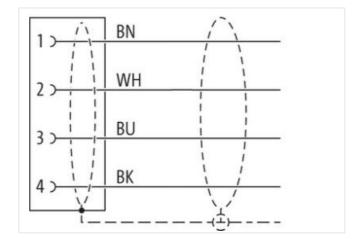
PVC 4x0.34 shielded bk UL/CSA 45m

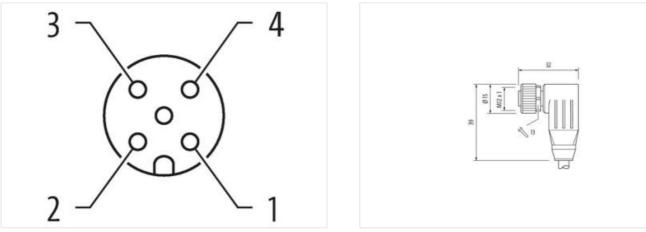
Female 90° M12, 4-pole shielded with cable sleeves Plastic housings with good resistance against chemicals and oils. The resistance to aggressive media should be individually tested for your application. Further details on request. Further cable lengths on request.

Link to Product

Illustration







Product may differ from Image



Cable length

Side 1

Tightening torque

The information in this Product-PDF has been compiled with the utmost care. Liability for the correctness completeness and topicality of the information is restricted to gross negligence. Version: 2024-05-15

45 m

0,6 Nm

Murrelektronik GmbH | Falkenstraße 3 | 71570 Oppenweiler | Fon +49 (71 91) 47-0 | Fax +49 (71 91) 47-491000 | shop@murrelektronik.com | shop.murrelektronik.com



Mounting method	inserted, screwed
Family construction form	M12
Thread	M12 x 1
Coding	A
Material	PUR
Width across flats	SW13
Degree of protection (EN IEC 60529)	IP65, IP66K, IP67
Commercial data	
ECLASS-6.0	27279218
ECLASS-7.0	27279218
ECLASS-8.0	27279218
ECLASS-9.0	27060311
ECLASS-10.1	27060311
ECLASS-11.1	27060311
ECLASS-12.0	27060311
ETIM-5.0	EC001855
customs tariff number	85444290
GTIN	4048879581523
Packaging unit	1
Electrical data Supply	
Operating voltage AC max.	60 V
Operating voltage DC max.	60 V
Operating voltage AC (UL-listed)	30 V
Operating voltage DC (UL-listed)	30 V
Current operating per contact max.	4 A
Installation Connection	
Mounting set	M12 x 1
Device protection Electrical	
Additional condition protection degree	inserted, screwed
Pollution Degree	3
Rated surge voltage	1,5 kV
Material group (IEC 60664-1)	I
Mechanical data Material data	
Coating locking	Nickeled
Coating of fitting	nickel plated
Locking material	Zinc die-casting
Material screw connection	Zinc die-casting
Mechanical data Mounting data	
Mounting method	inserted, screwed, Shaking protection
Environmental characteristics Climatic	
Operating temperature min.	-25 °C
Operating temperature max.	85 °C
Additional condition temperature range	depending on cable quality
Important installation notes	
Note on strain relief	Protect the connectors by suitable measures from mechanical loads, e.g. by the usage of cable ties.
Note on bending radius	Attention: Observe the permissible bending radii when laying cables, as the IP protection class can be endangered by excessive bending forces.
Conformity	
	DIN EN 61076 2 101 (M12)
Product standard	DIN EN 61076-2-101 (M12)
Installation Cable	

The information in this Product-PDF has been compiled with the utmost care. Liability for the correctness completeness and topicality of the information is restricted to gross negligence. Version: 2024-05-15

Murrelektronik GmbH | Falkenstraße 3 | 71570 Oppenweiler | Fon +49 (71 91) 47-0 | Fax +49 (71 91) 47-491000 | shop@murrelektronik.com | shop.murrelektronik.com



Cable identification

179

Type of Certilicate cURus Amount stranding 2 Stranding 2 Stranding (type 2) 1 Stranding (type 2) 2 Blanding Fleeco Filler Yes wire arrangement brown, white, red, blue, pink, gray, yellow, green Cable weigh 60,5 g/m Material jacket PVC Shore hardness file ad-free, cadmium-free, CFC-free Outer diameter (sacker) 6,1 mm Toerance outer diameter (sacker) 15 % Material wire insulation 1,1 mm Outer diameter insulation 1,1 mm Outer diameter insulation 5 % Shore hardness wire insulation 5 5 % tors D Diameter of single wires 24 AWG Conductor rossection (wire) 24 AWG Corrent toad capacity (stander) 0.0 V	Jacket Color	green
Anount stranding 2 Stranding 2 wires twisted Anount stranding (type 2) 1 Stranding (type 2) 2 Stranded joints with Filler twisted Banding Piecce Filler Vos wire arrangement brown, while, red, blue, pink, gray, yellow, green Cable weigh 60,5 g/m Material jacket PVC Shore hardness jacket 92 ± 3 Shore A Freedom from ingredients (jacket) 6.1 mm Toferance outer diameter (jacket) 6.1 mm Toferance outer diameter (jacket) 6.1 mm Toferance outer diameter (jacket) 5 % Maneal wire insulation PP Anount twices 4 Outer diameter inolariance core insulation 1.5 % Shore hardness wire insulation 55 ± 5 Shore D Ingredent freeness wire insulation 162 ± 5 % Diamoter of single wires 24 AWG Conductor rossesciton (wire) 24 AWG Conductor wire 0 Sa A Characteristic impedance 10 DIN VDE 0296 4 Current toad capacity finn, wire 3.8 A Characteristol impeda		-
Stranding 2 wires twisted Amount stranding (type 2) 1 Stranding (type 2) 2 Stranded joints with Filler twisted Banding Fleece Filler yes wire arrangement brown, while, red, blue, pink, gray, yellow, green Gabie weight 60.5 g/m Material jacket PVC Share hardness jacket 92 ± 3 Share A Freedem from ingredients (jacket) lead-free, castinum-free, CFC-free Outer diameter (jacket) ± 5 % Material vive insulation PP Amount twice 4 Outer diameter (sheath) ± 5 % Material vive insulation 1.1 mm Outer diameter insulation 1.5 % Shore hardness wire insulation 1.5 % Material vive insulation 1.5 % Material vive insulation 1.5 % Marount kires 4 Outer diameter insulation 1.5 % Marount kires 24 AWG Conductor crossection (where) 24 AWG Conductor crossection (where) 24 AWG Controt crossection (where) 3.6 A		
Anount stranding (type 2) 1 Stranding (type 2) 2 Stranded joints with Filler twisted Banding Filecoa Filler yes wire arangement brown, white, red, blue, pink, gray, yellow, green Cable weigh 60,5 grin Material jacket PVC Shore hardness jacket 92 ± 3 Shore A Freedom from ingredients (acket) 6,1 rm Tolerance outer diameter (iscket) 6,1 rm Tolerance outer diameter (iscket) 6,1 rm Outer diameter insulation PP Annount wires 4 Outer diameter insulation 1,1 mm Outer diameter insulation 5 % Shore b Shore hardness wire insulation 5 ± 5 Shore D Diameter of single wires 24 AWG Conductor crossection (wire) 24 AWG Conductor crossection (wire) 3.6 A Current load capacity (standard) 10 DIN VDE 0284-4 Current load capacity (standard) 0.5 NV @ 60 s Electric capacitance 49000 pF/km Power froquency witshand voltage (wire - wire) 0.5 NV @ 60 s		
Stranding (type 2) 2 Stranded joints with Filler twisted Banding Fleece Filler yes wire arrangement brown, white, red, blue, pink, gray, yellow, green Cable weight 60.5 g/m Material jacket PVC Shore hardness jacket 92 ± 3 Shore A Freadom from ingredients (jacket) 1ead-free, cadmium-free, CFC-free Outer diameter (jacket) ± 5 % Material jacket PVC Tolerance outer diameter (sheath) ± 5 % Material jacket PP Anount wies 4 Outer diameter wire insulation 1,1 mm Outer diameter wire insulation 1,5 ± 5 Shore D Ingredient freeness wire insulation ± 5 % Material jacket PVC Conductor crossection (wire) 24 AWG Conductor vicessection (wire) 24 AWG Control crossection (wire) 24 AWG Current load capacity (standard) to DIN VDE 0298-4 Current load capacity (standard) to DIN VDE 0298-4 Current load capacity (standard) to DIN VDE 0298-4 Current load capacity min, wire 36 A		
Banding Fleece Filler yes wire arrangemt brown, white, red, blue, pink, gray, yellow; green Cable weight 60,5 g/m Material jacket PVC Shore hardness jacket 92 ± 3 Shore A Freedom from ingredients (jacket) lead-free, cadmium-free, CFC-free Outer diameter (jacket) 6,1 mm Tolerance outer diameter (hack) 5,5 % Material instruction PP Amount wires 4 Outer diameter insulation 1,1 mm Outer diameter insulation 1,1 mm Outer diameter insulation 5 % 5 Shore hardness wire insulation 5 % 5 Outer diameter insulation 1,4 mm Outer diameter insulation 1,4 mm Conductor crosses wire insulation 5 % 5 Shore hardness wire insulation 5 % 5 Diameter of single wires 24 AWG Conductor crossessetion (wire) 24 AWG Contract crosses 00 V Current load capacity (itandarc) 100 Ω Electrica areastrisic impedance <t< td=""><td></td><td>-</td></t<>		-
Filler yes wire arrangement brown, white, red. blue, pink, gray, yellow, green Cable weigh 60.5 g/m Material jacket PVC Shore hardness jacket 92.5 3 Shore A Freedom from ingredients (jacket) 6.1 mm Outer diameter (jacket) 6.1 mm Tolerance outer diameter (jacket) 6.1 mm Outer diameter (jacket) 6.1 mm Outer diameter (jacket) 5.5 % Material wire insulation PP Amount wires 4 Outer diameter (jacket) 5.5 ± 5 Shore D Shore hardness wire insulation 1.1 mm Outer diameter tolerance core insulation 1.5 % Shore hardness wire insulation 1.4 C Duter diameter tolerance core insulation 1.6 % Shore hardness wire insulation 1.4 C Togetameter of single wires 24 AWG Conductor crosssection (wire) 24 AWG Conductor rowssection (wire) 2.4 AWG Conductor crosssection (wire) 2.6 AWG Corrent load capacity fistandardi) 10 DIN VDE 0288-4 Current load capacity (wine wire) 3.6 A Characteristic impedance 100 Ω Electric capacitor (wire) 0.5 kV @ 60 s Electric capacitore wire)		
wire arrangement brown, white, red, blue, pink, gray, yellow, green Cable weigh 60.5 g/m Material jacket PVC Shore hardness jacket 92 3 3 Shore A Freedom from ingredients (jacket) lead-free, cadmium-free, CFC-free Outer-diameter (jacket) 6,1 mm Tolerance outer diameter (sheath) 5 % Material wire insulation PP Amount wires 4 Outer diameter insulation 1,1 mm Outer diameter insulation 5 % Shore hardness wire insulation 5 5 % Shore bardness wire insulation 5 7 Diameter of single wires 24 AWG Conductor wires 24 AWG Current load capacity (standard) to IN VDE 0298 4 Current load capacity mix. wire 3.6 A Characteristic impedance 100 Q Electric respacitance 49000 pF/km		
Cable weight 60.5 g/m Material jacket PVC Shore hardness jacket 92 2 3 Shore A Freedom from ingredients (jacket) lead-free, cadmium-free, CPC-free Outer-diameter (jacket) 6.1 mm Tolerance outer diameter (sehath) ± 5 % Material wire insulation PP Annout wires 4 Outer diameter trauslation 1.1 mm Outer diameter insulation 1.5 % Shore hardness wire insulation 1.5 % Shore hardness wire insulation 1.4 sm Outer diameter kernes ore insulation 1.4 S% Shore hardness wire insulation 1ead-free, cadmium-free, CPC-free, halogen-free, silicone-free Amount strands (wire) 7 Diameter of single wires 24 AWG Canductor crossection (wire) 24 AWG Current toad capacity (standard) to IN VDE 0298-4 Current toad capacity (standard) to IN VDE 0298-4 Current toad capacity min. wire 3.6 A Characteristic impedance 40000 pF/km Deserting resparating temperature (stadic) 40 °C		
Material jacket PVC Shore hardness jacket 92 ± 3 Shore A Freedom from ingredients (jacket) lead-tree, cadmium-free, CFC-free Outer-diameter (jacket) 6,1 mm Tolerance outer diameter (sheath) ± 5 % Material wire insulation PP Amount wires 4 Outer diameter core insulation 1,1 mm Outer diameter core insulation ± 5 % Shore hardness wire insulation 5 ± 5 Shore D Ingredient freeness wire insulation 1 ead-free, cadmium-free, CFC-free, halogen-free, silicone-free Amount strands (wire) 7 Diameter of single wires 24 AWG Conductor crossection (wire) 3.6 A Characteristic impedance 100 DN VD 6298-4 Current load capacity (standard) to DIN VDE 0298-4 Current load capacity (standard) to DIN VD 60 S Electrical resistance 0.5 kV @ 60 s Electrical resistance 0.5 kV @ 60 s <t< td=""><td>-</td><td></td></t<>	-	
Shore hardness jacket 92 ± 3 Shore A Freedom from ingredients (jacket) lead-free, cadmium-free, CFC-free Outer-diameter (jacket) 6,1 mm Tolerance outer diameter (sheath) ± 5 % Material wire insulation PP Amount wires 4 Outer diameter insulation 1,1 mm Outer diameter insulation ± 5 % Shore hardness wire insulation te 5 % Diameter of single wires 24 AWG Conductor crosssection (wire) 24 AWG Conductor wire copper stranded wire, tinned Nominal voltage AC max. 300 V Current load capacity (standard) to DIN VDE 0298-4 Current load capacity (wire - wire) 0.5 KV @ 60 s Electric capacitance 49000 pF/km Power frequency withstand voltage (wire - wire) 0.5 kV @ 60 s	-	
Freedom from ingredients (jacket) lead-free, cadmium-free, CFC-free Outer-diameter (jacket) 6,1 mm Tolerance outer diameter (sheath) ± 5 % Material wire insulation PP Amount wires 4 Outer diameter insulation 1,1 mm Outer diameter insulation 5 % Shore hardness wire insulation 5 % Shore hardness wire insulation 65 ± 5 Shore D Ingredient freeness wire insulation lead-free, cadmium-free, CFC-free, halogen-free, silicone-free Amount strands (wire) 7 Diameter of single wires 24 AWG Conductor crosssection (wire) 24 AWG Nominal voltage AC max. 300 V Current load capacity (standard) to DIN VDE 0298-4 Cure		-
Outer-diameter (jacket) 6,1 mm Tolerance outer diameter (sheath) ± 5 % Material wire insulation PP Amount wires 4 Outer diameter insulation 1,1 mm Outer diameter core insulation ± 5 % Shore hardness wire insulation ± 5 % Shore hardness wire insulation te 5 % Shore hardness wire insulation lead-free, cadmium-free, CFC-free, halogen-free, silicone-free Amount strands (wire) 7 Diameter of single wires 24 AWG Conductor crossection (wire) 24 AWG Conductor wire coppor stranded wire, tinned Nominal voltage AC max. 300 V Current load capacity (standard) to DIN VDE 0298-4 Current load capacity (wind-wire) 0,5 kV @ 60 s Electrical resistance line constant wire 87 Ωkm @ 20 °C AC withstand voltage (wire - wire) 0,5 kV @ 60 s Electric capaciting temperature (static) -40 °C Max. operating temperature (static) -40 °C Max. operating temperature min. (dynamic) 5 °C Operating temperature mix. (dynamic)		
Tolerance outer diameter (sheath) ± 5 % Material wire insulation PP Amount wires 4 Outer diameter insulation 1.1 mm Outer diameter tolerance core insulation ± 5 % Shore hardness wire insulation 55 ± 5 Shore D Ingredient freeness wire insulation 162 ± 5 Shore D Ingredient freeness wire insulation 16a ± 7 % Amount strands (wire) 7 Diametor of single wires 24 AWG Conductor crosssection (wire) 24 AWG Conductor wire copper stranded wire, tinned Nominal voltage AC max. 300 V Current load capacity (standard) to DIN VDE 0298-4 Current load capacity (standard) to DIN VDE 0298-4 Current load capacity (wire - wire) 0.5 kV @ 60 s Electrical resistance line constant wire 87 Ω/km @ 20 °C AC withstand voltage (wire - wire) 0.5 kV @ 60 s Electric capacity temperature (static) -40 °C Max. operating temperature (ixed) 80 °C Operating temperature (ixed) 80 °C Operating temperature min. (dynamic) -5		
Material wire insulation PP Amount wires 4 Outer diameter insulation 1,1 mm Outer diameter folerance core insulation 5 % Shore hardness wire insulation 55 ± 5 Shore D Ingredient freeness wire insulation lead-free, cadmium-free, CFC-free, halogen-free, silicone-free Amount strands (wire) 7 Diameter of single wires 24 AWG Conductor crosssection (wire) 24 AWG Conductor vire copper stranded wire, tinned Nominal voltage AC max. 300 V Current load capacity (standard) to DIN VDE 0298-4 Current load capacity (wire wire) 0,5 kV @ 60 s Electrical resistance line constant wire 87 Ω/km @ 20 °C AC withstand voltage (wire - wire) 0,5 kV @ 60 s Din. operating temperature (static) -40 °C Max. operating temperature (static) -40 °C Min. operating temperature (ixed) 80 °C Operating temperature min. (dynamic) -5 °C Operating temperature min. (dynamic) -5 °C Operating temperature min. (dynamic) 70 °C Fitemeresistance		·
Amount wires 4 Outer diameter insulation 1,1 mm Outer diameter tolerance core insulation ± 5 % Shore hardness wire insulation 55 ± 5 Shore D Ingredient freeness wire insulation lead-free, cadmium-free, CFC-free, halogen-free, silicone-free Amount strands (wire) 7 Diameter of single wires 24 AWG Conductor cossection (wire) 24 AWG Conductor cossection (wire) 24 AWG Conductor wire copper stranded wire, tinned Nominal voltage AC max. 300 V Current load capacity (standard) to DIN VDE 0298-4 Current load capacity (standard) to DIN VDE 0298-4 Current load capacity (min. wire 3,6 A Characteristic impedance 100 Q Electrical resistance line constant wire 87 Ω/km @ 20 °C AC withstand voltage (wire - wire) 0,5 kV @ 60 s Electric capacitance 40 °C Max. operating temperature (static) 40 °C Max. operating temperature (kixed) 80 °C Operating temperature min. (dynamic) 70 °C Quert diage temperature min. (dynamic) 70 °C Cande resistance <td>. ,</td> <td></td>	. ,	
Outer diameter insulation 1,1 mm Outer diameter tolerance core insulation ± 5 % Shore hardness wire insulation 55 ± 5 Shore D Ingredient freeness wire insulation lead-free, cadmium-free, CFC-free, halogen-free, silicone-free Amount strands (wire) 7 Diameter of single wires 24 AWG Conductor crosssection (wire) 24 AWG Material conductor wire copper stranded wire, tinned Nominal voltage AC max. 300 V Current load capacity (standard) to DIN VDE 0298-4 Current load capacity min. wire 3,6 A Characteristic impedance 100 Ω Electrical resistance line constant wire 87 Ω/km @ 20 °C AC withstand voltage (wire - wire) 0.5 kV @ 60 s Electric capacitance 49000 pF/km Power frequency withstand voltage (wire - lacket) 40 °C Max. operating temperature (fixed) 80 °C Operating temperature (fixed) 80 °C Operating temperature (fixed) 80 °C Operating temperature (fixed) 70 °C Flame resistance UL 1581 § 1100 FT2 UL 1581 § 1090 IEC 60332-2-2 </td <td></td> <td></td>		
Outer diameter telerance core insulation ± 5 % Shore hardness wire insulation 55 ± 5 Shore D Ingredient freeness wire insulation lead-free, cadmium-free, CFC-free, halogen-free, silicone-free Amount strands (wire) 7 Diameter of single wires 24 AWG Conductor crossection (wire) 24 AWG Conductor wire copper stranded wire, tinned Nominal voltage AC max. 300 V Current load capacity (standard) to DIN VDE 0298-4 Current load capacity (standard) to DIN VDE 0298-4 Carder list impedance 100 Ω Electrical resistance line constant wire 87 Ω/m @ 20 °C AC withstand voltage (wire - wire) 0.5 kV @ 60 s Electric capacitance 49000 pF/km Power frequency withstand voltage (wire - gacket) 0.5 kV @ 60 s Min. operating temperature (static) -40 °C Max. operating temperature (static) -40 °C Operating temperature (static) -5 °C Operating temperature (static) -5 °C Operating temperature (max. (dynamic)) -5 °C Operating temperature max. (dynamic) 70 °C Flame resistance Good, applicat		
Shore hardness wire insulation 55 ± 5 Shore D Ingredient freeness wire insulation lead-free, cadmium-free, CFC-free, halogen-free, silicone-free Amount strands (wire) 7 Diameter of single wires 24 AWG Conductor crosssection (wire) 24 AWG Material conductor wire copper stranded wire, tinned Nominal voltage AC max. 300 V Current load capacity (standard) to DIN VDE 0298-4 Current load capacity (standard) to DIN VDE 0298-4 Current load capacity (wire wire) 3.6 A Characteristic impedance 100 Ω Electrical resistance line constant wire 87 Ω/km @ 20 °C AC withstand voltage (wire · wire) 0.5 kV @ 60 s Electric capacitance 49000 pF/km Power frequency withstand voltage (wire · lacket) .40 °C Max. operating temperature (static) .40 °C Max. operating temperature (static) .5 kV @ 60 s Electric capacitance 40 °C Operating temperature (max) 60 °C Operating temperature (static) .70 °C Flame resistance Good, application-related testing <td></td> <td>,</td>		,
Ingredient freeness wire insulation lead-free, cadmium-free, CFC-free, halogen-free, silicone-free Amount strands (wire) 7 Diameter of single wires 24 AWG Conductor crosssection (wire) 24 AWG Material conductor wire copper stranded wire, tinned Nominal voltage AC max. 300 V Current load capacity (standard) to DIN VDE 0298-4 Current load capacity (standard) to DIN VDE 0298-4 Current load capacity min. wire 3,6 A Characteristic impedance 100 Ω Electrical resistance line constant wire 87 Ω/km @ 20 °C AC withstand voltage (wire - wire) 0,5 kV @ 60 s Electric capacitance 49000 pF/km Power frequency withstand voltage (wire - acket) -40 °C Max. operating temperature (static) -40 °C Max. operating temperature (static) -5 °C Operating temperature max. (dynamic) 70 °C Flame resistance UL 1581 § 1100 FT2 UL 1581 § 1090 IEC 60332-2-2 chemical resistance Good, application-related testing Gasoline resistance Good, application-related testing Oll resistance </td <td></td> <td></td>		
Amount strands (wire) 7 Diameter of single wires 24 AWG Conductor crosssection (wire) 24 AWG Material conductor wire copper stranded wire, tinned Nominal voltage AC max. 300 V Current load capacity (standard) to DIN VDE 0298-4 Current load capacity (standard) to DIN VDE 0298-4 Current load capacity min. wire 3,6 A Characteristic impedance 100 Ω Electrical resistance line constant wire 87 Ω/km @ 20 °C AC withstand voltage (wire - wire) 0,5 kV @ 60 s Electric capacitance 49000 pF/km Power frequency withstand voltage (wire - discussion) 0,5 kV @ 60 s Min. operating temperature (static) -40 °C Max. operating temperature (static) -40 °C Operating temperature min. (dynamic) -5 °C Operating temperature max. (dynamic) 70 °C Flame resistance UL 1581 § 1100 FT2 UL 1581 § 1090 IEC 60332-2-2 chemical resistance Good, application-related testing Glin resistance Good, application-related testing Oli resistance Good, application-related testing Oli resistance Good, a		
Diameter of single wires24 AWGConductor crosssection (wire)24 AWGMaterial conductor wirecopper stranded wire, tinnedNominal voltage AC max.300 VCurrent load capacity (standard)to DIN VDE 0298-4Current load capacity (standard)to DIN VDE 0298-4Current load capacity min. wire3.6 ACharacteristic impedance100 ΩElectrical resistance line constant wire87 Ω/km @ 20 °CAC withstand voltage (wire - wire)0.5 kV @ 60 sElectric capacitance49000 pF/kmPower frequency withstand voltage (wire - jacket)0.5 kV @ 60 sMin. operating temperature (static)-40 °CMax. operating temperature (ifxed)80 °COperating temperature (static)-5 °COperating temperature (fixed)80 °COperating temperature (static)-70 °CFlame resistanceUL 1581 § 1100 FT2 UL 1581 § 1090 IEC 60332-2-2chemical resistanceGood, application-related testingGasoline resistanceGood, application-related testingOil resistanceGood, applic		
Conductor crosssection (wire)24 AWGMaterial conductor wirecopper stranded wire, tinnedNominal voltage AC max.300 VCurrent load capacity (standard)to DIN VDE 0298-4Current load capacity min. wire3.6 ACharacteristic impedance100 QElectrical resistance line constant wire87 Q/km @ 20 °CAC withstand voltage (wire - wire)0.5 kV @ 60 sElectric apacitance49000 pF/kmPower frequency withstand voltage (wire - jacket)0.5 kV @ 60 sMin. operating temperature (static)-40 °CMax. operating temperature (ifxed)80 °COperating temperature (static)-5 °CCorrectCFlame resistanceUL 1581 § 1100 FT2 UL 1581 § 1090 IEC 60332-2-2chemical resistanceGood, application-related testingGasoline resistanceGood, application-related testingOil resistanceGood, application-related testing DIN EN 60811-404Bending radius (i		
Material conductor wire copper stranded wire, tinned Nominal voltage AC max. 300 V Current load capacity (standard) to DIN VDE 0298-4 Current load capacity min. wire 3,6 A Characteristic impedance 100 Ω Electrical resistance line constant wire 87 Ω/km @ 20 °C AC withstand voltage (wire - wire) 0,5 kV @ 60 s Electric capacitance 49000 pF/km Power frequency withstand voltage (wire - injacket) 0,5 kV @ 60 s Min. operating temperature (static) -40 °C Max. operating temperature (fixed) 80 °C Operating temperature (mix (dynamic)) 70 °C Flame resistance Good, application-related testing Gasoline resistance Good, application-related testing Oil resistance Good, application-related testing O		
Nominal voltage AC max. 300 V Current load capacity (standard) to DIN VDE 0298-4 Current load capacity min. wire 3,6 A Characteristic impedance 100 Ω Electrical resistance line constant wire 87 Ω/km @ 20 °C AC withstand voltage (wire - wire) 0,5 kV @ 60 s Electric capacitance 49000 pF/km Power frequency withstand voltage (wire - jacket) 0,5 kV @ 60 s Min. operating temperature (static) -40 °C Max. operating temperature (fixed) 80 °C Operating temperature min. (dynamic) -5 °C Operating temperature max. (dynamic) 70 °C Flame resistance Good, application-related testing Gasoline resistance Good, application-related testing Oil resistance		24 AWG
Current load capacity (standard) to DIN VDE 0298-4 Current load capacity min. wire 3,6 A Characteristic impedance 100 Ω Electrical resistance line constant wire 87 Ω/km @ 20 °C AC withstand voltage (wire - wire) 0,5 kV @ 60 s Electric capacitance 49000 pF/km Power frequency withstand voltage (wire - jacket) -40 °C Min. operating temperature (static) -40 °C Max. operating temperature (fixed) 80 °C Operating temperature min. (dynamic) -5 °C Operating temperature max. (dynamic) 70 °C Flame resistance UL 1581 § 1100 FT2 UL 1581 § 1090 IEC 60332-2-2 chemical resistance Good, application-related testing Gasoline resistance Good, application-related testing Oil resistance Good, application-related testing DIN EN 6081		
Current load capacity min. wire 3,6 A Characteristic impedance 100 Ω Electrical resistance line constant wire 87 Ω/km @ 20 °C AC withstand voltage (wire - wire) 0,5 kV @ 60 s Electric capacitance 49000 pF/km Power frequency withstand voltage (wire - jacket) 0,5 kV @ 60 s Min. operating temperature (static) -40 °C Max. operating temperature (fixed) 80 °C Operating temperature min. (dynamic) -5 °C Operating temperature max. (dynamic) 70 °C Flame resistance UL 1581 § 1100 FT2 UL 1581 § 1090 IEC 60332-2-2 chemical resistance Good, application-related testing Gasoline resistance Good, application-related testing Oil resistance Good, application-related testing	Nominal voltage AC max.	
Characteristic impedance 100 Ω Electrical resistance line constant wire 87 Ω/km @ 20 °C AC withstand voltage (wire - wire) 0,5 kV @ 60 s Electric capacitance 49000 pF/km Power frequency withstand voltage (wire - jacket) 0,5 kV @ 60 s Min. operating temperature (static) -40 °C Max. operating temperature (fixed) 80 °C Operating temperature (fixed) 80 °C Operating temperature min. (dynamic) -5 °C Operating temperature max. (dynamic) 70 °C Flame resistance UL 1581 § 1100 FT2 UL 1581 § 1090 IEC 60332-2-2 chemical resistance Good, application-related testing Gasoline resistance Good, application-related testing Oil resistance Good, application-related testing DIN EN 60811-404 Bending radius (installation) x Outer diameter Bending radius (fixed) 7 x Outer diameter	Current load capacity (standard)	to DIN VDE 0298-4
Electrical resistance line constant wire87 Ω/km @ 20 °CAC withstand voltage (wire - wire)0,5 kV @ 60 sElectric capacitance49000 pF/kmPower frequency withstand voltage (wire - jacket)0,5 kV @ 60 sMin. operating temperature (static)-40 °CMax. operating temperature (fixed)80 °COperating temperature min. (dynamic)-5 °COperating temperature max. (dynamic)70 °CFlame resistanceUL 1581 § 1100 FT2 UL 1581 § 1090 IEC 60332-2-2chemical resistanceGood, application-related testingGasoline resistanceGood, application-related testingOil resistanceGood, application-related testing DIN EN 60811-404Bending radius (installation)x Outer diameterBending radius (fixed)7 x Outer diameter	Current load capacity min. wire	3,6 A
AC withstand voltage (wire - wire)0,5 kV @ 60 sElectric capacitance49000 pF/kmPower frequency withstand voltage (wire - jacket)0,5 kV @ 60 sMin. operating temperature (static)-40 °CMax. operating temperature (fixed)80 °COperating temperature min. (dynamic)-5 °COperating temperature max. (dynamic)70 °CFlame resistanceUL 1581 § 1100 FT2 UL 1581 § 1090 IEC 60332-2-2chemical resistanceGood, application-related testingGasoline resistanceGood, application-related testingOil resistanceGood, application-related testingBending radius (installation)X Outer diameterBending radius (fixed)7 x Outer diameter	Characteristic impedance	100 Ω
Electric capacitance49000 pF/kmPower frequency withstand voltage (wire - jacket)0,5 kV @ 60 sMin. operating temperature (static)-40 °CMax. operating temperature (fixed)80 °COperating temperature min. (dynamic)-5 °COperating temperature max. (dynamic)70 °CFlame resistanceUL 1581 § 1100 FT2 UL 1581 § 1090 IEC 60332-2-2chemical resistanceGood, application-related testingGasoline resistanceGood, application-related testingOil resistanceGood, application-related testingOil resistanceGood, application-related testingBending radius (installation)x Outer diameterBending radius (fixed)7 x Outer diameter	Electrical resistance line constant wire	87 Ω/km @ 20 °C
Power frequency withstand voltage (wire - jacket)0,5 kV @ 60 sMin. operating temperature (static)-40 °CMax. operating temperature (fixed)80 °COperating temperature min. (dynamic)-5 °COperating temperature max. (dynamic)70 °CFlame resistanceUL 1581 § 1100 FT2 UL 1581 § 1090 IEC 60332-2-2chemical resistanceGood, application-related testingGasoline resistanceGood, application-related testingOil resistanceGood, application-related testingOil resistanceGood, application-related testingDi resistanceGood, application-related testingOil resistanceGood, application-related testingDi resistanceGood, application-related testingOil resistanceGood, application-related testingDi resistanceGood, application-related testingDi resistanceGood, application-related testingDi resistanceGood, application-related testingDi resistanceGood, application-related testingBending radius (installation)X Outer diameterBending radius (fixed)7 x Outer diameter	AC withstand voltage (wire - wire)	0,5 kV @ 60 s
jacket)0,5 kV @ 80 sMin. operating temperature (static)-40 °CMax. operating temperature (fixed)80 °COperating temperature min. (dynamic)-5 °COperating temperature max. (dynamic)70 °CFlame resistanceUL 1581 § 1100 FT2 UL 1581 § 1090 IEC 60332-2-2chemical resistanceGood, application-related testingGasoline resistanceGood, application-related testingOil resistanceGood, application-related testingDifferenceGood, application-related testingOil resistanceGood, application-related testingOil resistanceGood, application-related testingOil resistanceYouter diameterBending radius (fixed)7 x Outer diameter	Electric capacitance	49000 pF/km
Max. operating temperature (fixed) 80 °C Operating temperature min. (dynamic) -5 °C Operating temperature max. (dynamic) 70 °C Flame resistance UL 1581 § 1100 FT2 UL 1581 § 1090 IEC 60332-2-2 chemical resistance Good, application-related testing Gasoline resistance Good, application-related testing Oil resistance Good, application-related testing DIN EN 60811-404 Bending radius (installation) x Outer diameter Bending radius (fixed) 7 x Outer diameter	Power frequency withstand voltage (wire - jacket)	0,5 kV @ 60 s
Operating temperature min. (dynamic) -5 °C Operating temperature max. (dynamic) 70 °C Flame resistance UL 1581 § 1100 FT2 UL 1581 § 1090 IEC 60332-2-2 chemical resistance Good, application-related testing Gasoline resistance Good, application-related testing Oil resistance Good, application-related testing Oil resistance Good, application-related testing Oil resistance Good, application-related testing Dil resistance To volter diameter Bending radius (fixed) 7 x Outer diameter	Min. operating temperature (static)	-40 °C
Operating temperature max. (dynamic) 70 °C Flame resistance UL 1581 § 1100 FT2 UL 1581 § 1090 IEC 60332-2-2 chemical resistance Good, application-related testing Gasoline resistance Good, application-related testing Oil resistance Good, application-related testing Oil resistance Good, application-related testing Oil resistance Good, application-related testing Dil resistance To uter diameter Bending radius (fixed) 7 x Outer diameter	Max. operating temperature (fixed)	80 °C
Flame resistance UL 1581 § 1100 FT2 UL 1581 § 1090 IEC 60332-2-2 chemical resistance Good, application-related testing Gasoline resistance Good, application-related testing Oil resistance Good, application-related testing Oil resistance Good, application-related testing Dil resistance Good, application-related testing DIN EN 60811-404 Bending radius (installation) x Outer diameter Bending radius (fixed) 7 x Outer diameter	Operating temperature min. (dynamic)	-5 °C
chemical resistance Good, application-related testing Gasoline resistance Good, application-related testing Oil resistance Good, application-related testing DIN EN 60811-404 Bending radius (installation) x Outer diameter Bending radius (fixed) 7 x Outer diameter	Operating temperature max. (dynamic)	70 °C
Gasoline resistance Good, application-related testing Oil resistance Good, application-related testing DIN EN 60811-404 Bending radius (installation) x Outer diameter Bending radius (fixed) 7 x Outer diameter	Flame resistance	UL 1581 § 1100 FT2 UL 1581 § 1090 IEC 60332-2-2
Oil resistance Good, application-related testing DIN EN 60811-404 Bending radius (installation) x Outer diameter Bending radius (fixed) 7 x Outer diameter	chemical resistance	Good, application-related testing
Bending radius (installation) x Outer diameter Bending radius (fixed) 7 x Outer diameter	Gasoline resistance	Good, application-related testing
Bending radius (fixed) 7 x Outer diameter	Oil resistance	
Bending radius (fixed) 7 x Outer diameter	Bending radius (installation)	x Outer diameter
	Bending radius (fixed)	
	Bending radius (dynamic)	

The information in this Product-PDF has been compiled with the utmost care. Liability for the correctness completeness and topicality of the information is restricted to gross negligence. Version: 2024-05-15

Murrelektronik GmbH | Falkenstraße 3 | 71570 Oppenweiler | Fon +49 (71 91) 47-0 | Fax +49 (71 91) 47-491000 | shop@murrelektronik.com | shop.murrelektronik.com