

## M12 female 0° A-cod. with cable

PUR AWG24+22 shielded bu UL/CSA+drag ch. 35m


DeviceNet, CANopen Female straight M12, 5-pole A-coded

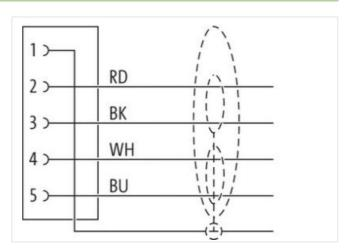
Plastic housings with good resistance against chemicals and oils.

The resistance to aggressive media should be individually tested for your application. Further details on request. Further cable lengths on request.

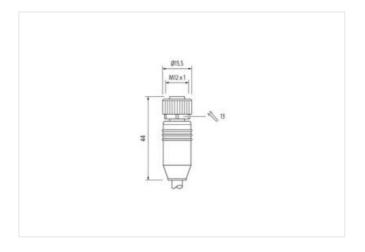
## **Link to Product**

## Illustration









Product may differ from Image













Cable length

35 m

Side 1

Tightening torque

0,6 Nm

The information in this Product-PDF has been compiled with the utmost care.

Liability for the correctness completeness and topicality of the information is restricted to gross negligence. Version: 2024-05-02



stay connected

Mounting method	inserted, screwed
Family construction form	M12
Thread	M12 x 1
Coding	A
Material	PUR
Width across flats	SW13
Degree of protection (EN IEC 60529)	IP65, IP66K, IP67
Side 2	
Stripping length (jacket)	20 mm
11 0 0 0	20 11111
Commercial data	
ECLASS-6.0	27061801
ECLASS-6.1	27060307
ECLASS-7.0	27060307
ECLASS-8.0	27060307
ECLASS-9.0	27060307
ECLASS-10.1	27060307
ECLASS-11.1	27060307
ECLASS-12.0	27060307
ETIM-5.0	EC001855
customs tariff number	85444290
GTIN	4048879455008
Packaging unit	1
Electrical data   Supply	
Operating voltage AC max.	60 V
Operating voltage DC max.	60 V
Operating voltage AC (UL-listed)	30 V
Operating voltage DC (UL-listed)	30 V
Current operating per contact max.	4 A
Installation   Connection	
Stripping length (jacket)	20 mm
Mounting set	M12 x 1
Device protection   Electrical	
Additional condition protection degree	inserted, screwed
Pollution Degree	3
Rated surge voltage	1,5 kV
Material group (IEC 60664-1)	
Mechanical data	
Contour for corrugated hose	without
Mechanical data   Material data	
Coating locking	Nickeled
Coating of fitting	nickel plated
Material gasket	FKM
Locking material	Zinc die-casting
Material screw connection	Zinc die-casting Zinc die-casting
Mechanical data   Mounting data	
Mounting method	inserted, screwed, Shaking protection
-	
Environmental characteristics   Climatic	
Operating temperature min.	-25 °C
Operating temperature max.	85 °C
Additional condition temperature range	depending on cable quality
Important installation notes	

The information in this Product-PDF has been compiled with the utmost care. Liability for the correctness completeness and topicality of the information is restricted to gross negligence. Version: 2024-05-02



		stay connected

Note on strain relief	in relief Protect the connectors by suitable measures from mechanical loads, e.g. by the usage of cable ties.		
Note on bending radius	<b>Attention:</b> Observe the permissible bending radii when laying cables, as the IP protection class can be endangered by excessive bending forces.		
Conformity			
Product standard	DIN EN 61076-2-101 (M12)		
Installation   Cable			
Cable identification	834		
Jacket Color	blue		
Type of Certificate	cURus		
Amount stranding	1		
Stranding	2 wires twisted		
Amount stranding (type 2)	1		
Stranding (type 2)	2 Stranded joints twisted		
Cable shielding (type)	copper braid, tinned		
Cable shielding (coverage)	65 %		
Banding	Foil		
Drain wire (cross-section)	22 AWG		
wire arrangement	(white, blue), (black, red)		
Cable weigth	63,12 g/m		
Material jacket	PUR		
Shore hardness jacket	90 ± 5 Shore A		
Freedom from ingredients (jacket)	lead-free, cadmium-free, CFC-free, halogen-free, silicone-free		
Outer-diameter (jacket)	6,9 mm		
Tolerance outer diameter (sheath)	±5%		
Material wire insulation	PE		
Amount wires	2		
Outer diameter insulation	2,1 mm		
Outer diameter tolerance core insulation	±5%		
Shore hardness wire insulation	64 ± 5 Shore D		
Ingredient freeness wire insulation	lead-free, CFC-free, halogen-free		
Amount strands (wire)	19		
Diameter of single wires	24 AWG		
Conductor crosssection (wire)	24 AWG		
Drain wire (cross-section)	22 AWG		
Material conductor wire	copper stranded wire, tinned		
Electrical function wire	Data		
Material wire insulation (Data)	PE		
Outer diameter wire insulation (Data)	1,5 mm		
Tolerance outer diameter wire insulation (data)	± 53 %		
Ingredient freeness wire insulation (Data)	lead-free, CFC-free, halogen-free		
Amount wires (Data)	2		
Amount strands wire (Data)	19		
Diameter of single wires (Data)	22 AWG		
Conductor crosssection wire (Data)	22 AWG		
Material conductor wire (Data)	copper stranded wire, tinned		
Electrical function wire (data)	Power		
Traversing distance (C-track)	5 m		
Nominal voltage AC max.	300 V		
Current load capacity (standard)	to DIN VDE 0298-4		
Current load capacity min. wire	4,5 A		
Current load capacity min. Wire (Data)	6 A		
Electrical function wire			
	Data		
Electrical function wire (data)	Power		



Characteristic impedance	120 Ω ± 10 % @ 1 MHz
Electrical resistance line constant wire	78 Ω/km
Electrical resistance coating wire (Data)	54 Ω/km
AC withstand voltage (wire - wire)	2 kV @ 60 s
Electric capacitance	40000 pF/km
AC withstand voltage (wire - shield)	2 kV @ 60 s
Min. operating temperature (static)	-40 °C
Max. operating temperature (fixed)	80 °C
Operating temperature min. (dynamic)	-30 °C
Operating temperature max. (dynamic)	70 °C
Flame resistance	UL 1581 § 1100 FT2   UL 1581 § 1090   IEC 60332-2-2
chemical resistance	Good, application-related testing
Gasoline resistance	Good, application-related testing
Oil resistance	Good, application-related testing   DIN EN 60811-404
Bending radius (installation)	x Outer diameter
Bending radius (fixed)	6 x Outer diameter
Bending radius (dynamic)	10 x Outer diameter
No. of bending cycles (C-track)	1 Mio.
No. of torsion cycles	2 Mio.
Torsion speed	35 cycles/min
Torsion stress	± 30 °/m