

M12 female 0° A-cod. with cable shielded

PVC 5x0.34 shielded bk UL/CSA 2m

M12, 5-pole Female straight shielded

with cable sleeves

Plastic housings with good resistance against chemicals and oils.

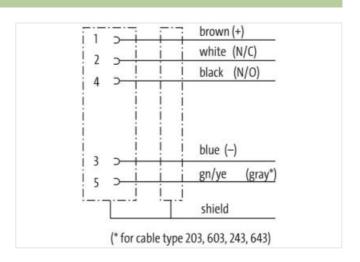
The resistance to aggressive media should be individually tested for your application. Further details on request.

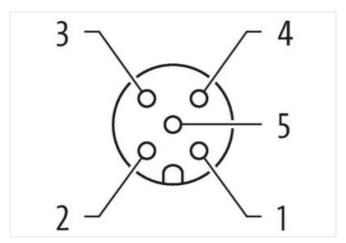
Further cable lengths on request.

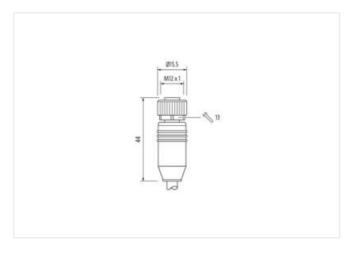
Link to Product

Illustration









Product may differ from Image













Cable length

2 m

Side 1

Tightening torque

0,6 Nm

The information in this Product-PDF has been compiled with the utmost care.

Liability for the correctness completeness and topicality of the information is restricted to gross negligence. Version: 2024-04-30



stay connected

Mounting method	inserted, screwed
Family construction form	M12
Thread	M12 x 1
Cable outlet	straight
Coding	A
Material	PUR
Width across flats	SW13
Degree of protection (EN IEC 60529)	IP65, IP66K, IP67
Side 2	55, 55., 5.
Stripping length (jacket)	20 mm
Commercial data	
ECLASS-6.0	27279218
ECLASS-7.0	27279218
ECLASS-8.0	27279218
ECLASS-9.0	27060311
ECLASS-10.1	27060311
ECLASS-11.1	27060311
ECLASS-12.0	27060311
ETIM-5.0	EC001855
customs tariff number	85444290
GTIN	4048879860178
Packaging unit	1
Electrical data Supply	
Operating voltage AC max.	60 V
Operating voltage DC max.	60 V
Operating voltage AC (UL-listed)	30 V
Operating voltage DC (UL-listed)	30 V
Current operating per contact max.	4 A
Installation Connection	
Stripping length (jacket)	20 mm
Mounting set	M12 x 1
Gender	female
Device protection Electrical	
Additional condition protection degree	inserted, screwed
Pollution Degree	3
Rated surge voltage	1,5 kV
Material group (IEC 60664-1)	I
Mechanical data	
Contour for corrugated hose	without
Mechanical data Material data	
Coating locking	Nickeled
Coating of fitting	nickel plated
Locking material	Zinc die-casting
Material screw connection	Zinc die-casting
Mechanical data Mounting data	
Mounting method	inserted, screwed, Shaking protection
Environmental characteristics Climatic	
Operating temperature min.	-25 °C
Operating temperature min.	85 °C
Additional condition temperature range	depending on cable quality
	aspending on saute quality
Important installation notes	

The information in this Product-PDF has been compiled with the utmost care. Liability for the correctness completeness and topicality of the information is restricted to gross negligence. Version: 2024-04-30



stay connected	v conn	ected
----------------	--------	-------

Attention: Observe the permissible bending radii when laying cables, as the IP protection class can be	
endangered by excessive bending forces.	
DIN EN 61076-2-101 (M12)	
602	
1	
black	
cURus	
1	
5 wires around Core filler twisted	
copper braid, tinned	
80 %	
Fleece, Foil	
yes	
brown, black, blue, white, green-yellow	
68,2 g/m	
PVC	
85 ± 5 Shore A	
lead-free, cadmium-free, CFC-free, silicone-free	
5.6 mm	
± 5 %	
PVC	
5	
1,25 mm	
± 5 %	
45 ± 5 Shore D	
good machinability	
lead-free, cadmium-free, CFC-free, silicone-free	
19	
0.15 mm	
0.34 mm ²	
Stranded copper wire, bare	
Strand class 5	
to DIN VDE 0298-4	
4,5 A	
57 Ω/km @ 20 °C	
300 V	
2 kV @ 60 s	
2 kV @ 60 s	
2 kV @ 60 s	
-30 °C	
80 °C	
-5 °C	
80 °C	
DIN EN ISO 4892-2 A	
IEC 60332-2-2 UL 1581 § 1090 UL 1581 § 1100 FT2	
Good, application-related testing	
Good, application-related testing Good, application-related testing	