

M12 female 0° A-cod. with cable shielded

PUR 4x0.34 shielded gy UL/CSA+drag ch. 2m

Female straight M12, 4-pole shielded

with cable sleeves


Plastic housings with good resistance against chemicals and oils.

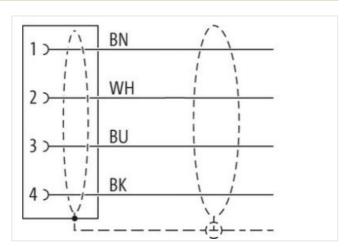
The resistance to aggressive media should be individually tested for your application. Further details on request.

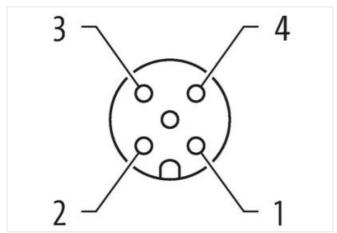
Further cable lengths on request.

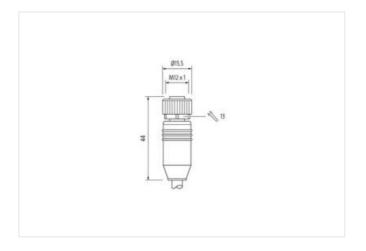
Link to Product

Illustration









Product may differ from Image













Cable length

2 m

Side 1

Tightening torque

0,6 Nm

The information in this Product-PDF has been compiled with the utmost care.

Liability for the correctness completeness and topicality of the information is restricted to gross negligence. Version: 2024-05-18



stay connected

Mounting method	inserted, screwed
Family construction form	M12
Thread	M12 x 1
Coding	A
Material	PUR
Width across flats	SW13
Degree of protection (EN IEC 60529)	IP65, IP66K, IP67
Commercial data	
ECLASS-6.0	27279218
ECLASS-6.1	27279218
ECLASS-7.0	27279218
ECLASS-8.0	27279218
ECLASS-9.0	27060311
ECLASS-10.1	27060311
ECLASS-11.1	27060311
ECLASS-12.0	27060311
ETIM-5.0	EC001855
customs tariff number	85444290
GTIN	4065909047521
Packaging unit	1
Electrical data Supply	
Operating voltage AC max.	60 V
Operating voltage DC max.	60 V
Operating voltage AC (UL-listed)	30 V
Operating voltage DC (UL-listed)	30 V
Current operating per contact max.	4 A
Installation Connection	
Mounting set	M12 x 1
Device protection Electrical	
Additional condition protection degree	inserted, screwed
Pollution Degree	3
Rated surge voltage	1,5 kV
Material group (IEC 60664-1)	T. Comments of the comment of the co
Mechanical data Material data	
Coating locking	Nickeled
Coating of fitting	nickel plated
Locking material	Zinc die-casting
Material screw connection	Zinc die-casting
Mechanical data Mounting data	
Mounting method	inserted, screwed, Shaking protection
Environmental characteristics Climatic	
Operating temperature min.	-25 °C
Operating temperature max.	85 °C
Additional condition temperature range	depending on cable quality
Important installation notes	
•	Distort the connectors by witchis magning from machinist leads as the three connectors of sales?
Note on strain relief	Protect the connectors by suitable measures from mechanical loads, e.g. by the usage of cable ties. Attention: Observe the permissible bending radii when laying cables, as the IP protection class can be
Note on bending radius	endangered by excessive bending forces.
Conformity	
Product standard	DIN EN 61076-2-101 (M12)

The information in this Product-PDF has been compiled with the utmost care. Liability for the correctness completeness and topicality of the information is restricted to gross negligence. Version: 2024-05-18



stay connected

Jacksto Color Gran Color Gran Color Gran Color	Cable identification	241
Jacksto Color Gran Color Gran Color Gran Color	Cable Type	3
Type of Certificates		gray
Stranding 4 wires twisled Gable shielding (type) copper braid, tinned Gable shielding (coverage) 80 % Banding Fisece, Foil wire arrangement brown, black, blue, white Gable weigh 50,5 gm Material jacket PUR Shore hardness jacket PUR Shore hardness jacket 99.5 Shore A Freedom from ingredients (jacket) 19.5 Shore D Freedom from ingredients (jacket) 19.5 S	Type of Certificate	
Cable shielding (coverage) copper braid, threed Cable shielding (coverage) 80 % Bandring Flosoor, Foll wire arrangement brown, black, blue, white Cable weight 50,6 g/m Material jacket PUR Shore hardness jacket 90 £ Shore A Freedom from ingredients (jacket) 5,3 mm Tolerance outer diameter (sheath) £ 5 % Marerial vier insulation PP Amount wires 4 Outer diameter insulation 1,25 mm Outer diameter (barrange wire swite insulation) 1,2 5 mm Outer diameter (barrange	Amount stranding	1
Cable shielding (coverage) 80 % Banding Fieoco. Fell wire arrangement brown, black, blue, white Cable weight 50.6 g/m Material jacket PUR Shore hardness jacket 90.4 5 Shore A Freedom from ingredients (jacket) lead-free, cadmium-free, CFC-free, halogen-free, silicone-free Outer diameter (jacket) 5.3 mm Tolerance outer diameter (sheath) ± 5 % Material jacket 4 Outer diameter (jacket) ± 5 mm Outer diameter (sheath) ± 5 mm Outer diameter (jacket) ± 4 Outer diameter (jacket) ± 5 mm Diameter of single wire (jacket) ± 2 mm Outer diameter (jacket)	Stranding	4 wires twisted
Cable shielding (coverage) 80 % Banding Fieoco. Fell wire arrangement brown, black, blue, white Cable weight 50.6 g/m Material jacket PUR Shore hardness jacket 90.4 5 Shore A Freedom from ingredients (jacket) lead-free, cadmium-free, CFC-free, halogen-free, silicone-free Outer diameter (jacket) 5.3 mm Tolerance outer diameter (sheath) ± 5 % Material jacket 4 Outer diameter (jacket) ± 5 mm Outer diameter (sheath) ± 5 mm Outer diameter (jacket) ± 4 Outer diameter (jacket) ± 5 mm Diameter of single wire (jacket) ± 2 mm Outer diameter (jacket)	Cable shielding (type)	copper braid, tinned
wire a rangement brown, black, blue, white Cable weight 50,6 g/m Material jacket PUR Shore hardness jacket 90 ± 5 Shore A Freadom from ingredients (jacket) 15 Shore A Outer-diameter (jacket) 5,3 mm Tolerance outer diameter (jacket) 1 5 % Material wire insulation PP Anount wires 4 Outer diameter insulation 1,25 mm Outer diameter insulation 70 ± 5 Shore D Shore hardness wire insulation 70 ± 5 Shore D Ingredient freeness wire insulation 70 ± 5 Shore D Ingredient freeness wire insulation 70 ± 5 Shore D Anount strands (virier) 42 Diameter of single wires 0,1 mm Conductor oressection (vivie) 9,34 mm² Material conductor wire stranded copper wire, bare Conductor type (wire) strand class 6 Traversing distance (C-track) 5 m @ 25 °C Inviscontal Nominal voltage AC max 300 V Current load capacity wire wire 4,8 A Electrical resistance line constant wire <td></td> <td>80 %</td>		80 %
Cable weight 50,6 g/m Material jacket PUR Annothal process (acket) 90 ± 5 Shore A Freedom from ingredients (jacket) lead-free, cadmium-free, CFC-free, halogen-free, silicone-free Other diameter (jacket) ± 5 % Material wire insulation PP Annount wires 4 Outer diameter insulation 1,25 mm Impredient freeness wire insulation 1,25 mm Outer diameter of learner core insulation 2,5 % Shore hardness wire insulation 1,25 mm Impredient freeness wire insulation 1,25 mm Outer diameter of learner wire insulation 1,25 mm Outer diameter of single wires 0,1 mm Conductor or crossection (wire) 0,34 mm² Material production wire Stranded copper wire, bare Conductor type (wire) strand class 8 Travevi	Banding	Fleece, Foil
Cable weight 50,6 g/m Material jacket PUR Annothal process (acket) 90 ± 5 Shore A Freedom from ingredients (jacket) lead-free, cadmium-free, CFC-free, halogen-free, silicone-free Other diameter (jacket) ± 5 % Material wire insulation PP Annount wires 4 Outer diameter insulation 1,25 mm Impredient freeness wire insulation 1,25 mm Outer diameter of learner core insulation 2,5 % Shore hardness wire insulation 1,25 mm Impredient freeness wire insulation 1,25 mm Outer diameter of learner wire insulation 1,25 mm Outer diameter of single wires 0,1 mm Conductor or crossection (wire) 0,34 mm² Material production wire Stranded copper wire, bare Conductor type (wire) strand class 8 Travevi	wire arrangement	brown, black, blue, white
Shore hardness jacket 90 ± 5 Shore A Freedom from ingredients (jacket) lead-free, carmium-free, CFC-free, halogen-free, silicone-free Outer-diameter (jacket) 5,3 mm Tolerance outer diameter (sheath) ± 5 % Material wire insulation PP Amount wires 4 Outer diameter insulation 1,25 mm Outer diameter tolerance core insulation 25 % Shore hardness wire insulation 70 ± 5 Shore D Ingredient freeness wire insulation 42 Diameter of single wires 0,1 mm Conductor reassection (wire) 0,34 mm² Diameter of single wires 0,1 mm Conductor vive Suranded copper wire, bare Conductor (wire) 0,34 mm² Material conductor wire Suranded copper wire, bare Conductor (ype (wire) 5 x and diass 6 Traversing distance (C+track) 5 m Q25 °C (horizontal Nominal voltage AC max 300 V Current load capacity (int. wire) 4,8 A Electrical resistance line constant wire 57 Ω/km @ 20 °C Electrical resistance line constant wire <th< td=""><td>Cable weigth</td><td>50,6 g/m</td></th<>	Cable weigth	50,6 g/m
Shore hardness jacket 90 ± 5 Shore A Freedom from ingredients (jacket) lead*free, cadmium free, CFC-free, halogen-free, silicone-free Under-diameter (jacket) ± 5 % Material wire insulation PP Amount wires 4 Outer diameter insulation 1,25 mm Outer diameter tolerance core insulation 2 5 % Shore hardness wire insulation 70 ± 5 Shore D Ingredient freeness wire insulation 1,25 mm Under diameter tolerance core insulation 2 ± 5 Shore D Ingredient freeness wire insulation 19 ± 5 Shore D Ingredient freeness wire insulation 19 ± 5 Shore D Ingredient freeness wire insulation 19 ± 5 Shore D Ingredient freeness wire insulation 20 ± 3 Shore P Ingredient freeness wire insulation 20 ± 3 Shore P Ingredient freeness wire insulation 19 ± 5 Shore D Ingredient freeness wire insulation 20 ± 3 Shore P Ingredient freeness wire insulation 20 ± 3 Shore P Ingredient freeness wire insulation 20 ± 3 Shore P Ingredient freeness wire insulation 20 ± 3 Shore P Ingredient freeness	Material jacket	PUR
Outer-diameter (jacket) 5.3 mm Tolerance outer cliameter (sheath) ± 5 % Material wire insulation PP Amount wires 4 Outer diameter insulation 1.25 mm Outer diameter insulation 1.5 % Shore hardness wire insulation 70 ± 5 Shore D Ingredient freeness wire insulation lead-free, cadmium-free, CFC-free, halogen-free, silicone-free Amount strands (wire) 42 Diameter of single wires 0,1 mm Conductor rossescion (wire) 0,34 mm² Material conductor wire Stranded copper wire, bare Conductor type (wire) stranded copper wire, bare Traversing distance (C-track) 5 m @ 25 °C horizontal Nominal voltage AC max. 300 V Current load capacity fistandard) 10 DIN VDE 0298-4 Current load capacity min. wire 4,8 A Electrical resistance line constant wire 57 Ω/km @ 20 °C AC withstand voltage (wire - wire) 2 kV @ 60 s Power frequency withstand voltage (wire - shield) 2 kV @ 60 s Min. operating temperature (fixed) 80 °C / 90 °C @ 10000 h Operation		90 ± 5 Shore A
Outer-diameter (jacket) 5.3 mm Tolerance outer cliameter (sheath) ± 5 % Material wire insulation PP Amount wires 4 Outer diameter insulation 1.25 mm Outer diameter insulation 1.5 % Shore hardness wire insulation 70 ± 5 Shore D Ingredient freeness wire insulation lead-free, cadmium-free, CFC-free, halogen-free, silicone-free Amount strands (wire) 42 Diameter of single wires 0,1 mm Conductor rossescion (wire) 0,34 mm² Material conductor wire Stranded copper wire, bare Conductor type (wire) stranded copper wire, bare Traversing distance (C-track) 5 m @ 25 °C horizontal Nominal voltage AC max. 300 V Current load capacity fistandard) 10 DIN VDE 0298-4 Current load capacity min. wire 4,8 A Electrical resistance line constant wire 57 Ω/km @ 20 °C AC withstand voltage (wire - wire) 2 kV @ 60 s Power frequency withstand voltage (wire - shield) 2 kV @ 60 s Min. operating temperature (fixed) 80 °C / 90 °C @ 10000 h Operation	•	lead-free, cadmium-free, CFC-free, halogen-free, silicone-free
Tolerance outer diameter (sheath) ± 5 % Material wire insulation PP Amount wires 4 Outer diameter insulation ± 5 mm Outer diameter tolerance core insulation ± 5 % Shore hardness wire insulation 70 ± 5 Shore D Ingredient freeness wire insulation lead-free, cadmium-free, CFC-free, halogen-free, silicone-free Amount strands (wire) 42 Diameter of single wires 0,1 mm Conductor crosssection (wire) 0,3 4 mm² Material conductor wire Stranded copper wire, bare Conductor type (wire) strand class 6 Traversing distance (C-track) 5 m @ 25 °C horizontal Nominal voltage AC max. 300 V Current load capacity (standard) to DIN VDE 0298-4 Current load capacity (standard) to DIN VDE 0298-4 Current load capacity (wire - wire) 2 kV @ 60 s AC withstand voltage (wire - wire) 2 kV @ 60 s Power frequency withstand voltage (wire - shield) 2 kV @ 60 s AC withstand voltage (wire - shield) 2 kV @ 60 s Min. operating temperature (static) 40 °C		
Material wire insulation PP Amount wires 4 Outer diameter insulation 1,25 mm Outer diameter tolerance core insulation ± 5 % Shore hardness wire insulation 70 ± 5 Shore D Ingredient freeness wire insulation 10 ± 5 Shore D Ingredient freeness wire insulation lead-free, cadmium-free, CFC-free, halogen-free, silicone-free Amount strands (wire) 42 Diameter of single wires 0,1 mm Conductor crosssection (wire) 0,34 mm² Material conductor wire Stranded copper wire, bare Conductor type (wire) strand class 6 Traversing distance (C-track) 5 m @ 25 °C horizontal Nominal voltage AC max. 300 V Current load capacity (standard) to DIN VDE 0298-4 Current load capacity (wire - wire) 2 kV @ 60 s Electrical resistance line constant wire 57 Qikm @ 20 °C AC withstand voltage (wire - wire) 2 kV @ 60 s No withstand voltage (wire - shield) 2 kV @ 60 s Min. operating temperature (fixed) 80 °C / 90 °C @ 100000 h Operation Operating temperature max. (dynamic) <t< td=""><td></td><td>•</td></t<>		•
Outer diameter insulation 1,25 mm Outer diameter tolerance core insulation ± 5 % Shore hardness wire insulation 70 ± 5 Shore D Ingredient freeness wire insulation lead-free, cadmium-free, CFC-free, halogen-free, silicone-free Amount strands (wire) 42 Diameter of single wires 0,1 mm Conductor crosssection (wire) 0,34 mm² Material conductor wire Stranded copper wire, bare Conductor type (wire) strand class 6 Traversing distance (C-track) 5 m @ 25 °C horizontal Nominal voltage AC max. 300 V Current load capacity (standard) to DIN VDE 0298-4 Current load capacity min. wire 4,8 A Electrical resistance line constant wire 57 Ω/km @ 20 °C AC withstand voltage (wire - wire) 2 k V @ 60 s Power frequency withstand voltage (wire - shield) 2 k V @ 60 s Max. operating temperature (fixed) 80 °C / 90 °C @ 10000 h Operation Operating temperature min. (dynamic) 25 °C Max. operating temperature min. (dynamic) 25 °C Operating temperature min. (dynamic) 25 °C Or resi		
Outer diameter tolerance core insulation ± 5 % Shore bardness wire insulation 70 ± 5 Shore D Ingredient freeness wire insulation 10 ± 3 Shore D Amount strands (wire) 42 Diameter of single wires 0,1 mm Conductor crosssection (wire) 0,34 mm² Material conductor wire Stranded copper wire, bare Conductor type (wire) strand class 6 Traversing distance (C-track) 5 m @ 25 °C horizontal Nominal voltage AC max. 300 V Current load capacity (standard) to DIN VDE 0298-4 Current load capacity (standard) to DIN VDE 0298-4 Current load capacity (wire vire) 2 kV @ 60 s AC withstand voltage (wire - shield) 2 kV @ 60 s Power frequency withstand voltage (wire - shield) 2 kV @ 60 s Min. operating temperature (static) -40 °C Max. operating temperature (fixed) 80 °C / 90 °C @ 10000 h Operation Operating temperature (min. (dynamic) 25 °C Operating temperature min. (dynamic) 25 °C Operating temperature (mixed) 80 °C / 90 °C @ 10000 h Operation Dim Em 60811-404 Good, ap	Amount wires	4
Outer diameter tolerance core insulation ± 5 % Shore bardness wire insulation 70 ± 5 Shore D Ingredient freeness wire insulation 10 ± 3 Shore D Amount strands (wire) 42 Diameter of single wires 0,1 mm Conductor crosssection (wire) 0,34 mm² Material conductor wire Stranded copper wire, bare Conductor type (wire) strand class 6 Traversing distance (C-track) 5 m @ 25 °C horizontal Nominal voltage AC max. 300 V Current load capacity (standard) to DIN VDE 0298-4 Current load capacity (standard) to DIN VDE 0298-4 Current load capacity (wire vire) 2 kV @ 60 s AC withstand voltage (wire - shield) 2 kV @ 60 s Power frequency withstand voltage (wire - shield) 2 kV @ 60 s Min. operating temperature (static) -40 °C Max. operating temperature (fixed) 80 °C / 90 °C @ 10000 h Operation Operating temperature (min. (dynamic) 25 °C Operating temperature min. (dynamic) 25 °C Operating temperature (mixed) 80 °C / 90 °C @ 10000 h Operation Dim Em 60811-404 Good, ap		
Ingredient freeness wire insulation lead-free, cadmium-free, CFC-free, halogen-free, silicone-free Amount strands (wire) 42 Diameter of single wires 0,1 mm Conductor crosssection (wire) 0,34 mm² Material conductor wire Stranded copper wire, bare Conductor type (wire) strand class 6 Traversing distance (C-track) 5 m @ 25 °C horizontal Nominal voltage AC max. 300 ∨ Current load capacity standard) to DIN VDE 0298-4 Current load capacity strander of strander	Outer diameter tolerance core insulation	± 5 %
Ingredient freeness wire insulation lead-free, cadmium-free, CFC-free, halogen-free, silicone-free Amount strands (wire) 42 Diameter of single wires 0,1 mm Conductor crosssection (wire) 0,34 mm² Material conductor wire Stranded copper wire, bare Conductor type (wire) strand class 6 Traversing distance (C-track) 5 m @ 25 °C horizontal Nominal voltage AC max. 300 ∨ Current load capacity standard) to DIN VDE 0298-4 Current load capacity strander of strander	Shore hardness wire insulation	
Amount strands (wire) 42 Diameter of single wires 0,1 mm Conductor crosssection (wire) 0,34 mm² Material conductor wire Stranded copper wire, bare Conductor type (wire) strand class 6 Traversing distance (C-track) 5 m @ 25 °C horizontal Nominal voltage AC max. 300 V Current load capacity (standard) to DIN VDE 0298-4 Current load capacity (standard) to DIN VDE 0298-4 Current load capacity (standard) 2 kV @ 60 s Electrical resistance line constant wire 57 Ω/km @ 20 °C AC withstand voltage (wire - wire) 2 kV @ 60 s Power frequency withstand voltage (wire - shield) 2 kV @ 60 s AC withstand voltage (wire - shield) 2 kV @ 60 s Max. operating temperature (static) -40 °C Max. operating temperature (static) 40 °C Max. operating temperature (mixed) 80 °C / 90 °C @ 10000 h Operation Operating temperature max. (dynamic) 2-5 °C Operating temperature max. (dynamic) 80 °C / 90 °C @ 10000 h Operation Flame resistance UL 1581 § 1100 FT2 UL 1581 § 1090 IEC 60332-2-2 chemical resistance Good, application-related testing Gasoline resistance Good, application-related testing Gasoline resistance DIN EN 60811-404 Good, application-related testing Bending radius (fixed) 5 x Outer diameter Travel speed (C-track) 5 Mio. @ 25 °C No. of torsion cycles 2 Mio. Torsion stress ± 30 °/m		
Diameter of single wires 0,1 mm Conductor crosssection (wire) 0,34 mm² Material conductor wire Stranded copper wire, bare Conductor type (wire) strand class 6 Traversing distance (C-track) 5 m @ 25 °C horizontal Nominal voltage AC max. 300 V Current load capacity (standard) to DIN VDE 0298-4 Current load capacity min. wire 4,8 A Electrical resistance line constant wire 57 Ω/km @ 20 °C AC withstand voltage (wire - wire) 2 kV @ 60 s Power frequency withstand voltage (wire - shield) 2 kV @ 60 s AG withstand voltage (wire - shield) 2 kV @ 60 s Max. operating temperature (stiked) 2 b °C Max. operating temperature (fixed) 80 °C / 90 °C @ 10000 h Operation Operating temperature (min. (dynamic) -25 °C Operating temperature max. (dynamic) 80 °C / 90 °C @ 10000 h Operation Flame resistance UL 1581 § 1100 FT2 UL 1581 § 1090 IEC 60332-2-2 Chemical resistance Good, application-related testing Gasoline resistance Good, application-related testing Gli resistance DIN EN 60811-404 Good, appli		
Conductor crosssection (wire) Material conductor wire Stranded copper wire, bare Conductor type (wire) strand class 6 Traversing distance (C-track) 5 m @ 25 °C horizontal Nominal voltage AC max. 300 V Current load capacity (standard) 10 DIN VDE 0298-4 Current load capacity (standard) 2 kV @ 60 s Power frequency withstand voltage (wire - wire) 2 kV @ 60 s AC withstand voltage (wire - shield) 2 kV @ 60 s Min. operating temperature (static) 40 °C Max. operating temperature (fixed) 80 °C / 90 °C @ 10000 h Operation Operating temperature min. (dynamic) 2 c5 °C Operating temperature max. (dynamic) 40 °C @ 10000 h Operation Flame resistance Good, application-related testing Gasoline resistance Good, application-related testing Bending radius (fixed) Bending radius (fixed) Ending radius (dynamic) 10 x Outer diameter Bending radius (dynamic) 10 x Outer diameter Flavel speed (C-track) 5 Min. @ 25 °C No. of torsion cycles ± 30 °/m		
Material conductor wire Stranded copper wire, bare Conductor type (wire) strand class 6 Traversing distance (C-track) 5 m @ 25 °C horizontal Nominal voltage AC max. 300 V Current load capacity (standard) to DIN VDE 0298-4 Current load capacity min. wire 4,8 A Electrical resistance line constant wire 57 Ω/km @ 20 °C AC withstand voltage (wire - wire) 2 kV @ 60 s Power frequency withstand voltage (wire - shield) 2 kV @ 60 s AC withstand voltage (wire - shield) 2 kV @ 60 s Min. operating temperature (static) -40 °C Max. operating temperature (fixed) 80 °C / 90 °C @ 10000 h Operation Operating temperature min. (dynamic) -25 °C Operating temperature max. (dynamic) 80 °C / 90 °C @ 10000 h Operation Flame resistance UL 1581 § 1100 FT2 UL 1581 § 1090 IEC 60332-2-2 chemical resistance Good, application-related testing Gasoline resistance DIN EN 60811-404 Good, application-related testing Bending radius (fixed) 5 × Outer diameter Bending radius (fixed) 5 × Outer diameter Bending radius (dynamic) 10 × Outer diameter Travel speed (C-track) 5 Min. @ 25 °C No. of torsion cycles 2 Min. Torsion stress ± 30 °/m		•
Conductor type (wire) strand class 6 Traversing distance (C-track) 5 m @ 25 °C horizontal Nominal voltage AC max. 300 V Current load capacity (standard) to DIN VDE 0298-4 Current load capacity min. wire 4,8 A Electrical resistance line constant wire 57 Ω/km @ 20 °C AC withstand voltage (wire - wire) 2 kV @ 60 s Power frequency withstand voltage (wire - jacket) 2 kV @ 60 s AC withstand voltage (wire - shield) 2 kV @ 60 s Min. operating temperature (static) -40 °C Max. operating temperature (fixed) 80 °C / 90 °C @ 10000 h Operation Operating temperature min. (dynamic) -25 °C Operating temperature max. (dynamic) 80 °C / 90 °C @ 10000 h Operation Flame resistance UL 1581 § 1100 FT2 UL 1581 § 1090 IEC 60332-2-2 chemical resistance Good, application-related testing Gasoline resistance Good, application-related testing Oil resistance DIN EN 60811-404 Good, application-related testing Bending radius (fixed) 5 x Outer diameter Bending radius (dynamic) 10 x Outer diameter Travel speed (C-track)		•
Traversing distance (C-track) 5 m @ 25 °C horizontal Nominal voltage AC max. 300 V Current load capacity (standard) to DIN VDE 0298-4 Current load capacity min. wire 4,8 A Electrical resistance line constant wire 57 Ω/km @ 20 °C AC withstand voltage (wire - wire) 2 kV @ 60 s Power frequency withstand voltage (wire - shield) 2 kV @ 60 s AC withstand voltage (wire - shield) 2 kV @ 60 s AC withstand voltage (wire - shield) 2 kV @ 60 s Min. operating temperature (static) -40 °C Max. operating temperature (fixed) 80 °C / 90 °C @ 10000 h Operation Operating temperature min. (dynamic) -25 °C Operating temperature max. (dynamic) 80 °C / 90 °C @ 10000 h Operation Flame resistance UL 1581 § 1100 FT2 UL 1581 § 1090 IEC 60332-2-2 chemical resistance Good, application-related testing Gasoline resistance Good, application-related testing Bending radius (fixed) 5 x Outer diameter Bending radius (fixed) 5 x Outer diameter Bending radius (dynamic) 10 x Outer diameter Travel speed (C-track) 5 Mio. @ 25 °C No. of torsion cycles 2 Mio. Torsion stress ± 30 °/m		
Nominal voltage AC max. 300 V Current load capacity (standard) to DIN VDE 0298-4 Current load capacity min. wire 4,8 A Electrical resistance line constant wire 57 Ω/km @ 20 °C AC withstand voltage (wire - wire) 2 kV @ 60 s Power frequency withstand voltage (wire - shield) 2 kV @ 60 s AC withstand voltage (wire - shield) 2 kV @ 60 s Min. operating temperature (static) -40 °C Max. operating temperature (fixed) 80 °C / 90 °C @ 10000 h Operation Operating temperature min. (dynamic) -25 °C Operating temperature max. (dynamic) 80 °C / 90 °C @ 10000 h Operation Flame resistance UL 1581 § 1100 FT2 UL 1581 § 1090 IEC 60332-2-2 chemical resistance Good, application-related testing Gasoline resistance Good, application-related testing Oil resistance DIN EN 60811-404 Good, application-related testing Bending radius (fixed) 5 x Outer diameter Bending radius (dynamic) 10 x Outer diameter Travel speed (C-track) 5 Mio. @ 25 °C No. of torsion cycles 2 Mio. Torsion stress ± 30 °/m		
Current load capacity (standard) to DIN VDE 0298-4 Current load capacity min. wire 4,8 A Electrical resistance line constant wire 57 Ω/km @ 20 °C AC withstand voltage (wire - wire) 2 kV @ 60 s Power frequency withstand voltage (wire - shield) 2 kV @ 60 s AC withstand voltage (wire - shield) 2 kV @ 60 s Min. operating temperature (static) -40 °C Max. operating temperature (fixed) 80 °C / 90 °C @ 10000 h Operation Operating temperature min. (dynamic) -25 °C Operating temperature max. (dynamic) -25 °C UL 1581 § 1100 FT2 UL 1581 § 1090 IEC 60332-2-2 chemical resistance Good, application-related testing Gasoline resistance Good, application-related testing Oil resistance DIN EN 60811-404 Good, application-related testing Bending radius (fixed) 5 x Outer diameter <t< td=""><td></td><td></td></t<>		
Current load capacity min. wire 4,8 A Electrical resistance line constant wire 57 Ω/km @ 20 °C AC withstand voltage (wire - wire) 2 kV @ 60 s Power frequency withstand voltage (wire - shield) 2 kV @ 60 s AC withstand voltage (wire - shield) 2 kV @ 60 s Min. operating temperature (static) -40 °C Max. operating temperature (fixed) 80 °C / 90 °C @ 10000 h Operation Operating temperature min. (dynamic) -25 °C Operating temperature max. (dynamic) 80 °C / 90 °C @ 10000 h Operation Flame resistance UL 1581 § 1100 FT2 UL 1581 § 1090 IEC 60332-2-2 chemical resistance Good, application-related testing Gasoline resistance Good, application-related testing Oil resistance DIN EN 60811-404 Good, application-related testing Bending radius (fixed) 5 x Outer diameter Bending radius (dynamic) 10 x Outer diameter Travel speed (C-track) 5 Mio. @ 25 °C No. of torsion cycles 2 Mio. Torsion stress ± 30 °/m		
Electrical resistance line constant wire 57 Ω/km @ 20 °C AC withstand voltage (wire - wire) 2 kV @ 60 s Power frequency withstand voltage (wire - jacket) 2 kV @ 60 s AC withstand voltage (wire - shield) 2 kV @ 60 s Min. operating temperature (static) -40 °C Max. operating temperature (fixed) 80 °C / 90 °C @ 10000 h Operation Operating temperature min. (dynamic) -25 °C Operating temperature max. (dynamic) 80 °C / 90 °C @ 10000 h Operation Flame resistance UL 1581 § 1100 FT2 UL 1581 § 1090 IEC 60332-2-2 chemical resistance Good, application-related testing Gasoline resistance DIN EN 60811-404 Good, application-related testing Bending radius (fixed) 5 x Outer diameter Bending radius (dynamic) 10 x Outer diameter Travel speed (C-track) 5 Mio. @ 25 °C No. of torsion cycles 2 Mio. Torsion stress ± 30 °/m		
AC withstand voltage (wire - wire) 2 kV @ 60 s Power frequency withstand voltage (wire - jacket) 2 kV @ 60 s AC withstand voltage (wire - shield) 2 kV @ 60 s Min. operating temperature (static) -40 °C Max. operating temperature (fixed) 80 °C / 90 °C @ 10000 h Operation Operating temperature min. (dynamic) -25 °C Operating temperature max. (dynamic) 80 °C / 90 °C @ 10000 h Operation Flame resistance UL 1581 § 1100 FT2 UL 1581 § 1090 IEC 60332-2-2 chemical resistance Good, application-related testing Gasoline resistance DIN EN 60811-404 Good, application-related testing Bending radius (fixed) 5 x Outer diameter Bending radius (dynamic) 10 x Outer diameter Travel speed (C-track) 5 Mio. @ 25 °C No. of torsion stress ± 30 °/m		,
Power frequency withstand voltage (wire - jacket) AC withstand voltage (wire - shield) 2 kV @ 60 s Min. operating temperature (static) 40 °C Max. operating temperature (fixed) 80 °C / 90 °C @ 10000 h Operation Operating temperature min. (dynamic) 25 °C Operating temperature max. (dynamic) 80 °C / 90 °C @ 10000 h Operation Flame resistance UL 1581 § 1100 FT2 UL 1581 § 1090 IEC 60332-2-2 chemical resistance Good, application-related testing Gasoline resistance Good, application-related testing Oil resistance DIN EN 60811-404 Good, application-related testing Bending radius (fixed) 5 x Outer diameter Bending radius (dynamic) 10 x Outer diameter Travel speed (C-track) 5 Mio. @ 25 °C No. of torsion cycles ± 30 °/m		-
Jacket) AC withstand voltage (wire - shield) AC voc Max. operating temperature (fixed) AC voc Max. operating temperature (fixed) AC voc		2 KV @ 60 S
Min. operating temperature (static) Max. operating temperature (fixed) 80 °C / 90 °C @ 10000 h Operation Operating temperature min. (dynamic) -25 °C Operating temperature max. (dynamic) 80 °C / 90 °C @ 10000 h Operation Flame resistance UL 1581 § 1100 FT2 UL 1581 § 1090 IEC 60332-2-2 chemical resistance Good, application-related testing Gasoline resistance Good, application-related testing Oil resistance DIN EN 60811-404 Good, application-related testing Bending radius (fixed) 5 x Outer diameter Bending radius (dynamic) 10 x Outer diameter Travel speed (C-track) 5 Mio. @ 25 °C No. of torsion cycles ± 30 °/m	jacket)	2 kV @ 60 s
Max. operating temperature (fixed) Operating temperature min. (dynamic) Operating temperature max. (dynamic) Flame resistance UL 1581 § 1100 FT2 UL 1581 § 1090 IEC 60332-2-2 chemical resistance Good, application-related testing Gasoline resistance Oil resistance DIN EN 60811-404 Good, application-related testing Bending radius (fixed) 5 x Outer diameter Bending radius (dynamic) 10 x Outer diameter Travel speed (C-track) No. of torsion cycles ± 30 °/m	AC withstand voltage (wire - shield)	2 kV @ 60 s
Operating temperature min. (dynamic) Operating temperature max. (dynamic) So °C / 90 °C @ 10000 h Operation Flame resistance UL 1581 § 1100 FT2 UL 1581 § 1090 IEC 60332-2-2 chemical resistance Good, application-related testing Gasoline resistance Good, application-related testing Oil resistance DIN EN 60811-404 Good, application-related testing Bending radius (fixed) 5 x Outer diameter Bending radius (dynamic) 10 x Outer diameter Travel speed (C-track) 5 Mio. @ 25 °C No. of torsion cycles 2 Mio. Torsion stress ± 30 °/m	Min. operating temperature (static)	-40 °C
Operating temperature max. (dynamic) 80 °C / 90 °C @ 10000 h Operation Flame resistance UL 1581 § 1100 FT2 UL 1581 § 1090 IEC 60332-2-2 chemical resistance Good, application-related testing Gasoline resistance Good, application-related testing Oil resistance DIN EN 60811-404 Good, application-related testing Bending radius (fixed) 5 x Outer diameter Bending radius (dynamic) 10 x Outer diameter Travel speed (C-track) 5 Mio. @ 25 °C No. of torsion cycles 2 Mio. Torsion stress ± 30 °/m	Max. operating temperature (fixed)	80 °C / 90 °C @ 10000 h Operation
Flame resistance UL 1581 § 1100 FT2 UL 1581 § 1090 IEC 60332-2-2 chemical resistance Good, application-related testing Gasoline resistance Good, application-related testing Oil resistance DIN EN 60811-404 Good, application-related testing Bending radius (fixed) 5 x Outer diameter Bending radius (dynamic) 10 x Outer diameter Travel speed (C-track) 5 Mio. @ 25 °C No. of torsion cycles 2 Mio. Torsion stress ± 30 °/m	Operating temperature min. (dynamic)	-25 °C
chemical resistance Good, application-related testing Gasoline resistance Good, application-related testing Oil resistance DIN EN 60811-404 Good, application-related testing Bending radius (fixed) 5 x Outer diameter Bending radius (dynamic) 10 x Outer diameter Travel speed (C-track) 5 Mio. @ 25 °C No. of torsion cycles 2 Mio. Torsion stress ± 30 °/m	Operating temperature max. (dynamic)	80 °C / 90 °C @ 10000 h Operation
Gasoline resistance Good, application-related testing Oil resistance DIN EN 60811-404 Good, application-related testing Bending radius (fixed) 5 x Outer diameter Bending radius (dynamic) 10 x Outer diameter Travel speed (C-track) 5 Mio. @ 25 °C No. of torsion cycles 2 Mio. Torsion stress ± 30 °/m	Flame resistance	UL 1581 § 1100 FT2 UL 1581 § 1090 IEC 60332-2-2
Oil resistance DIN EN 60811-404 Good, application-related testing Bending radius (fixed) 5 x Outer diameter Bending radius (dynamic) 10 x Outer diameter Travel speed (C-track) 5 Mio. @ 25 °C No. of torsion cycles 2 Mio. Torsion stress ± 30 °/m	chemical resistance	Good, application-related testing
Bending radius (fixed) 5 x Outer diameter Bending radius (dynamic) 10 x Outer diameter Travel speed (C-track) 5 Mio. @ 25 °C No. of torsion cycles 2 Mio. Torsion stress ± 30 °/m	Gasoline resistance	Good, application-related testing
Bending radius (dynamic) 10 x Outer diameter Travel speed (C-track) 5 Mio. @ 25 °C No. of torsion cycles 2 Mio. Torsion stress ± 30 °/m	Oil resistance	DIN EN 60811-404 Good, application-related testing
Travel speed (C-track) 5 Mio. @ 25 °C No. of torsion cycles 2 Mio. Torsion stress ± 30 °/m	Bending radius (fixed)	5 x Outer diameter
No. of torsion cycles 2 Mio. Torsion stress ± 30 °/m	Bending radius (dynamic)	10 x Outer diameter
Torsion stress ± 30 °/m	Travel speed (C-track)	5 Mio. @ 25 °C
	No. of torsion cycles	2 Mio.
Torsion speed 35 cycles/min	Torsion stress	± 30 °/m
	Torsion speed	35 cycles/min