


M12 male 0° A-cod. with cable shielded

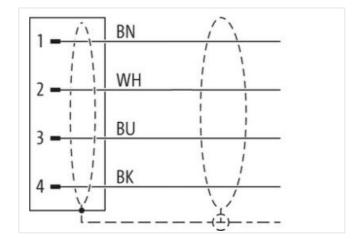
PUR 4x0.34 shielded gy UL/CSA+drag ch. 17m

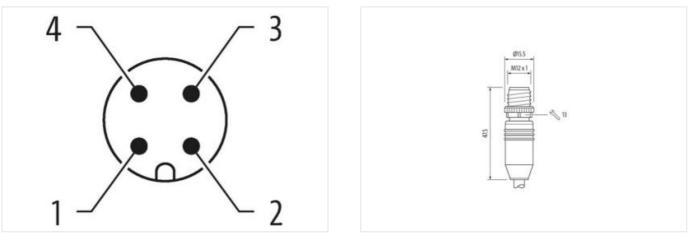
Male straight M12, 4-pole A-coded shielded Plastic housings with good resistance against chemicals and oils. The resistance to aggressive media should be individually tested for your application. Further details on request. Further cable lengths on request.

Link to Product

Illustration







Product may differ from Image



Cable length

Side 1

Tightening torque

The information in this Product-PDF has been compiled with the utmost care. Liability for the correctness completeness and topicality of the information is restricted to gross negligence. Version: 2024-05-09

17 m

0,6 Nm



Mounting method	inserted, screwed
Coating contact	gold plated
Family construction form	M12
Thread	M12 x 1
Coding	Α
Material contact	Copper alloy
Material	PUR
No. of poles	4
Width across flats	SW13
Degree of protection (EN IEC 60529)	IP65, IP66K, IP67
Side 2	
Stripping length (jacket)	20 mm
Coating contact	gold plated
Commercial data	and hundred
ECLASS-6.0	07070010
ECLASS-6.1	27279218
	27279218
ECLASS-7.0 ECLASS-8.0	27279218
	27279218
ECLASS-9.0	27060311
ECLASS-10.1 ECLASS-11.1	27060311
	27060311
ECLASS-12.0	27060311
ETIM-5.0	EC001855
customs tariff number	85444290
GTIN	4048879532426
Packaging unit	1
Electrical data Supply	
Operating voltage AC max.	60 V
Operating voltage DC max.	60 V
Operating voltage AC (UL-listed)	30 V
Operating voltage DC (UL-listed)	30 V
Current operating per contact max.	4 A
Diagnostics	
Status indication LED	no
Installation Connection	
Stripping length (jacket)	20 mm
Mounting set	M12 x 1
Device protection Electrical	
Additional condition protection degree	inserted, screwed
Pollution Degree	3
Rated surge voltage	1,5 kV
Material group (IEC 60664-1)	
Mechanical data Material data	
Coating locking	Nickeled
Coating of fitting	nickel plated
Locking material	Zinc die-casting
Material screw connection	Zinc die-casting
Mechanical data Mounting data	
· · ·	inserted screwed Shaking protection
Mounting method	inserted, screwed, Shaking protection
Environmental characteristics Climati	C

The information in this Product-PDF has been compiled with the utmost care. Liability for the correctness completeness and topicality of the information is restricted to gross negligence. Version: 2024-05-09



Additional condition temperature range depending on cable quality Important installation noise Variant the connectors by suitable measures from mechanical backs, e.g. by the usage of cable files. Note on star refer Protect the connectors by suitable measures from mechanical backs, e.g. by the usage of cable files. Note on star refer DNE No for 76-2010 (M12) Installation Construction DNE No for 76-2010 (M12) Installation Construction 241 Cable Interficience QHIN Cable Interficience Query Train of Casle Interficience Cable Interficince Casle Interficience Query Train of	Operating temperature min.	-25 °C
Important installation noise Protect the connectors by suitable measures from mechanical loads, e.g. by the usage of cable fee. Note on bonding radius Attention: Connectors by suitable measures from mechanical loads, e.g. by the usage of cable fee. Conformity Conformity Product standard DIN EN 61076 2-101 (M12) Installation (Cable Cable dendification Cable dendification 241 Cable dendification 0/Disis Amount stranding 1 Stranding 0/Disis Amount stranding 1 Cable stranding (covenage) 80 % Cable stranding (covenage) 80 % Banding Fleece. Fol Write attragement brown. Black, blue, white Traversing distance (Crarke) S0 & g/m Material jackit 0.9 & S Shore hardness jackit 9.1 & S % Cardeat real (cable) 5.3 m Cardeat real (cable) 5.3 fm Cardeat real (cable) <	Operating temperature max.	85 °C
Note on strain relief Protect the connectors by suitable measures from mechanical loads, e.g. by the usage of cable ites. Note on bencing radius Extension: Observe the permissible bending fortas. Contermity Product standard Product standard Description of second bending fortas. Contermity Product standard Cable infeation 241 Cable of permitsion 241	Additional condition temperature range	depending on cable quality
Note on bending radius Alteroflers: Observe the parentisable bending radii when laying cables, as the IP protection class can be endangered by excessive bending forces. Contornity Products standard DN EN 61076-2-101 (M12) Installation Contornity Products standard DN EN 61076-2-101 (M12) Installation Contornity Products standard DN EN 61076-2-101 (M12) Installation Contornity Products standard Contornity Installation Contornity Products standard Contornity Installation Contornity Products standard Products standard Contornity Products standard Products standard Products standard Strandard Lines Strandard Products standard Products standard Strandard Products standard Products standard Products standard Products standard Strandard Products standard Products standard Products standard Products standard Products standard Strandard Strandard Products standard Products standard Products standard Productstandard Products standard <	Important installation notes	
Note Of the Official State An endragered by excessive bending forces.	Note on strain relief	Protect the connectors by suitable measures from mechanical loads, e.g. by the usage of cable ties.
Product standard DIN EN 61076-2-101 (M12) Installication 241 Cable identification 241 Cable identification 241 Cable identification 241 Cable identification 241 Standard UPure Apport Carification UPure Standard UPure Standard Viscos Wisted Cable shelding (coverage) 80 % Banding Piecee, Foil wire arrangement Excos Mathe Cable wight 50 % print Strandards gidstance (C-track) 5 m @ 25 °C I horizontal Cable wight 50 & 5 % print Strees functiones gidstance (C-track) Ead rese, cadmum-free, CFC free, halogen free, silicone-free Cadle wight 5 % N Material jacket PP Older diameter (bleeth) 1 5 S mm Older diameter insulation 70 5 S Sine D Tingerden I forenes wire insulation 84 % Outer diameter insulation 84 % Sine barding (idex) 3 5 % Sine barding (ide	Note on bending radius	Attention: Observe the permissible bending radii when laying cables, as the IP protection class can be
Installation (Cable Cable isopic 241 Cable isopic 3 Cable Type 3 Cable Colo gray Type of Carlitate URus Annout stranding 1 Stranding subset of Colorations Cable shielding (type) copper braid, timed Cable shielding (coverage) 80 % Banding Filecon, Foll wire arrangement boxe, blue, white Traversing distance (C-track) 5 m @ 25 °C horizontal Cable weight 50.6 g/m Material jackh PUR Shore hardness jackel 90.5 Shore A Freedom Tom Ingendents (jackh) 184 divera, cadmunt-free, CFC free, halogen-free, silicone-free Outer-diameter (jackel) 184 divera, cadmunt-free, CFC free, halogen-free, silicone-free Outer diameter (stantation PP Annout Views 4 Outer diameter (stantation 5 % Shore hardness wire insulation 12 5 % Diameter of usingle wires 11 mm Contract diameter (stolantation) 12 5 %	Conformity	
Cable identification241Cable Type3Josett ColrgrayType of CertificatecURusAmount strainding1Cable shielding (type)copper braid, tinnedCable shielding (type)copper braid, tinnedCable shielding (type)copper braid, tinnedCable shielding (coverage)80 %BandingFleece, FollTraveraing distance (C-track)5 m @ 25 °C horizontalCable shielding (coverage)50.6 grmMaterial [acket9 c 5 Shore AFreedom torm ingredients (jacket)80.7 %Material [acket9 c 5 Shore AFreedom torm ingredients (jacket)5 %Material [acket9 c 5 Shore AFreedom torm ingredients (jacket)5 %Outer diameter (facket)5 %Cable anisation1.25 mmOuter diameter (facket)5 %Shore hardness wire insulation7 c 5 Shore DOuter diameter insulation7 c 5 Shore DDiameter digite wires0.1 mmConductor rops wires insulation7 c 5 Shore DDiameter digite wires0.1 mmConductor rops wires insulation1.24 mm ² Conductor rops (jacket)5 7.0 km ² Material conductor wire5 7.0 km ² Conductor rops (jackator)1.0 INIV DE 028-4Corrient col capacity (fandard)1.0 INIV DE 028-4Corrent tool capacity (fandard)2 kV @ 60 sCorrent tool capacity (fandard)2 kV @ 60 sCorrent tool capacity (fandard)2 kV @ 60 s <td>Product standard</td> <td>DIN EN 61076-2-101 (M12)</td>	Product standard	DIN EN 61076-2-101 (M12)
Cable identification241Cable Type3Josett ColrgrayType of CertificatecURusAmount strainding1Cable shielding (type)copper braid, tinnedCable shielding (type)copper braid, tinnedCable shielding (type)copper braid, tinnedCable shielding (coverage)80 %BandingFleece, FollTraveraing distance (C-track)5 m @ 25 °C horizontalCable shielding (coverage)50.6 grmMaterial [acket9 c 5 Shore AFreedom torm ingredients (jacket)80.7 %Material [acket9 c 5 Shore AFreedom torm ingredients (jacket)5 %Material [acket9 c 5 Shore AFreedom torm ingredients (jacket)5 %Outer diameter (facket)5 %Cable anisation1.25 mmOuter diameter (facket)5 %Shore hardness wire insulation7 c 5 Shore DOuter diameter insulation7 c 5 Shore DDiameter digite wires0.1 mmConductor rops wires insulation7 c 5 Shore DDiameter digite wires0.1 mmConductor rops wires insulation1.24 mm ² Conductor rops (jacket)5 7.0 km ² Material conductor wire5 7.0 km ² Conductor rops (jackator)1.0 INIV DE 028-4Corrient col capacity (fandard)1.0 INIV DE 028-4Corrent tool capacity (fandard)2 kV @ 60 sCorrent tool capacity (fandard)2 kV @ 60 sCorrent tool capacity (fandard)2 kV @ 60 s <td>Installation Cable</td> <td></td>	Installation Cable	
Cable Type 3 Jackel Color gray Type of Certificate UHus Amount stranding 1 Stranding 4 wires kinsted Cable shielding (coverage) 80 % Banding Fleece, Foil wire arrangement brown, black, blue, white Traversing distance (C-track) 5 m @ 25 °C horizontal Cable weight 50,6 g/m Material jacket PUR Shore hardness jacket 90 4 5 Shore A Freedom from ingredents (jacket) 5,3 m Tolerance outer diameter (factat) 5 % Material aveir insulation 1,25 mm Cable weight 5 % Material aveir insulation 1,25 mm Cuber diameter insulation 1,25 mm Cuber diameter insulation 1,25 % Shore hardness wire insulation 1,25 % Shore hardness wire insulation 1,25 % Durander for singlation 1,25 mm Cuder diameter insulation 1,25 % Shore hardness wire insulation 1,25 % Diameter of	• •	241
Jackat ColorgrayType of CertificatecURusAnount stranding1Stranding4 wires twistedCable shiding (cyoe)copper braid, linnedCable shiding (cyoenage)80 %BandingFleece, Follwire arrangementbrown, black, blue, witeTraversing distance (C-track)5 m @ 25 °C horizontalCable shiding (cyoenage)80 %Shore hardness jacket90 ± 5 Shore AFreedom from ingredients (jacket)18ad-ree, cadinum-free, CPC-free, halogen-free, silicone-freeOuter-diameter (shoath)± 5 %Material jacket90 ± 5 Shore AFreedom from ingredients (jacket)1.25 mmOuter diameter (shoath)± 5 %Material vior insulationPPAnount wices4Outer diameter insulation1.25 smrOuter diameter insulation1.25 Shore DIngredient fueneses wire insulation1.25 Shore DNormal fishand (wire)42Dater diameter insulation1.25 Shore DIngredient fueneses wire insulation1.25 Shore DIngredient fueneses wire insulation1.25 Shore DNormal strands (wire)42Dater diameter of shore add copper wire, bareConductor vippe (wire)strand class 6Outer diameter of shore add copper wire, bareConductor vippe (wire)strand class 6Conductor vippe (wire)strand class 6Conductor vippe (wire)2 kV @ 60 sCorrent dac capacity (standard)10 IN VE 0298-4Corr		
Type of Certificale cURus Amount stranding 1 Stranding 4 wires twisted Cable shielding (coverage) 80 % Banding Fleece, Foil wire arrangement brown, black, blue, white Traversing distance (C-track) 5 m @ 25 °C horizontal Cable shielding (coverage) 80 % Banding Fleece, Foil wire arrangement brown, black, blue, white Traversing distance (C-track) 5 m @ 25 °C horizontal Cable weigh 50,8 g/m Material jacket PUR Shore hardness jacket 90 ± 5 Shore A Freedom from ingrodints (jacket) 5.3 mm Tolerance outer diameter (jacket) 5.3 mm Outer diameter loanter (sheath) ± 5 % Material wire insulation PP Amount wires 4 Outer diameter tolerance core insulation ± 5 % Shore hardness wire insulation 1.25 mm Outer diameter tolerance core insulation ± 5 % Diameter tolerance ore insulation ± 5 % Diameter tolerance		
Amount stranding 1 Stranding 4 wires twisted Cable shielding (type) coppor braid, timed Cable shielding (type) 80 % Banding Fleece, Foil wire arrangement brown, black, blue, white Traversing distance (C-track) 5 m @ 25 °C horizontal Cable weight 50,8 g/m Material jackt PUF Shore hardness jackat 90 ± 5 Shore A Freedom from ingredients (jacket) lead-free, camium-free, CPC-free, halogen-free, silicone-free Outer-dimenter (jacket) ± 5 % Material jackt PUF Amount wires 4 Outer-dimenter (jacket) ± 5 % Outer diameter (sheath) ± 5 % Shore hardness wire insulation 1,25 mm Outer diameter insulation 1,25 mm Outer dinameter insulation </td <td></td> <td></td>		
Stranding 4 wires twisted Cable shielding (type) copper braid, timed Cable shielding (type) 80 % Banding Fleece, Foll wire arrangement brown, black, blue, white Traversing distance (C+rack) 5 m & 26 % C horizontal Cable weigth 50.6 g/m Material jacket PUF Shore hardness jackt 90 ± 5 Shore A Freedom from ingredients (jacket) lead free, cadmium free, CFC free, halogen free, silicone-free Outer-diameter (jacket) 5.3 mm Tolerance outer diameter (sheath) ± 5 % Material wire insulation PP Amount wires 4 Outer diameter insulation 1.25 mm Outer diameter insulatin 1.40 mc		1
Cable shielding (type) copper braid, linned Cable shielding (coverage) 80 % Banding Fleese, Fol wire arrangement brown, black, blue, white Traversing distance (Ctrack) 5 m @ 25 °C1 (horizontal Cable weight 60.6 g/m Material jacket PUR Shore hardness jacket 90.5 Shore A Freedom from ingredients (jacket) 5.3 mm Outer-diameter (jacket) 5.3 mm Tolerance outure diameter (sheath) 1.5 % Material wire insulation PP Anount wires 4 Outer diameter (solectin) 1.5 % Shore hardness wire insulation 1.25 mm Outer diameter resultation 1.25 mm Outer diameter trousletion 1.5 % Shore hardness wire insulation 1.25 mm Caduct rareace core insulation 1.25 mm Conduct rareace wire insulation 1.43 % Shore hardness wire insulation 1.43 mm² Conductor troe seasection (wire) 0.34 mm² Conductor troe (wire) Stranded copaper wire, bare		4 wires twisted
Cable shielding (coverage) 80 % Banding Fleece, Foll wire arrangement brown, black, blue, while Traversing distance (C-track) 5 m @ 25 °C horizontal Cable weight 50.5 g/m Material jacket PUR Shore hardness jacket 90 ± 5 Shore A Freedom from ingredients (jacket) lead-tree, cadmium-tree, CFC-tree, halogen-free, silicone-free Outer diameter (jacket) 5,3 mm Tolerance outer diameter (sleater) 5,5 % Material wire insulation PP Amount wires 4 Outer diameter (larket) 1.25 mm Outer diameter tolerance core insulation 1.25 mm Outer diameter insulation 1.25 mm Outer diameter (sleave) 0.34 mm ² Material conductor wire Standed copper wire, Dare Canductor rowsection (wire) 0.34 mm ² Material conductor wire Standed copper wire, Dare Conductor type (wire) stand class 6 Nominal voltage AC max. 300 V Current load capacity min. wire 4.8 A Electrical resistance<		copper braid, tinned
Banding Fleece, Foll wire arrangement brown, black, blue, while Traversing distance (C-track) 5 m (£ 25 °C horizontal Cable weight 50.6 g/m Material jacket PUR Shore hardness jacket 90 ± 5 Shore A Freedom from ingredients (jacket) lead-tee, cadmium-free, CFC-tree, halogen-free, silicone-free Outer-diameter (jacket) lead-tee, cadmium-free, CFC-tree, halogen-free, silicone-free Outer-diameter (jacket) 5.3 mm Tolerance outer diameter (sheath) 1.5 % Material wire insulation PP Amount wires 4 Outer-diameter trauslation 1.25 mn Outer diameter insulation 1.25 mn Outer diameter insulation 1.25 % Shore hardness wire insulation 1.25 mn Outer diameter insulation 1.25 % Shore hardness wire insulation 1.25 mc Dimperiod single wires 0.1 mm Conductor type (wire) 0.34 mm ² Diameter of single wires 0.1 mm Conductor type (wire) Strand class 6 Nominal voltage	Cable shielding (coverage)	
wire arrangement brown, black, blue, while Traversing distance (C-track) 5 m @ 25 °C horizontal Cable weight 50,6 g/m Material jacket PUR Shore hardness jacket 90 ± 5 Shore A Freedom from ingredients (jacket) tead-tree, cadmium-free, CFC-free, halogen-free, silicone-free Outer-diameter (jacket) 5.3 mm Tolerance outer diameter (sheath) ± 5 % Material jack PP Amount wires 4 Outer diameter insulation PP Amount wires 4 Outer diameter insulation 1.25 mm Outer diameter isolation 1.25 mm Outer diameter isolation 1.25 mm Outer diameter isolation 1.25 mm Outer diameter site isolation 7.0 ± 5 % Shore hardness wire insulation 7.0 ± 5 % Shore hardness wire insulation 7.0 ± 5 % Shore bardness wire insulation 1.25 mm Outer diameter isolation 1.25 mm Outer diameter isolation 1.25 mm Outer diameter of single wires 0,1 mm <t< td=""><td></td><td></td></t<>		
Traversing distance (C-track) 5 m @ 25 °C horizontal Cable weight 50.6 g/m Material jacket PUR Shore hardness jacket 90 ± 5 Shore A Freedom from ingredients (jacket) lead-free, cadmium-free, CFC-free, halogen-free, silicone-free Outer-diameter (jacket) 5.3 mm Tolerance outer diameter (sheath) ± 5 % Material wire insulation PP Amount wires 4 Outer diameter risulation 1.25 mm Outer diameter risulation 7.0 ± 5 Shore D Ingredient freeness wire insulation 7.0 ± 5 Shore D Ingredient freeness wire insulation 1.25 mm Conductor or sussection (wire) 0.34 mm² Conductor rosssection (wire) 0.34 mm² Conductor type (wire) strandel copper wire, bare Conductor type (wire) strand class 6 Nominal voltage AC max. 300 V Current load capacity (standard) to DIN VDE 0298.4 Current load capacity (standard) to DIN VDE 0298.4 Current load capacity (standard) to DIN VDE 0298.4 Current load capacity (standard)		
Cable weigh 50.6 g/m Material jacket PUR Shore hardness jacket 90 ± 5 Shore A Freedom from ingredients (jacket) lead-free, cadmium-free, CFC-free, halogen-free, silicone-free Outer-diameter (jacket) 5,3 mm Tolerance outer diameter (sheath) ± 5 % Material wire insulation PP Amount wires 4 Outer diameter resolution ± 5 % Shore hardness wire insulation 125 mm Outer diameter lolerance core insulation ± 5 % Shore hardness wire insulation 10 ± 5 % Diameter of single wires 0,1 mm Conductor coresesterion (wire) 0,34 mm² Material conductor wire Stranded copper wire, bare Conductor type (wire) strand class 6 Nominal voltage AC max. 300 V Current load capacity (standard) to DIN VDE 0298-4 Current load capacity (wire) 2 kV @ 60 s Ac withstand voltage (wire - shield) 2 kV @ 60 s Power frequency withstand voltage (wire - shield) 2 kV @ 60 s Ac withstand voltage (wire - shield) 2 kV @ 60 s	-	
Material jacket PUR Shore hardness jacket 90 ± 5 Shore A Freedom from ingredients (jacket) lead-free, cadmium-free, CFC-free, halogen-free, silicone-free Outer-diameter (jacket) 5.3 mm Tolerance outer diameter (sheath) ± 5 % Material wire insulation PP Amount wires 4 Outer diameter insulation 1.25 mm Outer diameter tolerance core insulation ± 5 % Shore hardness wire insulation 70 ± 5 Shore D Ingredient freeness wire insulation 1.25 mm Amount strands (wire) 42 Diameter of single wires 0,1 mm Conductor crossescion (wire) 0.34 mm ² Material conductor wire Strande coper wire, bare Conductor type (wire) strand class 6 Nominal voltage AC max. 300 V Current load capacity (standard) to DIN VDE 0298-4 Current load capacity (min wire 4.8 A Power frequency withstand voltage (wire - wire) 2 kV @ 60 s Power frequency withstand voltage (wire - shield) 2 kV @ 60 s Ac withstand voltage (wire - shield)	3 ()	
Shore hardness jacket 90 ± 5 Shore A Freedom from ingredients (jacket) lead-free, cadmium-free, CFC-free, halogen-free, silicone-free Outer-diameter (jacket) 5.3 mm Tolerance outer diameter (sheath) ± 5 % Material wire insulation PP Amount wires 4 Outer diameter rolerance core insulation 1.25 mm Outer diameter tolerance core insulation 1.5 % Shore hardness wire insulation 70 ± 5 Shore D Ingredient freeness wire insulation lead-free, cadmium-free, CFC-free, halogen-free, silicone-free Amount strands (wire) 42 Diameter of single wires 0,1 mm Conductor rorssection (wire) 0,34 mm² Material conductor wire Stranded copper wire, bare Conductor type (wire) strande class 6 Nominal voltage AC max. 300 V Current load capacity (standard) to DIN VDE 0298-4 Current load capacity (standard) to DIN VDE 0298-4 Current load capacity (wire - wire) 2 kV @ 60 s Power frequency withstand voltage (wire - wire) 2 kV @ 60 s Ac withstand voltage (wire - wire) <t< td=""><td></td><td></td></t<>		
Freedom from ingredients (jacket) lead-free, cadmium-free, CFC-free, halogen-free, silicone-free Outer-diameter (jacket) 5.3 mm Tolerance outer diameter (sheath) ± 5 % Material wire insulation PP Amount wires 4 Outer diameter lolerance core insulation 1,25 mm Outer diameter tolerance core insulation 1,25 mm Outer diameter tolerance core insulation 10 ± 5 % Shore hardness wire insulation 70 ± 5 Shore D Ingredient freeness wire insulation 124 mm Amount wires 42 Diameter of single wires 0,14 mm Conductor crossection (wire) 0,34 mm ² Material conductor wire Stranded cooper wire, bare Conductor type (wire) strand class 6 Nominal voltage AC max. 300 V Current load capacity min. wire 4.8 A Electrical resistance line constant wire 57 Ω/km @ 20 °C AC withstand voltage (wire - wire) 2 kV @ 60 s Power frequency withstand voltage (wire - jacket) 2 kV @ 60 s Min. operating temperature (inc, dynamic) 80 °C / 90 °C @ 10000 h Operation Operating temperature (inc, dynamic) <t< td=""><td></td><td></td></t<>		
Outer-diameter (jacket) 5.3 mm Tolerance outer diameter (sheath) ± 5 % Material wire insulation PP Arnount wires 4 Outer diameter insulation 1.25 mm Outer diameter insulation ± 5 % Shore hardness wire insulation 1.25 mm Outer diameter tolerance core insulation ± 5 % Shore hardness wire insulation 70 ± 5 Shore D Ingredient freeness wire insulation lead-free, cadmium-free, CFC-free, halogen-free, silicone-free Amount strands (wire) 42 Diameter of single wires 0.1 mm Conductor cossesction (wire) 0.34 mm² Material conductor wire Stranded copper wire, bare Conductor type (wire) strand class 6 Nominal voltage AC max. 300 V Current load capacity (standard) to DIN VDE 0298-4 Current load capacity (wine wire) 2 kV @ 60 s Power frequency withstand voltage (wire - jacket) 2 kV @ 60 s AC withstand voltage (wire - shield) 2 kV @ 60 s Min. operating temperature (staic) 40 °C Max. operating temperature (staic) </td <td></td> <td></td>		
Tolerance outer diameter (sheath) ± 5 % Material wire insulation PP Amount wires 4 Outer diameter insulation 1,25 mm Outer diameter tolerance core insulation ± 5 % Shore hardness wire insulation 70 ± 5 Shore D Ingredient freeness wire insulation lead-free, cadmium-free, CFC-free, halogen-free, silicone-free Amount strands (wire) 42 Diameter of single wires 0,1 mm Conductor crossesection (wire) 0.34 mm² Material conductor wire Stranded copper wire, bare Conductor torsesection (wire) strand class 6 Nominal voltage AC max. 300 V Current load capacity (standard) to DIN VDE 0298-4 Curent load capacity (standard) <t< td=""><td></td><td></td></t<>		
Material wire insulation PP Amount wires 4 Outer diameter insulation 1,25 mm Outer diameter tolerance core insulation ± 5 % Shore hardness wire insulation 70 ± 5 Shore D Ingredient freeness wire insulation lead-free, cadmium-free, CFC-free, halogen-free, silicone-free Amount strands (wire) 42 Diameter of single wires 0,1 mm Conduct type (wire) 0,34 mm² Material conductor wire Stranded copper wire, bare Conduct type (wire) strande copper wire, bare Conduct type (wire) strandel case 6 Nominal voltage AC max. 300 V Current load capacity (standard) to DIN VDE 0298-4 Current load capacity min. wire 4,8 A Electrical resistance line constant wire 57 k/m @ 20 °C AC withstand voltage (wire - wire) 2 k/ W @ 60 s Power frequency withstand voltage (wire - shield) 2 k/ W @ 60 s Min. operating temperature (statc) -40 °C Max. operating temperature (statc) -40 °C Max. operating temperature (statc) -25 °C Operatin		·
Amount wires4Outer diameter insulation1,25 mmOuter diameter insulation± 5 %Shore hardness wire insulation70 ± 5 Shore DIngredient freeness wire insulationlead-free, cadmium-free, CFC-free, halogen-free, silicone-freeAmount strands (wire)42Diameter of single wires0,1 mmConductor rosssection (wire)0,34 mm²Material conductor wireStranded copper wire, bareConductor type (wire)strand class 6Nominal voltage AC max.300 VCurrent load capacity (standard)to DIN VDE 0298-4Current load capacity (standard)to DIN VDE 0298-4Current load capacity wire4,8 AElectrical resistance line constant wire57 Ω/km @ 20 °CAC withstand voltage (wire - wire)2 kV @ 60 sPower frequency withstand voltage (wire - shield)2 kV @ 60 sMat. operating temperature (static)-40 °CMax. operating temperature (fixed)80 °C / 90 °C @ 10000 h OperationOperating temperature min. (dynamic)-25 °COperating temperature max. (dynamic)80 °C / 90 °C @ 10000 h OperationFlame resistanceGood, application-related testing		
Outer diameter tolerance core insulation ± 5 % Shore hardness wire insulation 70 ± 5 Shore D Ingredient freeness wire insulation lead-free, cadmium-free, CFC-free, halogen-free, silicone-free Amount strands (wire) 42 Diameter of single wires 0,1 mm Conductor crosssection (wire) 0,34 mm² Material conductor wire Stranded copper wire, bare Conductor type (wire) strand class 6 Nominal voltage AC max. 300 V Current load capacity (standard) to DIN VDE 0298-4 Current load capacity (standard) to DIN VDE 0298-4 Current load capacity (wire - wire) 2 kV @ 60 s Power frequency withstand voltage (wire - iacket) 2 kV @ 60 s AC withstand voltage (wire - shield) 2 kV @ 60 s Max. operating temperature (fixed) 80 °C / 90 °C @ 10000 h Operation Operating temperature (fixed) 80 °C / 90 °C @ 10000 h Operation Operating temperature max. (dynamic) -25 °C Operating temperature max. (dynamic) -25 °C Operating temperature max. (dynamic) 80 °C / 90 °C @ 10000 h Operation Flame resistance UL 1581 § 1100 FT2 U	Amount wires	4
Outer diameter tolerance core insulation ± 5 % Shore hardness wire insulation 70 ± 5 Shore D Ingredient freeness wire insulation lead-free, cadmium-free, CFC-free, halogen-free, silicone-free Amount strands (wire) 42 Diameter of single wires 0,1 mm Conductor crosssection (wire) 0,34 mm² Material conductor wire Stranded copper wire, bare Conductor type (wire) strand class 6 Nominal voltage AC max. 300 V Current load capacity (standard) to DIN VDE 0298-4 Current load capacity (standard) to DIN VDE 0298-4 Current load capacity (wire - wire) 2 kV @ 60 s Power frequency withstand voltage (wire - iacket) 2 kV @ 60 s AC withstand voltage (wire - shield) 2 kV @ 60 s Max. operating temperature (fixed) 80 °C / 90 °C @ 10000 h Operation Operating temperature (fixed) 80 °C / 90 °C @ 10000 h Operation Operating temperature max. (dynamic) -25 °C Operating temperature max. (dynamic) -25 °C Operating temperature max. (dynamic) 80 °C / 90 °C @ 10000 h Operation Flame resistance UL 1581 § 1100 FT2 U	Outer diameter insulation	1.25 mm
Ingredient freeness wire insulationlead-free, cadmium-free, CFC-free, halogen-free, silicone-freeAmount strands (wire)42Diameter of single wires0,1 mmConductor crosssection (wire)0,34 mm²Material conductor wireStranded copper wire, bareConductor type (wire)strand class 6Nominal voltage AC max.300 VCurrent load capacity (standard)to DIN VDE 0298-4Current load capacity (standard)to DIN VDE 0298-4Current load capacity win- wire4,8 AElectrical resistance line constant wire57 Ω/km @ 20 °CAC withstand voltage (wire - wire)2 kV @ 60 sPower frequency withstand voltage (wire - jacket)2 kV @ 60 sAC withstand voltage (wire - shield)2 kV @ 60 sMin. operating temperature (static)-40 °CMax. operating temperature (ixed)80 °C / 90 °C @ 10000 h OperationOperating temperature max. (dynamic)-25 °COperating temperatu	Outer diameter tolerance core insulation	
Amount strands (wire)42Diameter of single wires0,1 mmConductor crosssection (wire)0,34 mm²Material conductor wireStranded copper wire, bareConductor type (wire)strand class 6Nominal voltage AC max.300 VCurrent load capacity (standard)to DIN VDE 0298-4Current load capacity (standard)to DIN VDE 0298-4Current load capacity (wire - wire)2 KV @ 60 sPower frequency withstand voltage (wire - wire)2 kV @ 60 sPower frequency withstand voltage (wire - jacket)2 kV @ 60 sAC withstand voltage (wire - shield)2 kV @ 60 sMax. operating temperature (fixed)80 °C / 90 °C @ 10000 h OperationOperating temperature min. (dynamic)-25 °COperating temperature max. (dynamic)80 °C / 90 °C @ 10000 h OperationFlame resistanceUL 1581 § 1100 FT2 UL 1581 § 1090 IEC 60332-2-2chemical resistanceGood, application-related testing	Shore hardness wire insulation	70 ± 5 Shore D
Amount strands (wire)42Diameter of single wires0,1 mmConductor crosssection (wire)0,34 mm²Material conductor wireStranded copper wire, bareConductor type (wire)strand class 6Nominal voltage AC max.300 VCurrent load capacity (standard)to DIN VDE 0298-4Current load capacity (standard)to DIN VDE 0298-4Current load capacity (wire - wire)2 KV @ 60 sPower frequency withstand voltage (wire - wire)2 kV @ 60 sPower frequency withstand voltage (wire - jacket)2 kV @ 60 sAC withstand voltage (wire - shield)2 kV @ 60 sMax. operating temperature (fixed)80 °C / 90 °C @ 10000 h OperationOperating temperature min. (dynamic)-25 °COperating temperature max. (dynamic)80 °C / 90 °C @ 10000 h OperationFlame resistanceUL 1581 § 1100 FT2 UL 1581 § 1090 IEC 60332-2-2chemical resistanceGood, application-related testing	Ingredient freeness wire insulation	lead-free, cadmium-free, CFC-free, halogen-free, silicone-free
Diameter of single wires0,1 mmConductor crosssection (wire)0,34 mm²Material conductor wireStranded copper wire, bareConductor type (wire)strand class 6Nominal voltage AC max.300 VCurrent load capacity (standard)to DIN VDE 0298-4Current load capacity (standard)to DIN VDE 0298-4Current load capacity (wire - wire)2 kV @ 60 sElectrical resistance line constant wire57 Ω/km @ 20 °CAC withstand voltage (wire - wire)2 kV @ 60 sPower frequency withstand voltage (wire - jacket)2 kV @ 60 sAC withstand voltage (wire - shield)2 kV @ 60 sMin. operating temperature (static)-40 °CMax. operating temperature (fixed)80 °C / 90 °C @ 10000 h OperationOperating temperature min. (dynamic)-25 °COperating temperature max. (dynamic)80 °C / 90 °C @ 10000 h OperationFlame resistanceUL 1581 § 1100 FT2 UL 1581 § 1090 IEC 60332-2-2chemical resistanceGood, application-related testing	-	
Conductor cross0,34 mm²Material conductor wireStranded copper wire, bareConductor type (wire)strand class 6Nominal voltage AC max.300 VCurrent load capacity (standard)to DIN VDE 0298-4Current load capacity (standard)to DIN VDE 0298-4Current load capacity (standard)57 Ω/km @ 20 °CAC withstand voltage (wire - wire)2 kV @ 60 sPower frequency withstand voltage (wire - jacket)2 kV @ 60 sAC withstand voltage (wire - shield)2 kV @ 60 sMax. operating temperature (static)-40 °CMax. operating temperature (fixed)80 °C / 90 °C @ 10000 h OperationOperating temperature min. (dynamic)-25 °COperating temperature max. (dynamic)80 °C / 90 °C @ 10000 h OperationFlame resistanceUL 1581 § 1100 FT2 UL 1581 § 1090 IEC 60332-2-2chemical resistanceGood, application-related testing	. ,	0.1 mm
Material conductor wireStranded copper wire, bareConductor type (wire)strand class 6Nominal voltage AC max.300 VCurrent load capacity (standard)to DIN VDE 0298-4Current load capacity (standard)to DIN VDE 0298-4Current load capacity min. wire4,8 AElectrical resistance line constant wire57 Ω/km @ 20 °CAC withstand voltage (wire - wire)2 kV @ 60 sPower frequency withstand voltage (wire - jacket)2 kV @ 60 sAC withstand voltage (wire - shield)2 kV @ 60 sMax. operating temperature (static)-40 °CMax. operating temperature (fixed)80 °C / 90 °C @ 10000 h OperationOperating temperature min. (dynamic)-25 °COperating temperature max. (dynamic)80 °C / 90 °C @ 10000 h OperationFlame resistanceUL 1581 § 1100 FT2 UL 1581 § 1090 IEC 60332-2-2chemical resistanceGood, application-related testing	-	0.34 mm ²
Conductor type (wire)strand class 6Nominal voltage AC max.300 VCurrent load capacity (standard)to DIN VDE 0298-4Current load capacity (standard)to DIN VDE 0298-4Current load capacity min. wire4,8 AElectrical resistance line constant wire57 Ω/km @ 20 °CAC withstand voltage (wire - wire)2 kV @ 60 sPower frequency withstand voltage (wire - jacket)2 kV @ 60 sAC withstand voltage (wire - shield)2 kV @ 60 sMin. operating temperature (static)-40 °CMax. operating temperature (fixed)80 °C / 90 °C @ 10000 h OperationOperating temperature min. (dynamic)-25 °COperating temperature max. (dynamic)80 °C / 90 °C @ 10000 h OperationFlame resistanceUL 1581 § 1100 FT2 UL 1581 § 1090 IEC 60332-2-2chemical resistanceGood, application-related testing	. ,	·
Nominal voltage AC max.300 VCurrent load capacity (standard)to DIN VDE 0298-4Current load capacity min. wire4,8 AElectrical resistance line constant wire57 Ω/km @ 20 °CAC withstand voltage (wire - wire)2 kV @ 60 sPower frequency withstand voltage (wire - jacket)2 kV @ 60 sAC withstand voltage (wire - shield)2 kV @ 60 sAC withstand voltage (wire - shield)2 kV @ 60 sMin. operating temperature (static)-40 °CMax. operating temperature (fixed)80 °C / 90 °C @ 10000 h OperationOperating temperature min. (dynamic)-25 °COperating temperature max. (dynamic)80 °C / 90 °C @ 10000 h OperationFlame resistanceUL 1581 § 1100 FT2 UL 1581 § 1090 IEC 60332-2-2chemical resistanceGood, application-related testing		
Current load capacity (standard)to DIN VDE 0298-4Current load capacity min. wire4,8 AElectrical resistance line constant wire57 Ω/km @ 20 °CAC withstand voltage (wire - wire)2 kV @ 60 sPower frequency withstand voltage (wire - jacket)2 kV @ 60 sAC withstand voltage (wire - shield)2 kV @ 60 sAC withstand voltage (wire - shield)2 kV @ 60 sMin. operating temperature (static)-40 °CMax. operating temperature (fixed)80 °C / 90 °C @ 10000 h OperationOperating temperature min. (dynamic)-25 °COperating temperature max. (dynamic)80 °C / 90 °C @ 10000 h OperationFlame resistanceUL 1581 § 1100 FT2 UL 1581 § 1090 IEC 60332-2-2chemical resistanceGood, application-related testing		300 V
Current load capacity min. wire4,8 AElectrical resistance line constant wire57 Ω/km @ 20 °CAC withstand voltage (wire - wire)2 kV @ 60 sPower frequency withstand voltage (wire - jacket)2 kV @ 60 sAC withstand voltage (wire - shield)2 kV @ 60 sAC withstand voltage (wire - shield)2 kV @ 60 sMin. operating temperature (static)-40 °CMax. operating temperature (fixed)80 °C / 90 °C @ 10000 h OperationOperating temperature min. (dynamic)-25 °COperating temperature max. (dynamic)80 °C / 90 °C @ 10000 h OperationFlame resistanceUL 1581 § 1100 FT2 UL 1581 § 1090 IEC 60332-2-2chemical resistanceGood, application-related testing	Current load capacity (standard)	to DIN VDE 0298-4
Electrical resistance line constant wire57 Ω/km @ 20 °CAC withstand voltage (wire - wire)2 kV @ 60 sPower frequency withstand voltage (wire - jacket)2 kV @ 60 sAC withstand voltage (wire - shield)2 kV @ 60 sAC withstand voltage (wire - shield)2 kV @ 60 sMin. operating temperature (static)-40 °CMax. operating temperature (fixed)80 °C / 90 °C @ 10000 h OperationOperating temperature min. (dynamic)-25 °COperating temperature max. (dynamic)80 °C / 90 °C @ 10000 h OperationFlame resistanceUL 1581 § 1100 FT2 UL 1581 § 1090 IEC 60332-2-2chemical resistanceGood, application-related testing	Current load capacity min. wire	4,8 A
Power frequency withstand voltage (wire - jacket) 2 kV @ 60 s AC withstand voltage (wire - shield) 2 kV @ 60 s Min. operating temperature (static) -40 °C Max. operating temperature (fixed) 80 °C / 90 °C @ 10000 h Operation Operating temperature min. (dynamic) -25 °C Operating temperature max. (dynamic) 80 °C / 90 °C @ 10000 h Operation Flame resistance UL 1581 § 1100 FT2 UL 1581 § 1090 IEC 60332-2-2 chemical resistance Good, application-related testing	Electrical resistance line constant wire	57 Ω/km @ 20 °C
Power frequency withstand voltage (wire - jacket) 2 kV @ 60 s AC withstand voltage (wire - shield) 2 kV @ 60 s Min. operating temperature (static) -40 °C Max. operating temperature (fixed) 80 °C / 90 °C @ 10000 h Operation Operating temperature min. (dynamic) -25 °C Operating temperature max. (dynamic) 80 °C / 90 °C @ 10000 h Operation Flame resistance UL 1581 § 1100 FT2 UL 1581 § 1090 IEC 60332-2-2 chemical resistance Good, application-related testing	AC withstand voltage (wire - wire)	
Min. operating temperature (static) -40 °C Max. operating temperature (fixed) 80 °C / 90 °C @ 10000 h Operation Operating temperature min. (dynamic) -25 °C Operating temperature max. (dynamic) 80 °C / 90 °C @ 10000 h Operation Flame resistance UL 1581 § 1100 FT2 UL 1581 § 1090 IEC 60332-2-2 chemical resistance Good, application-related testing	Power frequency withstand voltage (wire - jacket)	
Max. operating temperature (fixed) 80 °C / 90 °C @ 10000 h Operation Operating temperature min. (dynamic) -25 °C Operating temperature max. (dynamic) 80 °C / 90 °C @ 10000 h Operation Flame resistance UL 1581 § 1100 FT2 UL 1581 § 1090 IEC 60332-2-2 chemical resistance Good, application-related testing	AC withstand voltage (wire - shield)	2 kV @ 60 s
Operating temperature min. (dynamic) -25 °C Operating temperature max. (dynamic) 80 °C / 90 °C @ 10000 h Operation Flame resistance UL 1581 § 1100 FT2 UL 1581 § 1090 IEC 60332-2-2 chemical resistance Good, application-related testing	Min. operating temperature (static)	-40 °C
Operating temperature max. (dynamic) 80 °C / 90 °C @ 10000 h Operation Flame resistance UL 1581 § 1100 FT2 UL 1581 § 1090 IEC 60332-2-2 chemical resistance Good, application-related testing	Max. operating temperature (fixed)	80 °C / 90 °C @ 10000 h Operation
Flame resistance UL 1581 § 1100 FT2 UL 1581 § 1090 IEC 60332-2-2 chemical resistance Good, application-related testing	Operating temperature min. (dynamic)	-25 °C
Flame resistance UL 1581 § 1100 FT2 UL 1581 § 1090 IEC 60332-2-2 chemical resistance Good, application-related testing	Operating temperature max. (dynamic)	80 °C / 90 °C @ 10000 h Operation
	Flame resistance	UL 1581 § 1100 FT2 UL 1581 § 1090 IEC 60332-2-2
Gasoline resistance Good, application-related testing	chemical resistance	Good, application-related testing
	Gasoline resistance	Good, application-related testing

The information in this Product-PDF has been compiled with the utmost care. Liability for the correctness completeness and topicality of the information is restricted to gross negligence. Version: 2024-05-09



Oil resistance	DIN EN 60811-404 Good, application-related testing
Bending radius (fixed)	5 x Outer diameter
Bending radius (dynamic)	10 x Outer diameter
Travel speed (C-track)	5 Mio. @ 25 °C
No. of torsion cycles	2 Mio.
Torsion stress	± 30 °/m
Torsion speed	35 cycles/min

The information in this Product-PDF has been compiled with the utmost care. Liability for the correctness completeness and topicality of the information is restricted to gross negligence. Version: 2024-05-09