

### M12 female 0° A-cod. screw terminal

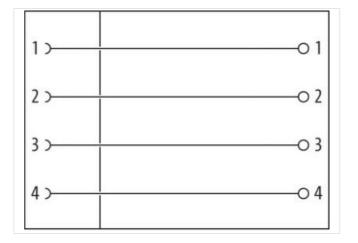
4-pol., max. 0,75mm<sup>2</sup>, 6 - 8 mm

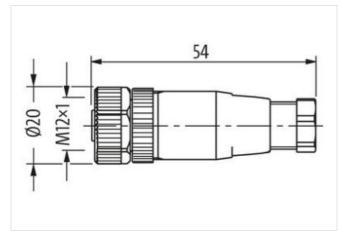
Female straight M12, 4-pole Screw terminals Sealing range (cable Ø): 6...8 mm Plastic housings with good resistance against chemicals and oils. The resistance to aggressive media should be individually tested for your application. Further details on request.

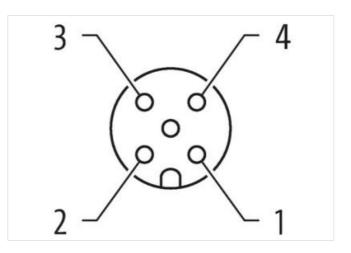
## Link to Product

#### Illustration









Product may differ from Image

# c **RU**us

| Family construction form            | M12      |
|-------------------------------------|----------|
| Degree of protection (EN IEC 60529) | IP67     |
| Commercial data                     |          |
| ECLASS-6.0                          | 27279221 |

Murrelektronik GmbH | Falkenstraße 3 | 71570 Oppenweiler | Fon +49 (71 91) 47-0 | Fax +49 (71 91) 47-491000 | shop@murrelektronik.com | shop.murrelektronik.com



| ECLASS-7.0                               | 27440104   |
|--|--|
| ECLASS-8.0                               | 27440104   |
| ECLASS-9.0                               | 27440102   |
| ECLASS-10.1                              | 27440102   |
| ECLASS-11.1                              | 27440102   |
| ECLASS-12.0                              | 27440116   |
| ETIM-5.0                                 | EC002635   |
| customs tariff number                    | 85366990   |
| GTIN                                     | 4048879201544  |
| Packaging unit                           | 1  |
| Electrical data   Supply                 |  |
| Operating voltage AC max.                | 250 V  |
| Operating voltage DC max.                | 250 V  |
| Current operating per contact max.       | 4 A  |
| Installation                             |  |
| Connection cross section max.            | 0,75 mm²   |
| Installation   Connection                |  |
| Tightening torque                        | 0,6 Nm   |
| Device protection   Electrical           |  |
| Additional condition protection degree   | inserted, screwed  |
| Mechanical data   Mounting data          |  |
| Mounting method                          | inserted, screwed, Shaking protection  |
| Clamping range min.                      | 6 mm   |
| Clamping range max.                      | 8 mm   |
| Height                                   | 54 mm  |
| Width                                    | 20 mm  |
| Depth                                    | 20 mm  |
| Environmental characteristics   Climatic |  |
| Operating temperature min.               | -40 °C   |
| Operating temperature max.               | 85 °C  |
| Important installation notes             |  |
| Note on strain relief                    | Protect the connectors by suitable measures from mechanical loads, e.g. by the usage of cable ties.  |
| Note on bending radius                   | Attention: Observe the permissible bending radii when laying cables, as the IP protection class can be endangered by excessive bending forces. |

The information in this Product-PDF has been compiled with the utmost care. Liability for the correctness completeness and topicality of the information is restricted to gross negligence. Version: 2024-05-03

Murrelektronik GmbH | Falkenstraße 3 | 71570 Oppenweiler | Fon +49 (71 91) 47-0 | Fax +49 (71 91) 47-491000 | shop@murrelektronik.com | shop.murrelektronik.com