

M12 female 90° A-cod. with cable LED

PUR 3x0.34 gy UL/CSA+drag ch. 1.5m

Female 90° M12, 3-pole 2× LED (PNP)

Art-No. 7005 - M12 Lite - (plastic hexagonal screw) on request

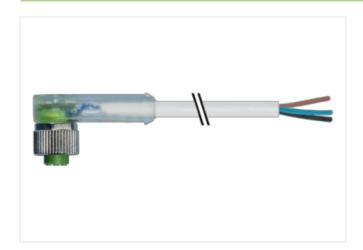
Plastic housings with good resistance against chemicals and oils.

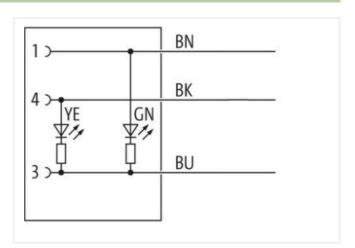
The resistance to aggressive media should be individually tested for your application. Further details on request.

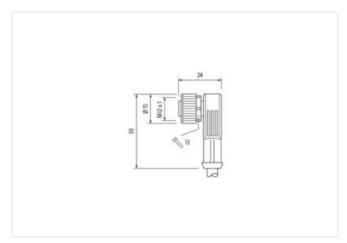
Further cable lengths on request.

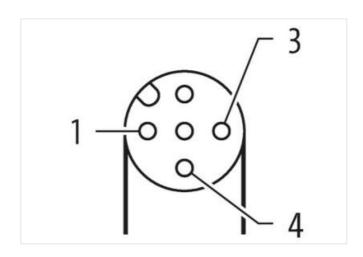
Link to Product

Illustration









Product may differ from Image











Cable length

1,5 m

Side 1

Tightening torque

0,6 Nm

The information in this Product-PDF has been compiled with the utmost care.

Liability for the correctness completeness and topicality of the information is restricted to gross negligence. Version: 2024-05-04



Mounting method inserted, screwed Coating contact gold plated Family construction form M12 Thread M12 x 1 suitable for corrugated tube (internal Ø) 10 mm Coding Α Material contact Copper alloy Material PUR Width across flats SW13 Degree of protection (EN IEC 60529) IP65, IP66K, IP67 Side 2 Stripping length (jacket) 20 mm Coating contact gold plated Commercial data ECLASS-6.0 27279218 ECLASS-6.1 27279218 ECLASS-7.0 27279218 ECLASS-8.0 27279218 ECLASS-9.0 27060311 ECLASS-10.1 27060311 ECLASS-11.1 27060311 ECLASS-12.0 27060311 ETIM-5.0 EC001855 customs tariff number 85444290 GTIN 4048879204798 Packaging unit Electrical data | Supply Operating voltage DC 24 V Operating voltage DC min. 18 V Operating voltage DC max. 30 V Operating voltage DC max. (UL-listed) 30 V Current operating per contact max. 4 A Diagnostics Status indication LED green, yellow Installation | Connection Stripping length (jacket) 20 mm Mounting set M12 x 1 Device protection | Electrical Additional condition protection degree inserted, screwed Pollution Degree 3 Rated surge voltage 0,8 kV Material group (IEC 60664-1)

Mechanical data Material data		
Coating locking	Nickeled	
Coating of fitting	nickel plated	
Material gasket	FKM	
Locking material	Zinc die-casting	
Material screw connection	Zinc die-casting	
Mechanical data Mounting data	l .	

Mounting method inserted, screwed, Shaking protection

Environmental characteristics | Climatic



stay connected

Operating temperature min.	-25 °C	
Operating temperature max.	85 °C	
Additional condition temperature range	depending on cable quality	
Important installation notes		
Note on strain relief	Protect the connectors by suitable measures from mechanical loads, e.g. by the usage of cable ties.	
Note on bending radius	Attention: Observe the permissible bending radii when laying cables, as the IP protection class can be endangered by excessive bending forces.	
Conformity		
Product standard	DIN EN 61076-2-101 (M12)	
Installation Cable	514 E14 01010 E 101 (III E)	
	000	
Cable Identification	3	
Cable Type Jacket Color		
Type of Certificate	gray	
Amount stranding	1	
Stranding	3 wires twisted	
wire arrangement	brown, black, blue	
Traversing distance (C-track)	10 m @ 25 °C horizontal	
Cable weigth	29,7 g/m	
Material jacket	PUR	
Shore hardness jacket	90 ± 5 Shore A	
Freedom from ingredients (jacket)	lead-free, cadmium-free, CFC-free, halogen-free, silicone-free	
Outer-diameter (jacket)	4.1 mm	
Tolerance outer diameter (sheath)	± 5 %	
Material wire insulation	PP	
Amount wires	3	
Outer diameter insulation		
Outer diameter insulation Outer diameter tolerance core insulation	1,25 mm ± 5 %	
Shore hardness wire insulation	70 ± 5 Shore D	
Ingredient freeness wire insulation	lead-free, cadmium-free, CFC-free, halogen-free, silicone-free	
Amount strands (wire)	42	
Diameter of single wires	0,1 mm	
Conductor crosssection (wire)	0.34 mm ²	
Material conductor wire	Stranded copper wire, bare	
Conductor type (wire)	strand class 6	
Nominal voltage AC max.	300 V	
Current load capacity (standard)	to DIN VDE 0298-4	
Current load capacity (standard) Current load capacity min. wire	6 A	
Electrical resistance line constant wire	57 Ω/km @ 20 °C	
AC withstand voltage (wire - wire)	2,5 kV @ 60 s	
Power frequency withstand voltage (wire - jacket)	2,5 kV @ 60 s	
Min. operating temperature (static)	-40 °C	
Max. operating temperature (fixed)	80 °C / 90 °C @ 10000 h Operation	
Operating temperature min. (dynamic)	-25 °C	
Operating temperature max. (dynamic)	80 °C / 90 °C @ 10000 h Operation	
Flame resistance	UL 1581 § 1090 IEC 60332-2-2 UL 1581 § 1100 FT2	
chemical resistance	Good, application-related testing	
Gasoline resistance	Good, application-related testing	
Oil resistance	Good, application-related testing DIN EN 60811-404	
Bending radius (fixed)	5 x Outer diameter	
Bending radius (dynamic)	10 x Outer diameter	
Travel speed (C-track)	10 Mio. @ 25 °C	
No. of torsion cycles	2 Mio.	
-		

The information in this Product-PDF has been compiled with the utmost care. Liability for the correctness completeness and topicality of the information is restricted to gross negligence. Version: 2024-05-04

Product-PDF for Article 7000-12381-2330150



Torsion stress ± 180 °/m

Torsion speed 35 cycles/min