

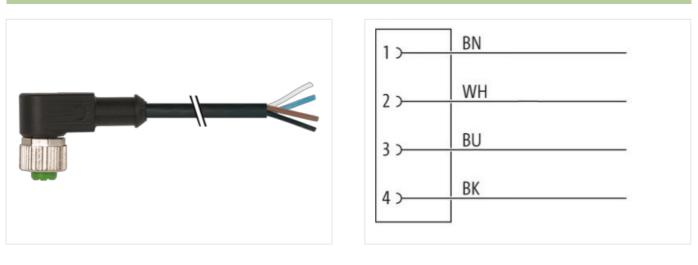
M12 female 90° A-cod. with cable

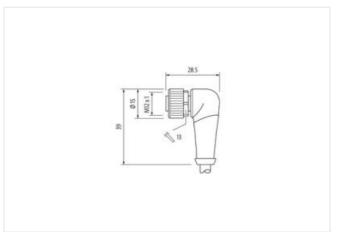
PUR 4x0.34 bk UL/CSA+robot+drag ch. 15m

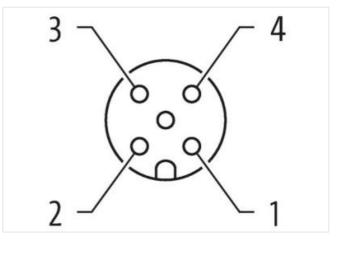
Female 90° Zinc die casting, save-cover coated M12, 4-pole Art-No. 7005 - M12 Lite - (plastic hexagonal screw) on request with cable sleeves Plastic housings with good resistance against chemicals and oils. The resistance to aggressive media should be individually tested for your application. Further details on request. Further cable lengths on request.

Link to Product

Illustration







Product may differ from Image



Cable length

15 m

Side 1

The information in this Product-PDF has been compiled with the utmost care. Liability for the correctness completeness and topicality of the information is restricted to gross negligence. Version: 2024-05-07



| Mounting method Coating contact Family construction form Thread suitable for corrugated tube (internal Ø) Coding Material contact Material Width across flats Degree of protection (EN IEC 60529) Side 2 Stripping length (jacket) Coating contact | inserted, screwed gold plated M12 M12 x 1 10 mm A Copper alloy PUR SW13 IP65, IP66K, IP67 20 mm gold plated |
|--|--|
| Family construction form Thread suitable for corrugated tube (internal Ø) Coding Material contact Material Width across flats Degree of protection (EN IEC 60529) Side 2 Stripping length (jacket) | M12 M12 x 1 10 mm A Copper alloy PUR SW13 IP65, IP66K, IP67 20 mm |
| Thread suitable for corrugated tube (internal Ø) Coding Material contact Material Width across flats Degree of protection (EN IEC 60529) Side 2 Stripping length (jacket) | M12 x 1 10 mm A Copper alloy PUR SW13 IP65, IP66K, IP67 20 mm |
| suitable for corrugated tube (internal Ø) Coding Material contact Material Width across flats Degree of protection (EN IEC 60529) Side 2 Stripping length (jacket) | 10 mm A Copper alloy PUR SW13 IP65, IP66K, IP67 20 mm |
| Coding Material contact Material Width across flats Degree of protection (EN IEC 60529) Side 2 Stripping length (jacket) | A Copper alloy PUR SW13 IP65, IP66K, IP67 20 mm |
| Material contact Material Width across flats Degree of protection (EN IEC 60529) Side 2 Stripping length (jacket) | Copper alloy PUR SW13 IP65, IP66K, IP67 20 mm |
| Material Width across flats Degree of protection (EN IEC 60529) Side 2 Stripping length (jacket) | PUR SW13 IP65, IP66K, IP67 20 mm |
| Width across flats Degree of protection (EN IEC 60529) Side 2 Stripping length (jacket) | PUR SW13 IP65, IP66K, IP67 20 mm |
| Degree of protection (EN IEC 60529) Side 2 Stripping length (jacket) | IP65, IP66K, IP67 20 mm |
| Side 2 Stripping length (jacket) | 20 mm |
| Stripping length (jacket) | |
| | |
| Coating contact | and plated |
| | gold plated |
| Material contact | Copper alloy |
| Commercial data | |
| ECLASS-6.0 | 27279218 |
| ECLASS-6.1 | 27279218 |
| ECLASS-7.0 | 27279218 |
| ECLASS-8.0 | 27279218 |
| ECLASS-9.0 | 27060311 |
| ECLASS-10.1 | 27060311 |
| ECLASS-11.1 | 27060311 |
| ECLASS-12.0 | 27060311 |
| ETIM-5.0 | EC001855 |
| customs tariff number | 85444290 |
| GTIN | 4048879309677 |
| Packaging unit | 1 |
| Electrical data Supply | |
| Operating voltage AC max. | 250 V |
| Operating voltage DC max. | 250 V |
| Operating voltage AC (UL-listed) | 30 V |
| Operating voltage DC (UL-listed) | 30 V |
| Current operating per contact max. | 4 A |
| Installation Connection | |
| · · | 00 |
| Stripping length (jacket) Mounting set | 20 mm |
| | M12 x 1 |
| Device protection Electrical | |
| Additional condition protection degree | inserted, screwed |
| Pollution Degree | 3 |
| Rated surge voltage | 2,5 kV |
| Material group (IEC 60664-1) | I |
| Mechanical data Material data | |
| Coating locking | safe-cover coated |
| Coating of fitting | nickel plated |
| Material gasket | FKM |
| Locking material | Zinc die-casting |
| Material screw connection | Zinc die-casting |
| Mechanical data Mounting data | |
| Mounting method | inserted, screwed, Shaking protection |
| Environmental characteristics Climatic | |

The information in this Product-PDF has been compiled with the utmost care. Liability for the correctness completeness and topicality of the information is restricted to gross negligence. Version: 2024-05-07



| Operating temperature min. | -25 °C |
|---|--|
| Operating temperature max. | 85 °C |
| Additional condition temperature range | depending on cable quality |
| Important installation notes | |
| Note on strain relief | Protect the connectors by suitable measures from mechanical loads, e.g. by the usage of cable ties. |
| Note on bending radius | Attention: Observe the permissible bending radii when laying cables, as the IP protection class can be endangered by excessive bending forces. |
| Conformity | |
| Product standard | DIN EN 61076-2-101 (M12) |
| | |
| Installation Cable | |
| Cable identification | 654 |
| Cable Type | 5 |
| Jacket Color | black |
| Type of Certificate | cURus |
| Amount stranding | 1 |
| Stranding | 4 wires twisted |
| wire arrangement | brown, black, blue, white |
| Traversing distance (C-track) | 5 m @ 25 °C horizontal |
| Cable weigth | 36,3 g/m |
| Material jacket | PUR |
| Shore hardness jacket | 58 ± 3 Shore D |
| Freedom from ingredients (jacket) | lead-free, cadmium-free, CFC-free, halogen-free, silicone-free |
| Outer-diameter (jacket) | 4,7 mm |
| Tolerance outer diameter (sheath) | ±5% |
| Material wire insulation | PP |
| Amount wires | 4 |
| Outer diameter insulation | 1,25 mm |
| Outer diameter tolerance core insulation | ±5% |
| Shore hardness wire insulation | 74 ± 3 Shore D |
| Ingredient freeness wire insulation | lead-free, cadmium-free, CFC-free, halogen-free, silicone-free |
| Amount strands (wire) | 42 |
| Diameter of single wires | 0,1 mm |
| Conductor crosssection (wire) | 0,34 mm² |
| Material conductor wire | Stranded copper wire, bare |
| Conductor type (wire) | strand class 6 |
| Nominal voltage AC max. | 300 V |
| Current load capacity (standard) | to DIN VDE 0298-4 |
| Current load capacity min. wire | 4,8 A |
| Electrical resistance line constant wire | 60 Ω/km @ 20 °C |
| AC withstand voltage (wire - wire) | 2,5 kV @ 60 s |
| Power frequency withstand voltage (wire - jacket) | 2,5 kV @ 60 s |
| Min. operating temperature (static) | -40 °C |
| Max. operating temperature (fixed) | 80 °C / 90 °C @ 10000 h Operation |
| Operating temperature min. (dynamic) | -25 °C |
| Operating temperature max. (dynamic) | 80 °C / 90 °C @ 10000 h Operation |
| UV resistance | DIN EN ISO 4892-2 A |
| Flame resistance | UL 1581 § 1100 FT2 IEC 60332-2-2 UL 1581 § 1090 |
| chemical resistance | Good, application-related testing |
| Gasoline resistance | Good, application-related testing |
| Oil resistance | Good, application-related testing DIN EN 60811-404 |
| Bending radius (fixed) | 5 x Outer diameter |
| Bending radius (dynamic) | 10 x Outer diameter |
| Travel speed (C-track) | 10 Mio. @ 25 °C |

The information in this Product-PDF has been compiled with the utmost care. Liability for the correctness completeness and topicality of the information is restricted to gross negligence. Version: 2024-05-07



No. of torsion cycles Torsion stress 1 Mio.

Torsion speed

± 360 °/m 35 cycles/min

The information in this Product-PDF has been compiled with the utmost care. Liability for the correctness completeness and topicality of the information is restricted to gross negligence. Version: 2024-05-07