

M12 female 0° A-cod. with cable

PUR 4x0.34 ye UL/CSA+robot+drag ch. 1.5m

Female straight M12, 4-pole


with cable sleeves

Plastic housings with good resistance against chemicals and oils.

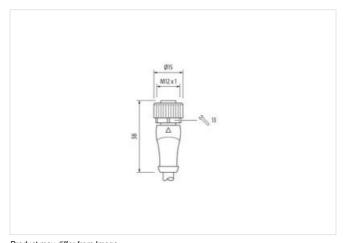
The resistance to aggressive media should be individually tested for your application. Further details on request. Further cable lengths on request.

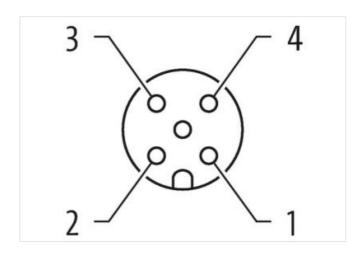
Link to Product

Illustration









Product may differ from Image













Cable length

1,5 m

Side 1

Tightening torque

0,6 Nm



stay connected

Mounting method	inserted, screwed
Family construction form	M12
Thread	M12 x 1
suitable for corrugated tube (internal Ø)	10 mm
Coding	A
Material	PUR
Width across flats	SW13
Degree of protection (EN IEC 60529)	IP65, IP66K, IP67
Commercial data	
ECLASS-6.0	27279218
ECLASS-6.1	27279218
ECLASS-7.0	27279218
ECLASS-8.0	27279218
ECLASS-9.0	27060311
ECLASS-10.1	27060311
ECLASS-11.1	27060311
ECLASS-12.0	27060311
ETIM-5.0	EC001855
customs tariff number	85444290
GTIN	4048879213097
Packaging unit	1
Electrical data Supply	
Operating voltage AC max.	250 V
Operating voltage DC max.	250 V
Operating voltage AC (UL-listed)	30 V
Operating voltage DC (UL-listed)	30 V
Current operating per contact max.	4 A
Installation Connection	
Mounting set	M12 x 1
Device protection Electrical	
Additional condition protection degree	inserted, screwed
Pollution Degree	3
Rated surge voltage	2,5 kV
Material group (IEC 60664-1)	I
Mechanical data Material data	
Coating locking	safe-cover coated
Coating of fitting	nickel plated
Locking material	Zinc die-casting
Material screw connection	Zinc die-casting
Mechanical data Mounting data	
Mounting method	inserted, screwed, Shaking protection
Environmental characteristics Climatic	
Operating temperature min.	-25 °C
Operating temperature max.	85 °C
Additional condition temperature range	depending on cable quality
Important installation notes	
Note on strain relief	Protect the connectors by suitable measures from mechanical loads, e.g. by the usage of cable ties.
Note on bending radius	Attention: Observe the permissible bending radii when laying cables, as the IP protection class can be endangered by excessive bending forces.
Conformity	
Conformity	DIN FN 04070 0 404 (4440)
Product standard	DIN EN 61076-2-101 (M12)

The information in this Product-PDF has been compiled with the utmost care. Liability for the correctness completeness and topicality of the information is restricted to gross negligence. Version: 2024-05-12



stay connected

Sacket Color	Installation Cable	
Sacket Color	Cable identification	054
Jacket Color yellow	Cable Type	5
Type of Certificate CURus		vellow
Amount stranding 1 Stranding 4 wires twisted wire arrangement brown, black, blue, white Traversing distance (C-track) 5 m @ 25 °C horizontal Gable weight 35,3 g/m Material jacket PUR Shore hardness jacket 58 ± 3 Shore D Freedom from ingredients (jacket) 4,7 mm Tolerance outer diameter (saket) 4,7 mm Tolerance outer diameter (saket) 4,7 mm Tolerance outer diameter (sheath) ± 5 % Material wire insulation PP Material wire insulation PP Amount wires 4 Outer diameter insulation 1,25 mm Outer diameter of the machine		•
Stranding		
wire arrangement brown, black, blue, white Traversing distance (C-track) 5 m @ 25 °C horizontal Cable weight 38,3 g/m Matorial jacket PUR Shore hardness jacket 58 ± 3 Shore D Freedom from ingredients (jacket) lead-free, cadmium-free, CFC-free, halogen-free, silicone-free Outer-diameter (jacket) 4,7 mm Tolerance outer diameter (sheath) ± 5 % Amount wires 4 Outer diameter insulation PP Amount wires 4 Outer diameter insulation 74 ± 3 Shore D Ingredient freeness wire insulation 74 ± 3 Shore D Ingredient freeness wire insulation 1,25 mm Outer diameter insulation 74 ± 3 Shore D Ingredient freeness wire insulation lead-free, cadmium-free, CFC-free, halogen-free, silicone-free Amount strands (wire) 42 Diameter of single wires 0,1 mm Conductor crosssection (wire) 3,34 mm² Material conductor wire 42 Diameter of single wires 0,1 mm Conductor type (wire) strand class 6 Nominal voltage AC max. 300 V Current load capacity (standard) to DIN VDE 0298-4 Current load capacity (standard) to DIN VDE 0298-4 Current load capacity min. wire 4,8 A Electrical resistance line constant wire 4,0 °C Max. Operating temperature (fixed) 80 °C / 90 °C @ 10000 h Operation Operating temperature min. (dynamic) 2,5 kV @ 60 s Power frequency withstand voltage (wire - 2,5 kV @ 60 s Min. Operating temperature min. (dynamic) 25 °C Operating temperature max. (dynamic) 25 °C Operating temperature max. (dynamic) 5 × Cuter diameter froe d	Stranding	4 wires twisted
Traversing distance (C-track) 5 m @ 25 °C horizontal Gable weight 36,3 g/m Material jacket PUR Shore hardness jacket 58 ± 3 Shore D Freadom from ingredients (jacket) lead-free, cadmium-free, CFC-free, halogen-free, silicone-free Outer-diameter (jacket) 4,7 mm Tolerance outer diameter (sheath) ± 5 % Material wire insulation PP Amount wires 4 Outer diameter insulation ± 5 % Shore hardness wire insulation ± 5 % Shore hardness wire insulation ± 5 % Ingredient freeness wire insulation ± 5 % <t< td=""><td></td><td>brown, black, blue, white</td></t<>		brown, black, blue, white
Cable weigth 36,3 g/m Material jacket PUR Shore hardness jacket 58 ± 3 Shore D Freedom from ingredients (jacket) lead-free, cadmium-free, CFC-free, halogen-free, silicone-free Outer-diameter (jacket) 4,7 mm Tolerance outer diameter (sheath) ± 5 % Material wire insulation PP Amount wires 4 Outer diameter insulation 1,25 mm Outer diameter insulation 1,25 mm Outer diameter insulation 74 ± 3 Shore D Ingredient freeness wire insulation 74 ± 3 Shore D Ingredient freeness wire insulation 1,25 mm Amount strands (wire) 42 Diameter of single wires 0,1 mm Conductor reassection (wire) 0,34 mm² Material conductor wire Stranded copper wire, bare Conductor type (wire) strand class 6 Nominal votage AC max. 300 V Current load capacity (standard) to DIN VDE 0298-4 Current load capacity (standard) to DIN VDE 0298-4 AC withstand voltage (wire - wire) 2,5 kW @ 60 s <t< td=""><td></td><td>5 m @ 25 °C horizontal</td></t<>		5 m @ 25 °C horizontal
Material jacket PUR Shore hardness jacket 58 ± 3 Shore D Freedom from ingredients (jacket) lead-free, cadmium-free, CFC-free, halogen-free, silicone-free Outer-diameter (jacket) 4,7 mm Tolerance outer diameter (sheath) ± 5 % Material wire insulation PP Manual wire insulation 1,25 mm Outer diameter insulation 1,25 mm Outer diameter insulation 74 ± 3 Shore D Ingredient freeness wire insulation 74 ± 3 Shore D Ingredient freeness wire insulation lead-free, cadmium-free, CFC-free, halogen-free, silicone-free Amount strands (wire) 42 Diameter of siling wires 0,1 mm Conductor vire 5 Stranded copper wire, bare Conductor type (wire) 5 stranded copper wire, bare Conductor type (wire) strand class 6 Nominal voltage AC max. 300 V Current load capacity frian, wire 4,8 A Electrical resistance line constant wire 60 Ω/km @ 20 °C AC withstand voltage (wire - wire) 2,5 kV @ 60 s Power frequency withstand voltage (wire - wire) 2,5 kV @ 60 s	Cable weigth	<u>`</u>
Shore hardness jacket 58 ± 3 Shore D Freedom from ingredients (jacket) lead-free, cadmium-free, CFC-free, halogen-free, silicone-free Outer-diameter (jacket) 4,7 mm Tolerance outer diameter (shealth) ± 5 % Material wire insulation PP Armount wires 4 Outer diameter tolerance core insulation 1,25 mm Outer diameter tolerance core insulation ± 5 % Shore hardness wire insulation 74 ± 3 Shore D Ingredient freeness wire insulation 1,25 mm Amount strands (wire) 42 Diameter of single wires 0,1 mm Conductor crosssection (wire) 42 Diameter of single wires 0,1 mm Conductor type (wire) Stranded copper wire, bare Conductor type (wire) strand class 6 Nominal vollage AC max. 300 V Current load capacity (standard) to DIN VDE 0298-4 Current load capacity wink. wire 4,8 A Electrical resistance line constant wire 60 Dkm @ 20 °C AC withstand voltage (wire - wire) 2,5 kV @ 60 s Power frequency withstand voltage (wire w		-
Freedom from ingredients (jacket) lead-free, cadmium-free, CFC-free, halogen-free, silicone-free		58 ± 3 Shore D
Outer-diameter (jacket) 4,7 mm Tolerance outer diameter (sheath) ± 5 % Material wire insulation PP Amount wires 4 Outer diameter blerance core insulation 1,25 mm Outer diameter blerance core insulation ± 5 % Shore hardness wire insulation 74 ± 3 Shore D Ingredient freeness wire insulation lead-free, cadmium-free, CFC-free, halogen-free, silicone-free Amount strands (wire) 42 Diameter of single wires 0,1 mm Conductor rossesection (wire) 0,34 mm² Material conductor wire Stranded copper wire, bare Conductor type (wire) strand class 6 Nominal voltage AC max. 300 V Current load capacity (standard) to DIN VDE 0298-4 Current load capacity min. wire 4,8 A Electrical resistance line constant wire 60 Ω/km @ 20 °C AC withstand voltage (wire - wire) 2,5 kV @ 60 s Power frequency withstand voltage (wire - wire) 2,5 kV @ 60 s Power frequency withstand voltage (wire - wire) 2,5 kV @ 60 s Max. operating temperature (static) -40 °C		
Tolerance outer diameter (sheath) ± 5 % Material wire insulation PP Amount wires 4 Outer diameter insulation 1,25 mm Outer diameter tolerance core insulation ± 5 % Shore hardness wire insulation 74 ± 3 Shore D Ingredient freeness wire insulation tead-free, cadmium-free, CFC-free, halogen-free, silicone-free Amount strands (wire) 42 Diameter of single wires 0,1 mm Conductor crosssection (wire) 0,34 mm² Material conductor wire Strande deopper wire, bare Conductor type (wire) strand class 6 Nominal voltage AC max. 300 V Current load capacity (standard) to DIN VDE 0298-4 Electrical resistance line constant wire 4,8 A Electrical resistande (wire - wire) 2,5 kV ⊕ 60 s Power frequency withstand voltage (wire - wire) 2,5 kV ⊕ 60 s Min. operating temperature (fixed) 80 °C '90 °C ⊕ 10000 h Operation Operating temperature min. (dynamic) 80 °C '90 °C ⊕ 10000 h Operation Din esistance UL 1581 § 1090 IEC 60032-2-2 UL 1581 § 1100 FT2 chemical resistance DIN K 6001 + 404 °C Bacoline resistance DIN K 9601 + 404 °C Gasoline resistance Good, application-related testing Bending radius (fixed) 5 x Outer diameter Elending radius (fixed) 5 x Outer diameter Bending radius (fixed) 10 x Outer diameter Elending radius (fixed) 10 x Outer diameter Elending radius (fixed) 10 x Outer diameter Flarvel speed (C-track) 10 Min. ⊕ 25 °C No. of torsion stress ± 360 °/m		-
Material wire insulation PP Amount wires 4 Outer diameter insulation 1,25 mm Outer diameter tolerance core insulation ± 5 % Shore hardness wire insulation 74 ± 3 Shore D Ingredient freeness wire insulation lead-free, cadmium-free, CFC-free, halogen-free, silicone-free Amount strands (wire) 42 Diameter of single wires 0,1 mm Conductor crosssection (wire) 0,34 mm² Material conductor wire Stranded copper wire, bare Conductor type (wire) strand class 6 Nominal voltage AC max. 300 V Current load capacity (standard) to DIN VDE 0298-4 Current load capacity min. wire 4,8 A Electrical resistance line constant wire 60 Ω/km @ 20 °C AC withstand voltage (wire - incket) 2,5 kV @ 60 s Power frequency withstand voltage (wire - incket) 2,5 kV @ 60 s Min. operating temperature (static) -40 °C Max. operating temperature (static) -40 °C Max. operating temperature (static) -60 °C 90 °C @ 10000 h Operation Operating temperature (mix. (dynamic) 25 °C <td>Tolerance outer diameter (sheath)</td> <td>· · · · · · · · · · · · · · · · · · ·</td>	Tolerance outer diameter (sheath)	· · · · · · · · · · · · · · · · · · ·
Outer diameter insulation 1,25 mm Outer diameter tolerance core insulation ± 5 %. Shore hardness wire insulation 74 ± 3 Shore D Ingredient freeness wire insulation lead-free, cadmium-free, CFC-free, halogen-free, silicone-free Amount strands (wire) 42 Diameter of single wires 0,1 mm Conductor crosssection (wire) 0,34 mm² Material conductor wire Stranded copper wire, bare Conductor type (wire) strand class 6 Nominal voltage AC max. 300 V Current load capacity (standard) to DIN VDE 0298-4 Current load capacity (standard) to DIN VDE 0298-4 Current load capacity (standard) to DIN VDE 0298-4 Current load capacity (standard) 60 Ω/km @ 20 °C AC withstand voltage (wire - wire) 2,5 kV @ 60 s Power frequency withstand voltage (wire - wire) 2,5 kV @ 60 s Min. operating temperature (static) 40 °C Max. operating temperature (static) 80 °C / 90 °C @ 10000 h Operation Operating temperature max. (dynamic) 25 °C Operating temperature max. (dynamic) 80 °C / 90 °C @ 10000 h Operation	Material wire insulation	
Outer diameter insulation 1,25 mm Outer diameter tolerance core insulation ± 5 %. Shore hardness wire insulation 74 ± 3 Shore D Ingredient freeness wire insulation lead-free, cadmium-free, CFC-free, halogen-free, silicone-free Amount strands (wire) 42 Diameter of single wires 0,1 mm Conductor crosssection (wire) 0,34 mm² Material conductor wire Stranded copper wire, bare Conductor type (wire) strand class 6 Nominal voltage AC max. 300 V Current load capacity (standard) to DIN VDE 0298-4 Current load capacity (standard) to DIN VDE 0298-4 Current load capacity (standard) to DIN VDE 0298-4 Current load capacity (standard) 60 Ω/km @ 20 °C AC withstand voltage (wire - wire) 2,5 kV @ 60 s Power frequency withstand voltage (wire - wire) 2,5 kV @ 60 s Min. operating temperature (static) 40 °C Max. operating temperature (static) 80 °C / 90 °C @ 10000 h Operation Operating temperature max. (dynamic) 25 °C Operating temperature max. (dynamic) 80 °C / 90 °C @ 10000 h Operation	Amount wires	4
Outer diameter tolerance core insulation ± 5 % Shore hardness wire insulation 74 ± 3 Shore D Ingredient freeness wire insulation lead-free, cadmium-free, CFC-free, halogen-free, silicone-free Amount strands (wire) 42 Diameter of single wires 0,1 mm Conductor crosssection (wire) 0,34 mm² Material conductor wire Stranded copper wire, bare Conductor type (wire) strand class 6 Nominal voltage AC max. 300 V Current load capacity (standard) to DIN VDE 0298-4 Current load capacity min. wire 4,8 A Electrical resistance line constant wire 60 Ω/km @ 20 °C AC withstand voltage (wire - wire) 2,5 kV @ 60 s Power frequency withstand voltage (wire) 2,5 kV @ 60 s jacket) 40 °C Min. operating temperature (static) 40 °C Max. operating temperature (min. (dynamic) -25 °C Operating temperature max. (dynamic) 80 °C / 90 °C @ 10000 h Operation Flame resistance UL 1581 § 1090 IEC 60332-2-2 UL 1581 § 1100 FT2 chemical resistance Good, application-related testing Oil re	Outer diameter insulation	
Ingredient freeness wire insulation lead-free, cadmium-free, CFC-free, halogen-free, silicone-free Amount strands (wire) 42 Diameter of single wires 0,1 mm Conductor crosssection (wire) 0,34 mm² Material conductor wire Stranded copper wire, bare Conductor type (wire) strand class 6 Nominal voltage AC max. 300 V Current load capacity (standard) to DIN VDE 0298-4 Current load capacity (standard) to DIN VDE 0298-4 Current load capacity (standard) 4,8 A Electrical resistance line constant wire 4,8 A Electrical resistance line constant wire 2,5 kV @ 60 s Power frequency withstand voltage (wire - wire) 2,5 kV @ 60 s Max. operating temperature (fixed) 80 °C / 90 °C @ 10000 h Operation Operating temperature min. (dynamic) -25 °C Operating temperature max. (dynamic) 80 °C / 90 °C @ 10000 h Operation Elame resistance UL 1581 § 1909 IEC 60332-2-2 UL 1581 § 1100 FT2 chemical resistance Good, application-related testing Gasoline resistance Good, application-related testing Oil resistance DIN EN 60811-404 Good, application-related testing Bending radius (fixed) 5 x Outer diameter Bending radius (fixed) 10 x Outer diameter Bending radius (dynamic) 10 x Outer diameter Travel speed (C-track) 1 Mio. @ 25 °C No. of torsion cycles 1 Mio. Torsion stress ± 360 °/m	Outer diameter tolerance core insulation	±5%
Amount strands (wire) 42 Diameter of single wires 0,1 mm Conductor crosssection (wire) 0,34 mm² Material conductor wire Stranded copper wire, bare Conductor type (wire) strand class 6 Nominal voltage AC max. 300 V Current load capacity (standard) to DIN VDE 0298-4 Current load capacity min. wire 4,8 A Electrical resistance line constant wire 60 Ω/km @ 20 °C AC withstand voltage (wire - wire) 2,5 kV @ 60 s Power frequency withstand voltage (wire - lacket) 2,5 kV @ 60 s Min. operating temperature (static) -40 °C Max. operating temperature (fixed) 80 °C / 90 °C @ 10000 h Operation Operating temperature min. (dynamic) -25 °C Operating temperature max. (dynamic) -25 °C Operating temperature max. (dynamic) -25 °C Gasoline resistance Good, application-related testing Gasoline resistance Good, application-related testing Oil resistance DIN EN 60811-404 Good, application-related testing Bending radius (fixed) 5 x Outer diameter Bending radius (dynamic) <td>Shore hardness wire insulation</td> <td>74 ± 3 Shore D</td>	Shore hardness wire insulation	74 ± 3 Shore D
Amount strands (wire) 42 Diameter of single wires 0,1 mm Conductor crosssection (wire) 0,34 mm² Material conductor wire Stranded copper wire, bare Conductor type (wire) strand class 6 Nominal voltage AC max. 300 V Current load capacity (standard) to DIN VDE 0298-4 Current load capacity min. wire 4,8 A Electrical resistance line constant wire 60 Ω/km @ 20 °C AC withstand voltage (wire - wire) 2,5 kV @ 60 s Power frequency withstand voltage (wire - lacket) 2,5 kV @ 60 s Min. operating temperature (static) -40 °C Max. operating temperature (fixed) 80 °C / 90 °C @ 10000 h Operation Operating temperature min. (dynamic) -25 °C Operating temperature max. (dynamic) -25 °C Operating temperature max. (dynamic) -25 °C Gasoline resistance Good, application-related testing Gasoline resistance Good, application-related testing Oil resistance DIN EN 60811-404 Good, application-related testing Bending radius (fixed) 5 x Outer diameter Bending radius (dynamic) <td>Ingredient freeness wire insulation</td> <td>lead-free, cadmium-free, CFC-free, halogen-free, silicone-free</td>	Ingredient freeness wire insulation	lead-free, cadmium-free, CFC-free, halogen-free, silicone-free
Diameter of single wires 0,1 mm Conductor crosssection (wire) 0,34 mm² Material conductor wire Stranded copper wire, bare Conductor type (wire) strand class 6 Nominal voltage AC max. 300 V Current load capacity (standard) to DIN VDE 0298-4 Current load capacity min. wire 4.8 A Electrical resistance line constant wire 60 Ω/km @ 20 °C AC withstand voltage (wire - wire) 2,5 kV @ 60 s Power frequency withstand voltage (wire - iacket) 40 °C Min. operating temperature (static) -40 °C Max. operating temperature (fixed) 80 °C / 90 °C @ 10000 h Operation Operating temperature min. (dynamic) -25 °C Operating temperature max. (dynamic) 80 °C / 90 °C @ 10000 h Operation Flame resistance UL 1581 § 1090 IEC 60332-2-2 UL 1581 § 1100 FT2 chemical resistance Good, application-related testing Oil resistance DIN EN 60811-404 Good, application-related testing Bending radius (fixed) 5 × Outer diameter Bending radius (gynamic) 1 × Outer diameter Travel speed (C-track) 1 Mio.	Amount strands (wire)	
Material conductor wire Stranded copper wire, bare Conductor type (wire) strand class 6 Nominal voltage AC max. 300 V Current load capacity (standard) to DIN VDE 0298-4 Current load capacity min. wire 4,8 A Electrical resistance line constant wire 60 Ω/km @ 20 °C AC withstand voltage (wire - wire) 2.5 kV @ 60 s Power frequency withstand voltage (wire - iacket) 40 °C Max. operating temperature (static) -40 °C Max. operating temperature (fixed) 80 °C / 90 °C @ 10000 h Operation Operating temperature min. (dynamic) -25 °C Operating temperature max. (dynamic) 80 °C / 90 °C @ 10000 h Operation Flame resistance UL 1581 § 1090 IEC 60332-2-2 UL 1581 § 1100 FT2 chemical resistance Good, application-related testing Gasoline resistance DIN EN 60811-404 Good, application-related testing Bending radius (fixed) 5 x Outer diameter Fravel speed (C-track) 10 Mio. @ 25 °C No. of torsion cycles 1 Mio. Torsion stress ± 360 °/m	Diameter of single wires	0,1 mm
Conductor type (wire) strand class 6 Nominal voltage AC max. 300 V Current load capacity (standard) to DIN VDE 0298-4 Current load capacity min. wire 4.8 A Electrical resistance line constant wire 60 Ω/km @ 20 °C AC withstand voltage (wire - wire) 2.5 kV @ 60 s Power frequency withstand voltage (wire - acket) 2.5 kV @ 60 s Min. operating temperature (static) -40 °C Max. operating temperature (fixed) 80 °C / 90 °C @ 10000 h Operation Operating temperature min. (dynamic) -25 °C Operating temperature max. (dynamic) 80 °C / 90 °C @ 10000 h Operation Flame resistance UL 1581 § 1000 IEC 60332-2-2 UL 1581 § 1100 FT2 chemical resistance Good, application-related testing Gli resistance DIN EN 60811-404 Good, application-related testing Bending radius (fixed) 5 x Outer diameter Bending radius (dynamic) 10 x Outer diameter Travel speed (C-track) 10 Mio. @ 25 °C No. of torsion cycles 1 Mio. Torsion stress ± 360 °/m	Conductor crosssection (wire)	0,34 mm ²
Nominal voltage AC max. 300 V Current load capacity (standard) to DIN VDE 0298-4 Current load capacity min. wire 4,8 A Electrical resistance line constant wire 60 Ω/km @ 20 °C AC withstand voltage (wire - wire) 2,5 kV @ 60 s Power frequency withstand voltage (wire - acket) Min. operating temperature (static) AC °C Max. operating temperature (fixed) 80 °C / 90 °C @ 10000 h Operation Operating temperature min. (dynamic) Operating temperature max. (dynamic) 80 °C / 90 °C @ 10000 h Operation Flame resistance UL 1581 § 1900 EC 60332-2-2 UL 1581 § 1100 FT2 chemical resistance Good, application-related testing Gasoline resistance Good, application-related testing Oil resistance DIN EN 60811-404 Good, application-related testing Bending radius (fixed) 5 × Outer diameter Bending radius (dynamic) 10 × Outer diameter Travel speed (C-track) No. of torsion cycles 1 Mio. Torsion stress ± 360 °/m	Material conductor wire	Stranded copper wire, bare
Current load capacity (standard) to DIN VDE 0298-4 Current load capacity min. wire 4.8 A Electrical resistance line constant wire 60 Ω/km @ 20 °C AC withstand voltage (wire - wire) 2.5 kV @ 60 s Power frequency withstand voltage (wire - iacket) 4.0 °C Min. operating temperature (static) -40 °C Min. operating temperature (fixed) 80 °C / 90 °C @ 10000 h Operation Operating temperature min. (dynamic) -25 °C Operating temperature max. (dynamic) 80 °C / 90 °C @ 10000 h Operation Flame resistance UL 1581 § 1990 IEC 60332-2-2 UL 1581 § 1100 FT2 chemical resistance Good, application-related testing Gasoline resistance Good, application-related testing Oil resistance DIN EN 60811-404 Good, application-related testing Bending radius (fixed) 5 x Outer diameter Travel speed (C-track) 10 Mio. @ 25 °C No. of torsion cycles 1 Mio. Torsion stress ± 360 °/m	Conductor type (wire)	strand class 6
Current load capacity min. wire 4,8 A Electrical resistance line constant wire 60 Ω/km @ 20 °C AC withstand voltage (wire - wire) 2,5 kV @ 60 s Power frequency withstand voltage (wire - jacket) -40 °C Min. operating temperature (static) -40 °C Max. operating temperature (fixed) 80 °C / 90 °C @ 10000 h Operation Operating temperature min. (dynamic) -25 °C Operating temperature max. (dynamic) 80 °C / 90 °C @ 10000 h Operation Flame resistance UL 1581 § 1090 IEC 60332-2-2 UL 1581 § 1100 FT2 chemical resistance Good, application-related testing Gasoline resistance DIN EN 60811-404 Good, application-related testing Bending radius (fixed) 5 x Outer diameter Flamel radius (dynamic) 10 x Outer diameter Travel speed (C-track) 10 Mio. @ 25 °C No. of torsion cycles 1 Mio. Torsion stress ± 360 °/m	Nominal voltage AC max.	300 V
Electrical resistance line constant wire 60 Ω/km @ 20 °C AC withstand voltage (wire - wire) 2.5 kV @ 60 s Power frequency withstand voltage (wire - jacket) 2.5 kV @ 60 s Min. operating temperature (static) -40 °C Max. operating temperature (fixed) 80 °C / 90 °C @ 10000 h Operation Operating temperature min. (dynamic) -25 °C Operating temperature max. (dynamic) 80 °C / 90 °C @ 10000 h Operation Flame resistance UL 1581 § 1090 IEC 60332-2-2 UL 1581 § 1100 FT2 chemical resistance Good, application-related testing Gasoline resistance DIN EN 60811-404 Good, application-related testing Bending radius (fixed) 5 x Outer diameter Bending radius (dynamic) 10 x Outer diameter Travel speed (C-track) 10 Mio. @ 25 °C No. of torsion cycles 1 Mio. Torsion stress ± 360 °/m	Current load capacity (standard)	to DIN VDE 0298-4
AC withstand voltage (wire - wire) 2,5 kV @ 60 s Power frequency withstand voltage (wire - jacket) Min. operating temperature (static) 40 °C Max. operating temperature (fixed) 80 °C / 90 °C @ 10000 h Operation Operating temperature min. (dynamic) -25 °C Operating temperature max. (dynamic) 80 °C / 90 °C @ 10000 h Operation Flame resistance UL 1581 § 1090 IEC 60332-2-2 UL 1581 § 1100 FT2 chemical resistance Good, application-related testing Gasoline resistance Good, application-related testing Oil resistance DIN EN 60811-404 Good, application-related testing Bending radius (fixed) 5 x Outer diameter Bending radius (dynamic) 10 x Outer diameter Travel speed (C-track) 10 Mio. @ 25 °C No. of torsion cycles 1 Mio. Torsion stress ± 360 °/m	Current load capacity min. wire	4,8 A
Power frequency withstand voltage (wire - jacket) Min. operating temperature (static) Max. operating temperature (fixed) More operating temperature (fixed) Operating temperature min. (dynamic) Operating temperature max. (dynamic) Operating temperature max. (dynamic) Operating temperature max. (dynamic) Bo °C / 90 °C @ 10000 h Operation Flame resistance UL 1581 § 1090 IEC 60332-2-2 UL 1581 § 1100 FT2 chemical resistance Good, application-related testing Gasoline resistance Good, application-related testing Oil resistance DIN EN 60811-404 Good, application-related testing Bending radius (fixed) 5 × Outer diameter Bending radius (dynamic) 10 × Outer diameter Travel speed (C-track) 10 Mio. @ 25 °C No. of torsion cycles 1 Mio. Torsion stress ± 360 °/m	Electrical resistance line constant wire	60 Ω/km @ 20 °C
Min. operating temperature (static) Max. operating temperature (fixed) Max. operation (fixed) Max.	AC withstand voltage (wire - wire)	2,5 kV @ 60 s
Max. operating temperature (fixed) 80 °C / 90 °C @ 10000 h Operation Operating temperature min. (dynamic) -25 °C Operating temperature max. (dynamic) 80 °C / 90 °C @ 10000 h Operation Flame resistance UL 1581 § 1090 IEC 60332-2-2 UL 1581 § 1100 FT2 chemical resistance Good, application-related testing Gasoline resistance Oil resistance DIN EN 60811-404 Good, application-related testing Bending radius (fixed) 5 x Outer diameter Bending radius (dynamic) 10 x Outer diameter Travel speed (C-track) No. of torsion cycles 1 Mio. Torsion stress ± 360 °/m	Power frequency withstand voltage (wire - jacket)	2,5 kV @ 60 s
Operating temperature min. (dynamic) Operating temperature max. (dynamic) 80 °C / 90 °C @ 10000 h Operation Flame resistance UL 1581 § 1090 IEC 60332-2-2 UL 1581 § 1100 FT2 chemical resistance Good, application-related testing Gasoline resistance Oil resistance Oil resistance DIN EN 60811-404 Good, application-related testing Bending radius (fixed) 5 x Outer diameter Bending radius (dynamic) 10 x Outer diameter Travel speed (C-track) 10 Mio. @ 25 °C No. of torsion cycles 1 Mio. Torsion stress ± 360 °/m	Min. operating temperature (static)	-40 °C
Operating temperature max. (dynamic) 80 °C / 90 °C @ 10000 h Operation Flame resistance UL 1581 § 1090 IEC 60332-2-2 UL 1581 § 1100 FT2 chemical resistance Good, application-related testing Gasoline resistance Oil resistance DIN EN 60811-404 Good, application-related testing Bending radius (fixed) 5 x Outer diameter Bending radius (dynamic) 10 x Outer diameter Travel speed (C-track) 10 Mio. @ 25 °C No. of torsion cycles 1 Mio. Torsion stress ± 360 °/m	Max. operating temperature (fixed)	80 °C / 90 °C @ 10000 h Operation
Flame resistance UL 1581 § 1090 IEC 60332-2-2 UL 1581 § 1100 FT2 chemical resistance Good, application-related testing Gasoline resistance DIN EN 60811-404 Good, application-related testing Bending radius (fixed) 5 x Outer diameter Bending radius (dynamic) 10 x Outer diameter Travel speed (C-track) 10 Mio. @ 25 °C No. of torsion cycles 1 Mio. Torsion stress ± 360 °/m	Operating temperature min. (dynamic)	-25 °C
Chemical resistance Good, application-related testing Gasoline resistance Good, application-related testing Oil resistance DIN EN 60811-404 Good, application-related testing Bending radius (fixed) 5 x Outer diameter Bending radius (dynamic) 10 x Outer diameter Travel speed (C-track) 10 Mio. @ 25 °C No. of torsion cycles 1 Mio. Torsion stress ± 360 °/m	Operating temperature max. (dynamic)	80 °C / 90 °C @ 10000 h Operation
Gasoline resistance Good, application-related testing Oil resistance DIN EN 60811-404 Good, application-related testing Bending radius (fixed) 5 x Outer diameter Bending radius (dynamic) 10 x Outer diameter Travel speed (C-track) 10 Mio. @ 25 °C No. of torsion cycles 1 Mio. Torsion stress ± 360 °/m	Flame resistance	UL 1581 § 1090 IEC 60332-2-2 UL 1581 § 1100 FT2
Oil resistance DIN EN 60811-404 Good, application-related testing Bending radius (fixed) 5 x Outer diameter Bending radius (dynamic) 10 x Outer diameter Travel speed (C-track) 10 Mio. @ 25 °C No. of torsion cycles 1 Mio. Torsion stress ± 360 °/m	chemical resistance	Good, application-related testing
Bending radius (fixed) 5 x Outer diameter Bending radius (dynamic) 10 x Outer diameter Travel speed (C-track) 10 Mio. @ 25 °C No. of torsion cycles 1 Mio. Torsion stress ± 360 °/m	Gasoline resistance	Good, application-related testing
Bending radius (dynamic) 10 x Outer diameter Travel speed (C-track) 10 Mio. @ 25 °C No. of torsion cycles 1 Mio. Torsion stress ± 360 °/m	Oil resistance	DIN EN 60811-404 Good, application-related testing
Travel speed (C-track) 10 Mio. @ 25 °C No. of torsion cycles 1 Mio. Torsion stress ± 360 °/m	Bending radius (fixed)	5 x Outer diameter
No. of torsion cycles 1 Mio. Torsion stress ± 360 °/m	Bending radius (dynamic)	10 x Outer diameter
Torsion stress ± 360 °/m	Travel speed (C-track)	10 Mio. @ 25 °C
	No. of torsion cycles	1 Mio.
Torsion speed 35 cycles/min	Torsion stress	± 360 °/m
	Torsion speed	35 cycles/min