

MSUD valve plug BI-11mm with cable

PVC 3x0.75 bk 10m

MSUD Form BI (11 mm) 24 V AC ±20% / DC ±25% LED and suppression

Further cable lengths on request.

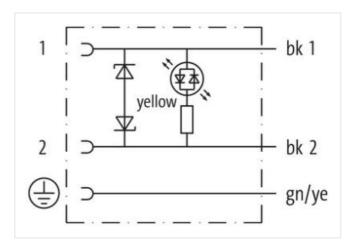
Plastic housings with good resistance against chemicals and oils.

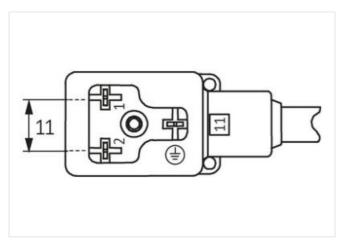
The resistance to aggressive media should be individually tested for your application. Further details on request.

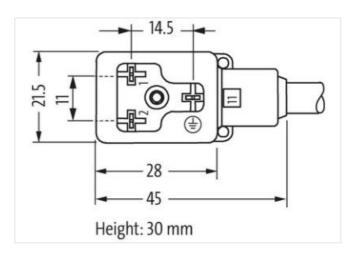
Link to Product

Illustration









Product may differ from Image









Cable length

10 m

Side 1

Tightening torque 0,4 Nm

The information in this Product-PDF has been compiled with the utmost care.

Liability for the correctness completeness and topicality of the information is restricted to gross negligence. Version: 2024-05-13



Mounting method inserted, screwed Family construction form MSUD BI Thread МЗ Material PBT Degree of protection (EN IEC 60529) IP67 Commercial data ECLASS-6.0 27279218 ECLASS-7.0 27279218 ECLASS-8.0 27279218 ECLASS-9.0 27060311 ECLASS-10.1 27060312 ECLASS-11.1 27060312 ECLASS-12.0 27060312 ETIM-5.0 EC001855 85444290 customs tariff number GTIN 4048879221498 Packaging unit Electrical data Capacity CX 20 ms Electrical data | Supply Operating voltage AC 24 V 19.2 V Operating voltage AC min. Operating voltage AC max. 28,8 V Operating voltage DC 24 V Operating voltage DC min. 18 V Operating voltage DC max. 30 V Cut-off peak voltage max. 55 V Current operating per contact max. 4 A Current consumption max. 15 mA Diagnostics Status indication LED yellow Installation | Connection МЗ Mounting set Device protection | Electrical Additional condition protection degree inserted, screwed Pollution Degree 3 Rated surge voltage 0,8 kV Material group (IEC 60664-1) Additional suppressor Diode, Z-Diode Mechanical data | Material data Coating locking verzinkt Coating of fitting verzinkt Color housing black PUR Material gasket Locking material Steel Material screw connection Steel Mechanical data | Mounting data Mounting method inserted, screwed Environmental characteristics | Climatic

Operating temperature min. Operating temperature max.

The information in this Product-PDF has been compiled with the utmost care.

Liability for the correctness completeness and topicality of the information is restricted to gross negligence. Version: 2024-05-13

-25 °C

85 °C



Additional condition temperature range	depending on cable quality
ridditional condition temperature range	appending on papie quality

Additional condition temperature range	depending on cable quality
Important installation notes	
Note on strain relief	Protect the connectors by suitable measures from mechanical loads, e.g. by the usage of cable ties.
Note on bending radius	Attention: Observe the permissible bending radii when laying cables, as the IP protection class can be endangered by excessive bending forces.
Installation Cable	
Cable identification	616
Cable Type	1
Printing color of wire insulation	white (isolation black)
Jacket Color	black
Amount stranding	1
Stranding	3 wires twisted
wire arrangement	black 1, black 2, green-yellow
Cable weigth	61,6 g/m
Material jacket	PVC
Shore hardness jacket	80 ± 5 Shore A
Freedom from ingredients (jacket)	lead-free, cadmium-free, CFC-free, silicone-free
Outer-diameter (jacket)	5,9 mm
Folerance outer diameter (sheath)	±5%
Material wire insulation	PVC
Amount wires	3
Outer diameter insulation	1,8 mm
Outer diameter tolerance core insulation	±5%
Shore hardness wire insulation	43 ± 5 Shore D
Material properties wire insulation	good machinability
ngredient freeness wire insulation	lead-free, cadmium-free, CFC-free, silicone-free
Printing color of wire insulation	white (isolation black)
Amount strands (wire)	24
Diameter of single wires	0,2 mm
Conductor crosssection (wire)	0,75 mm ²
Material conductor wire	Stranded copper wire, bare
Conductor type (wire)	Strand class 5
Max. rated voltage (conductor - conductor)	500 V
Max. rated voltage (conductor - ground)	300 V
Current load capacity (standard)	to DIN VDE 0298-4
Current load capacity min. wire	12 A
Electrical resistance line constant wire	26 Ω/km @ 20 °C
AC withstand voltage (wire - wire) Power frequency withstand voltage (wire -	3 kV @ 60 s 3 kV @ 60 s
Ain. operating temperature (static)	-30 °C
Max. operating temperature (fixed)	70 °C
Operating temperature (fixed)	-5 °C
Operating temperature max. (dynamic)	70 °C
JV resistance	DIN EN ISO 4892-2 A
Flame resistance	UL 1581 § 1100 FT2 IEC 60332-2-2 UL 1581 § 1090
	Good, application-related testing
Chemical resistance Gasoline resistance	Good, application-related testing Good, application-related testing
Dil resistance	
JII I ESISIAI IUE	Good, application-related testing DIN EN 60811-404
Bending radius (fixed)	5 x Outer diameter