

M8 female 90° A-cod. with cable

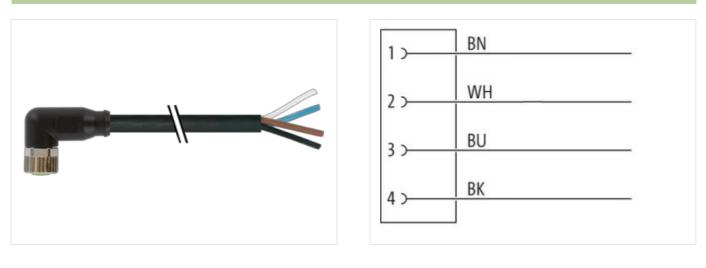
PUR 4x0.25 bk UL/CSA 1m

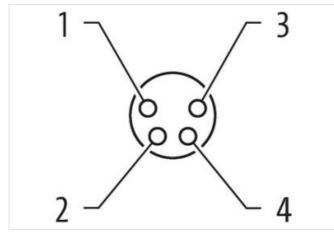
▲ NOTICE ▲ PRODUCT IS DISCONTINUED. PLEASE HAVE A LOOK AT THE ALTERNATIVE PRODUCTS.

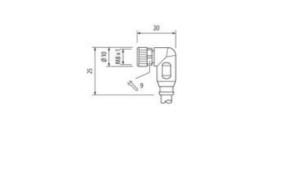
Female 90° M8, 4-pole Art-No. 7005 - M8 Lite - (plastic hexagonal screw) on request with cable sleeves Plastic housings with good resistance against chemicals and oils. The resistance to aggressive media should be individually tested for your application. Further details on request. Further cable lengths on request.

Link to Product

Illustration







Product may differ from Image



The information in this Product-PDF has been compiled with the utmost care. Liability for the correctness completeness and topicality of the information is restricted to gross negligence. Version: 2024-05-18



Cable length	1 m
Side 1	
Tightening torque	0,4 Nm
Mounting method	inserted, screwed
Coating contact	gold plated
Family construction form	M8
Thread	M8 x 1
suitable for corrugated tube (internal Ø)	6,5 mm
Material contact	Copper alloy
Material	PUR
No. of poles	4
Width across flats	SW9
Degree of protection (EN IEC 60529)	IP65, IP66K, IP67
Side 2	
	20 mm
Stripping length (jacket)	20 mm
Coating contact	gold plated
Commercial data	
ECLASS-6.0	27279218
ECLASS-6.1	27279218
ECLASS-7.0	27279218
ECLASS-8.0	27279218
ECLASS-9.0	27060311
ECLASS-10.1	27060311
ECLASS-11.1	27060311
ECLASS-12.0	27060311
ETIM-5.0	EC001855
customs tariff number	85444290
GTIN	4048879712323
Packaging unit	1
Electrical data Supply	
	50 V
Operating voltage AC max.	50 V 60 V
Operating voltage AC max. Operating voltage DC max.	
Operating voltage AC max. Operating voltage DC max. Operating voltage AC (UL-listed)	60 V 30 V
Operating voltage AC max. Operating voltage DC max. Operating voltage AC (UL-listed) Operating voltage DC (UL-listed)	60 V
Operating voltage AC max. Operating voltage DC max. Operating voltage AC (UL-listed) Operating voltage DC (UL-listed) Current operating per contact max.	60 V 30 V 30 V
Operating voltage AC max. Operating voltage DC max. Operating voltage AC (UL-listed) Operating voltage DC (UL-listed) Current operating per contact max. Diagnostics	60 V 30 V 30 V 4 A
Operating voltage AC max. Operating voltage DC max. Operating voltage AC (UL-listed) Operating voltage DC (UL-listed) Current operating per contact max. Diagnostics Status indication LED	60 V 30 V 30 V
Operating voltage AC max. Operating voltage DC max. Operating voltage AC (UL-listed) Operating voltage DC (UL-listed) Current operating per contact max. Diagnostics	60 V 30 V 30 V 4 A
Operating voltage AC max. Operating voltage DC max. Operating voltage AC (UL-listed) Operating voltage DC (UL-listed) Current operating per contact max. Diagnostics Status indication LED Installation Connection Stripping length (jacket)	60 V 30 V 30 V 4 A no 20 mm
Operating voltage AC max. Operating voltage DC max. Operating voltage AC (UL-listed) Operating voltage DC (UL-listed) Current operating per contact max. Diagnostics Status indication LED Installation Connection	60 V 30 V 30 V 4 A no
Operating voltage AC max. Operating voltage DC max. Operating voltage AC (UL-listed) Operating voltage DC (UL-listed) Current operating per contact max. Diagnostics Status indication LED Installation Connection Stripping length (jacket)	60 V 30 V 30 V 4 A no 20 mm
Operating voltage AC max. Operating voltage DC max. Operating voltage DC (UL-listed) Operating voltage DC (UL-listed) Current operating per contact max. Diagnostics Status indication LED Installation Connection Stripping length (jacket) Mounting set Device protection Electrical	60 V 30 V 30 V 4 A no 20 mm
Operating voltage AC max. Operating voltage DC max. Operating voltage DC (UL-listed) Operating voltage DC (UL-listed) Current operating per contact max. Diagnostics Status indication LED Installation Connection Stripping length (jacket) Mounting set Device protection Electrical Additional condition protection degree	60 V 30 V 30 V 4 A no 20 mm M8 x 1
Operating voltage AC max. Operating voltage DC max. Operating voltage DC (UL-listed) Operating voltage DC (UL-listed) Current operating per contact max. Diagnostics Status indication LED Installation Connection Stripping length (jacket) Mounting set Device protection Electrical Additional condition protection degree Pollution Degree	60 V 30 V 30 V 4 A no 20 mm M8 x 1 inserted, screwed 3
Operating voltage AC max. Operating voltage DC max. Operating voltage DC (UL-listed) Operating voltage DC (UL-listed) Current operating per contact max. Diagnostics Status indication LED Installation Connection Stripping length (jacket) Mounting set Device protection Electrical Additional condition protection degree Pollution Degree Rated surge voltage	60 V 30 V 30 V 4 A no 20 mm M8 x 1 inserted, screwed
Operating voltage AC max. Operating voltage DC max. Operating voltage DC (UL-listed) Operating voltage DC (UL-listed) Current operating per contact max. Diagnostics Status indication LED Installation Connection Stripping length (jacket) Mounting set Device protection Electrical Additional condition protection degree Pollution Degree Rated surge voltage Material group (IEC 60664-1)	60 V 30 V 30 V 4 A no 20 mm M8 x 1 inserted, screwed 3
Operating voltage AC max. Operating voltage DC max. Operating voltage DC (UL-listed) Operating voltage DC (UL-listed) Current operating per contact max. Diagnostics Status indication LED Installation Connection Stripping length (jacket) Mounting set Device protection Electrical Additional condition protection degree Pollution Degree Rated surge voltage Material group (IEC 60664-1) Mechanical data Material data	60 V 30 V 30 V 4 A no 20 mm M8 x 1 inserted, screwed 3 1,5 kV 1
Operating voltage AC max. Operating voltage DC max. Operating voltage DC (UL-listed) Operating voltage DC (UL-listed) Current operating per contact max. Diagnostics Status indication LED Installation Connection Stripping length (jacket) Mounting set Device protection Electrical Additional condition protection degree Pollution Degree Rated surge voltage Material group (IEC 60664-1) Mechanical data Material data Coating locking	60 V 30 V 30 V 4 A no 20 mm M8 x 1 inserted, screwed 3 1,5 kV 1 Nickeled
Operating voltage AC max. Operating voltage DC max. Operating voltage DC max. Operating voltage AC (UL-listed) Operating voltage DC (UL-listed) Current operating per contact max. Diagnostics Status indication LED Installation Connection Stripping length (jacket) Mounting set Device protection Electrical Additional condition protection degree Pollution Degree Rated surge voltage Material group (IEC 60664-1) Mechanical data Material data Coating locking Coating of fitting	60 V 30 V 30 V 4 A no 20 mm M8 x 1 inserted, screwed 3 1,5 kV I Nickeled nickel plated
Operating voltage AC max. Operating voltage DC max. Operating voltage DC (UL-listed) Operating voltage DC (UL-listed) Current operating per contact max. Diagnostics Status indication LED Installation Connection Stripping length (jacket) Mounting set Device protection Electrical Additional condition protection degree Pollution Degree Rated surge voltage Material group (IEC 60664-1) Mechanical data Material data Coating locking Coating of fitting Material gasket	60 V 30 V 30 V 4 A no 20 mm M8 x 1 inserted, screwed 3 1,5 kV I Nickeled nickel plated FKM
Operating voltage AC max. Operating voltage DC max. Operating voltage DC max. Operating voltage AC (UL-listed) Operating voltage DC (UL-listed) Current operating per contact max. Diagnostics Status indication LED Installation Connection Stripping length (jacket) Mounting set Device protection Electrical Additional condition protection degree Pollution Degree Rated surge voltage Material group (IEC 60664-1) Mechanical data Material data Coating locking Coating of fitting	60 V 30 V 30 V 4 A no 20 mm M8 x 1 inserted, screwed 3 1,5 kV I Nickeled nickel plated

The information in this Product-PDF has been compiled with the utmost care. Liability for the correctness completeness and topicality of the information is restricted to gross negligence. Version: 2024-05-18



Mechanical data | Mounting data

Mounting method	inserted, screwed, Shaking protection	
Environmental characteristics Climatic		
Operating temperature min.	-25 °C	
Operating temperature max.	85 °C	
Additional condition temperature range	depending on cable quality	
Conformity		
Product standard	DIN EN 61076-2-114 (M8)	
Installation Cable		
Cable identification	C01	
Cable Type	621 2	
Jacket Color	2 black	
Type of Certificate	cURus	
Amount stranding		
	4 wires twisted	
Stranding	brown, black, blue, white	
wire arrangement		
Cable weigth	32,01 g/m	
Material jacket	PUR	
Shore hardness jacket	85 ± 5 Shore A	
Freedom from ingredients (jacket)	lead-free, cadmium-free, CFC-free, silicone-free	
Outer-diameter (jacket)	4,6 mm	
Tolerance outer diameter (sheath)	±5%	
Material wire insulation	PVC	
Amount wires	4	
Outer diameter insulation	1,25 mm	
Outer diameter tolerance core insulation	± 5 %	
Shore hardness wire insulation	43 ± 5 Shore D	
Material properties wire insulation	good machinability	
Ingredient freeness wire insulation	lead-free, cadmium-free, CFC-free, silicone-free	
Amount strands (wire)	32	
Diameter of single wires	0,1 mm	
Conductor crosssection (wire)	0,25 mm ²	
Material conductor wire	Stranded copper wire, bare	
Conductor type (wire)	strand class 6	
Traversing distance (C-track)	5 m @ 25 °C horizontal	
Travel speed (C-track)	2 Mio. @ 25 °C	
Nominal voltage AC max.	300 V	
Current load capacity (standard)	to DIN VDE 0298-4	
Current load capacity min. wire	3,6 A	
Electrical resistance line constant wire	79 Ω/km @ 20 °C	
AC withstand voltage (wire - wire)	2 kV @ 60 s	
Power frequency withstand voltage (wire - jacket)	2 kV @ 60 s	
Min. operating temperature (static)	-30 °C	
Max. operating temperature (fixed)	80 °C	
Operating temperature min. (dynamic)	-5 °C	
Operating temperature max. (dynamic)	80 °C	
UV resistance	DIN EN ISO 4892-2 A	
Flame resistance	IEC 60332-2-2 UL 1581 § 1090 UL 1581 § 1100 FT2	
chemical resistance	Good, application-related testing	
Gasoline resistance	Good, application-related testing	
Oil resistance	Good, application-related testing DIN EN 60811-404	

The information in this Product-PDF has been compiled with the utmost care. Liability for the correctness completeness and topicality of the information is restricted to gross negligence. Version: 2024-05-18



Bending radius (fixed) Bending radius (dynamic) 10 x Outer diameter

15 x Outer diameter

The information in this Product-PDF has been compiled with the utmost care. Liability for the correctness completeness and topicality of the information is restricted to gross negligence. Version: 2024-05-18