

## M8 female 0° A-cod. with cable

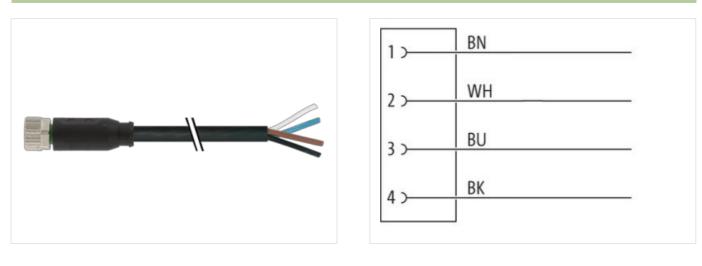
PUR 4x0.25 bk UL/CSA 5m

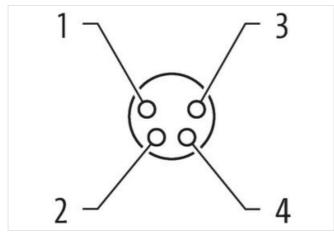
## **▲ NOTICE ▲** PRODUCT IS DISCONTINUED. PLEASE HAVE A LOOK AT THE ALTERNATIVE PRODUCTS.

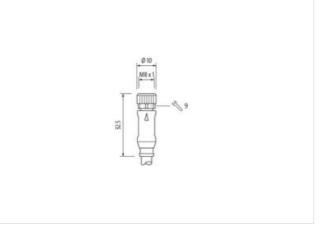
Female straight M8, 4-pole Art-No. 7005 - M8 Lite - (plastic hexagonal screw) on request with cable sleeves Plastic housings with good resistance against chemicals and oils. The resistance to aggressive media should be individually tested for your application. Further details on request. Further cable lengths on request.

## Link to Product

Illustration







Product may differ from Image



The information in this Product-PDF has been compiled with the utmost care. Liability for the correctness completeness and topicality of the information is restricted to gross negligence. Version: 2024-05-05



| Side 1         Tightening torque         Mounting method         Coating contact         Family construction form         Thread         suitable for corrugated tube (internal Ø)         Coding         Material contact | 0,4 Nm<br>inserted, screwed<br>gold plated<br>M8<br>M8 x 1<br>6,5 mm<br>A |
|--|---|
| Mounting method<br>Coating contact<br>Family construction form<br>Thread<br>suitable for corrugated tube (internal Ø)<br>Coding  | inserted, screwed<br>gold plated<br>M8<br>M8 x 1<br>6,5 mm<br>A           |
| Mounting method<br>Coating contact<br>Family construction form<br>Thread<br>suitable for corrugated tube (internal Ø)<br>Coding  | inserted, screwed<br>gold plated<br>M8<br>M8 x 1<br>6,5 mm<br>A           |
| Coating contact<br>Family construction form<br>Thread<br>suitable for corrugated tube (internal Ø)<br>Coding   | M8<br>M8 x 1<br>6,5 mm<br>A   |
| Family construction form         Thread         suitable for corrugated tube (internal Ø)         Coding   | M8<br>M8 x 1<br>6,5 mm<br>A   |
| suitable for corrugated tube (internal Ø)<br>Coding  | 6,5 mm<br>A   |
| Coding   | A   |
|  |   |
| Material contact   |   |
|  | Copper alloy  |
| Material   | PUR   |
| No. of poles   | 4   |
| Width across flats   | SW9   |
| Degree of protection (EN IEC 60529)  | IP65, IP66K, IP67   |
| Side 2   |   |
| Stripping length (jacket)  | 20 mm   |
| Coating contact  | gold plated   |
| Family construction form   | free cable end  |
| Commercial data  |   |
| ECLASS-6.0   | 27279218  |
| ECLASS-6.1   | 27279218  |
| ECLASS-7.0   | 27279218  |
| ECLASS-8.0   | 27279218  |
| ECLASS-9.0   | 27060311  |
| ECLASS-10.1  | 27060311  |
| ECLASS-11.1  | 27060311  |
| ECLASS-12.0  | 27060311  |
| ETIM-5.0   | EC001855  |
| customs tariff number  | 85444290  |
| GTIN   | 4048879229340   |
| Packaging unit   | 1   |
| Electrical data   Supply   |   |
| Operating voltage AC max.  | 50 V  |
| Operating voltage DC max.  | 60 V  |
| Operating voltage AC (UL-listed)   | 30 V  |
| Operating voltage DC (UL-listed)   | 30 V  |
| Current operating per contact max.   | 4 A   |
| Diagnostics  |   |
| Status indication LED  | no  |
| Installation   Connection  |   |
| Stripping length (jacket)  | 20 mm   |
| Mounting set   | 20 mm<br>M8 x 1   |
|  |   |
| Device protection   Electrical   |   |
| Additional condition protection degree   | inserted, screwed   |
| Pollution Degree   | 3   |
| Rated surge voltage  | 1,5 kV  |
| Material group (IEC 60664-1)   |   |
| Mechanical data   Material data  |   |
| Coating locking  | Nickeled  |
| Coating of fitting   | nickel plated   |
| Material gasket  | FKM   |

The information in this Product-PDF has been compiled with the utmost care. Liability for the correctness completeness and topicality of the information is restricted to gross negligence. Version: 2024-05-05



| La déservation de la                              | 7  |
|---|--|
| Locking material                                  | Zinc die-casting   |
| Material screw connection                         | Zinc die-casting   |
| Mechanical data   Mounting data                   |  |
| Mounting method                                   | inserted, screwed, Shaking protection  |
| Environmental characteristics   Climatic          |  |
| Operating temperature min.                        | -25 °C   |
| Operating temperature max.                        | 85 ℃   |
| Additional condition temperature range            | depending on cable quality   |
| Important installation notes                      |  |
| Note on strain relief                             | Protect the connectors by suitable measures from mechanical loads, e.g. by the usage of cable ties.    |
|   | Attention: Observe the permissible bending radii when laying cables, as the IP protection class can be |
| Note on bending radius                            | endangered by excessive bending forces.  |
| Conformity  |  |
| Product standard                                  | DIN EN 61076-2-104 (M8)  |
| Installation   Cable                              |  |
| Cable identification                              | 621  |
| Cable Type  | 2  |
| Jacket Color                                      | black  |
| Type of Certificate                               | cURus  |
| Amount stranding                                  | 1  |
| Stranding   | 4 wires twisted  |
| wire arrangement                                  | brown, black, blue, white  |
| Traversing distance (C-track)                     | 5 m @ 25 °C   horizontal   |
| Cable weigth                                      | 32,01 g/m  |
| Material jacket                                   | PUR  |
| Shore hardness jacket                             | 85 ± 5 Shore A   |
| Freedom from ingredients (jacket)                 | lead-free, cadmium-free, CFC-free, silicone-free   |
| Outer-diameter (jacket)                           | 4,6 mm   |
| Tolerance outer diameter (sheath)                 | ± 5 %  |
| Material wire insulation                          | PVC  |
| Amount wires                                      | 4  |
| Outer diameter insulation                         | 1,25 mm  |
| Outer diameter tolerance core insulation          | ± 5 %  |
| Shore hardness wire insulation                    | 43 ± 5 Shore D   |
| Material properties wire insulation               | good machinability   |
| Ingredient freeness wire insulation               | lead-free, cadmium-free, CFC-free, silicone-free   |
| Amount strands (wire)                             | 32   |
| Diameter of single wires                          | 0,1 mm   |
| Conductor crosssection (wire)                     | 0,25 mm <sup>2</sup>   |
| Material conductor wire                           | Stranded copper wire, bare   |
| Conductor type (wire)                             | strand class 6   |
| Nominal voltage AC max.                           | 300 V  |
| Current load capacity (standard)                  | to DIN VDE 0298-4  |
| Current load capacity min. wire                   | 3,6 A  |
| Electrical resistance line constant wire          | 79 Ω/km @ 20 °C  |
| AC withstand voltage (wire - wire)                | 2 kV @ 60 s  |
| Power frequency withstand voltage (wire - jacket) | 2 kV @ 60 s  |
| Min. operating temperature (static)               | -30 °C   |
| Max. operating temperature (fixed)                | 80 °C  |
| Operating temperature min. (dynamic)              | -5 °C  |
| Operating temperature max. (dynamic)              | 80 °C  |
| UV resistance                                     | DIN EN ISO 4892-2 A  |

The information in this Product-PDF has been compiled with the utmost care. Liability for the correctness completeness and topicality of the information is restricted to gross negligence. Version: 2024-05-05



 Flame resistance
 IEC 60332-2-2 | UL 1581 § 1090 | UL 1581 § 1100 FT2

 chemical resistance
 Good, application-related testing

 Gasoline resistance
 Good, application-related testing

 Oil resistance
 Good, application-related testing | DIN EN 60811-404

 Bending radius (fixed)
 10 x Outer diameter

 Bending radius (dynamic)
 15 x Outer diameter

 Travel speed (C-track)
 2 Mio. @ 25 °C

The information in this Product-PDF has been compiled with the utmost care. Liability for the correctness completeness and topicality of the information is restricted to gross negligence. Version: 2024-05-05