

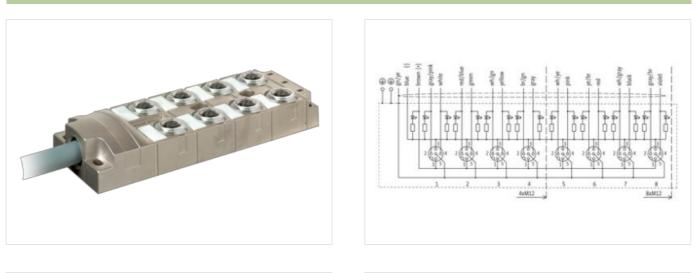
MVP-METALL, 8XM12, 5POLE, PRE-WIRED CABLE

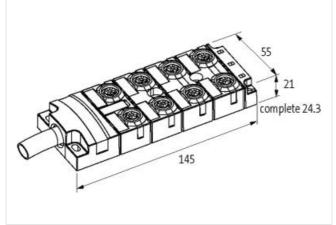
15.0m PUR 16x0,34+3X0.75, UL/CSA

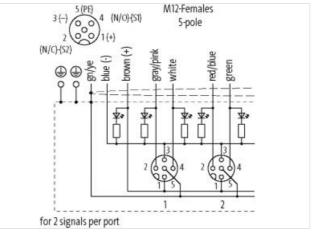
8-way, 5-pole 15.0 m shielded Replaces identical product (Art.No. 27514) with LED for digital PNP-signals 24 V DC Further cable lengths on request.

Link to Product

Illustration







Product may differ from Image



Commercial data		
ECLASS-6.0	27279219	
ECLASS-6.1	27279219	
ECLASS-7.0	27279219	
ECLASS-8.0	27279219	

The information in this Product-PDF has been compiled with the utmost care. Liability for the correctness completeness and topicality of the information is restricted to gross negligence. Version: 2024-04-17



	07440400
ECLASS-9.0	27440108
ECLASS-10.1	27440108
ECLASS-11.1	27440108
ECLASS-12.0	27440108
ETIM-5.0	EC002585
customs tariff number	85444290
GTIN	4048879352215
Packaging unit	1
Electrical data Supply	
Operating voltage DC	24 V
Current operating per contact max.	4 A
Installation Connection	
Mounting set	M12 x 1
Device protection Electrical	
Degree of protection (EN IEC 60529)	IP65, IP67, IP68
Mechanical data Material data	
Coating housing	Nickeled
Material housing	Zinc die-casting
Mechanical data Mounting data	
Mounting method	Schraubgewinde
Environmental characteristics Climatic	
· ·	
Operating temperature min.	-25 °C
Operating temperature max.	90 °C
Additional condition temperature range	depending on cable quality
Installation Cable	
Cable identification	401
Jacket Color	gray
Type of Certificate	cURus
Amount stranding	1
Stranding	3 wires twisted
Stranding factor min.	80 mm
Stranding factor max.	80 mm
Amount stranding (type 2)	1
Stranding (type 2)	16 wires around Stranding combination counter-rotating twisted
Stranding factor min. (type 2)	120 mm
Stranding factor max. (type 2)	120 mm
Cable shielding (type)	copper braid, tinned
Cable shielding (coverage)	80 %
Banding	Fleece
wire arrangement	(gray-pink, violet, brown-gray, black, gray-white, red, brown-yellow, pink, yellow-white, gray, brown-green, yellow, green-white, green, red-blue, white), brown, blue, green-yellow
No. of bending cycles (C-track)	5 Mio. @ 25 °C
Cable weigth	237,6 g/m
Material jacket	PUR
Shore hardness jacket	94 ± 5 Shore A
Freedom from ingredients (jacket)	lead-free, cadmium-free, CFC-free, halogen-free, silicone-free, LABS-free
Outer-diameter (jacket)	11,7 mm
Tolerance outer diameter (sheath)	± 5 %
Material wire insulation	PP
Amount wires	3
Outer diameter insulation	2,6 mm ± 5 %

The information in this Product-PDF has been compiled with the utmost care. Liability for the correctness completeness and topicality of the information is restricted to gross negligence. Version: 2024-04-17



Shore hardness wire insulation	55 ± 5 Shore D		
Ingredient freeness wire insulation	lead-free, cadmium-free, CFC-free, halogen-free, silicone-free		
Amount strands (wire)	96		
Diameter of single wires	0,1 mm		
Conductor crosssection (wire)	0,75 mm ²		
Material conductor wire	Stranded copper wire, bare		
Conductor type (wire)	strand class 6		
Material wire insulation (Data)	PP		
Outer diameter wire insulation (Data)	1,3 mm		
Tolerance outer diameter wire insulation (data)	±5%		
Shore hardness wire insulation (Data)	55 ± 5 Shore D		
Ingredient freeness wire insulation (Data)	lead-free, cadmium-free, CFC-free, halogen-free, silicone-free		
Amount wires (Data)	16		
Amount strands wire (Data)	42		
Diameter of single wires (Data)	0,1 mm		
Conductor crosssection wire (Data)	0,34 mm ²		
Material conductor wire (Data)	Stranded copper wire, bare		
Wire conductor type (Data)	strand class 6		
Traversing distance (C-track)	1,8 m @ 25 °C horizontal		
Current load capacity (standard)	to DIN VDE 0298-4		
Current load capacity min. wire	12 A		
Current load capacity min. Wire (Data)	4 A		
Electrical resistance line constant wire	26 Ω/km @ 20 °C		
Electrical resistance coating wire (Data)	53 Ω/km @ 20 °C		
Max. rated voltage power (conductor - ground)	300 V		
Max. rated voltage power (conductor - conductor)	300 V		
AC withstand voltage power (wire - shield)	2 kV @ 60 s		
Power frequency withstand voltage power (wire - jacket)	2 kV @ 60 s		
AC withstand voltage power (wire - wire)	2 kV @ 60 s		
Min. operating temperature (static)	-40 °C		
Max. operating temperature (fixed)	90 °C		
Operating temperature min. (dynamic)	-40 °C		
Operating temperature max. (dynamic)	90 °C		
Flame resistance	UL 1581 § 1090 UL 1581 § 1100 FT2 IEC 60332-2-2		
chemical resistance	Good, application-related testing		
Gasoline resistance	Good, application-related testing		
Oil resistance	DIN EN 60811-404 Good, application-related testing		
Bending radius (installation)	x Outer diameter		
Bending radius (fixed)	10 x Outer diameter		
Bending radius (dynamic)	12 x Outer diameter		
Connection type 2			
Family construction form	free cable end		
No. of poles	16		
Family construction form	M12		
Gender	female		
Color contact carrier	black		
Coding	A		
No. of poles	5		
PIN 1	+		
PIN 2	NC S 2		
PIN 3	-		
PIN 4	NO S 1		
rmation in this Product-PDF has been compiled with the utmost care.			

The information in this Product-PDF has been compiled with the utmost care. Liability for the correctness completeness and topicality of the information is restricted to gross negligence. Version: 2024-04-17

isolative of the concerness completeness and topicality of the minimation is restricted to gross negligence. Version: 2024 04 17



PIN 5

ΡE

The information in this Product-PDF has been compiled with the utmost care. Liability for the correctness completeness and topicality of the information is restricted to gross negligence. Version: 2024-04-17