

M12 female 0° A-cod. with cable V2A

PUR 3x0.34 gy UL/CSA+robot+drag ch. 20m

Female straight

M12, 3-pole

Art-No. 7005 - M12 Lite - (plastic hexagonal screw) on request

Stainless steel 1.4305 (V2A)


Plastic housings with good resistance against chemicals and oils.

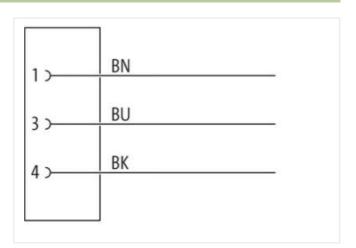
The resistance to aggressive media should be individually tested for your application. Further details on request.

Further cable lengths on request.

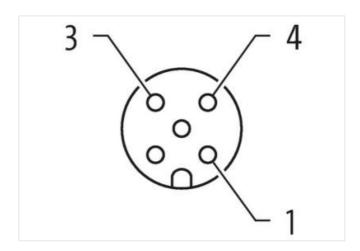
Link to Product

Illustration









Product may differ from Image





20 m Cable length

Side 1

Tightening torque 0,6 Nm

The information in this Product-PDF has been compiled with the utmost care.

Liability for the correctness completeness and topicality of the information is restricted to gross negligence. Version: 2024-04-23



stay connected

Mounting method	inserted, screwed
Family construction form	M12
Thread	M12 x 1
suitable for corrugated tube (internal Ø)	10 mm
Coding	A
No. of poles	3
Width across flats	SW13
Degree of protection (EN IEC 60529)	IP65, IP66K, IP67
Side 2	
Stripping length (jacket)	20 mm
Commercial data	
ECLASS-6.0	27279218
ECLASS-6.1	27279218
ECLASS-7.0	27279218
ECLASS-8.0	27279218
ECLASS-9.0	27060311
ECLASS-10.1	27060311
ECLASS-11.1	27060311
ECLASS-12.0	27060311
ETIM-5.0	EC001855
customs tariff number	85444290
GTIN	4048879315715
Packaging unit	1
Electrical data Supply	
Operating voltage AC max.	250 V
Operating voltage DC max.	250 V
Operating voltage AC (UL-listed)	30 V
Operating voltage DC (UL-listed)	30 V
Current operating per contact max.	4 A
Diagnostics	
Status indication LED	no
Installation Connection	
Stripping length (jacket)	20 mm
Device protection Electrical	
Additional condition protection degree	inserted, screwed
Pollution Degree	3
Rated surge voltage	2,5 kV
Material group (IEC 60664-1)	1
Mechanical data Material data	
Material housing	PUR
Locking material	Stainless steel 1.4305 (V2A)
Mechanical data Mounting data	
Mounting method	inserted, screwed, Shaking protection
Environmental characteristics Climatic	
Operating temperature min.	-25 °C
Operating temperature max.	85 °C
Additional condition temperature range	depending on cable quality
Conformity	
Product standard	DIN EN 61076-2-101 (M12)
Installation Cable	

The information in this Product-PDF has been compiled with the utmost care. Liability for the correctness completeness and topicality of the information is restricted to gross negligence. Version: 2024-04-23



stay connected

Jacket Color Type of Certificate URUS Amount stranding 1 Stranding 3 wires wiseted Wire arrangement No. of bending cycles (C-track) 10 Mio. @ 25 °C Cablie weight 29,7 g/m Multertal jacket PUR Shore hardness jacket Freedom from ingredients (jacket) Outer-diameter (jacket) URUS Amount wires 3 Outer diameter (jacket) 15 % Shore Name (jacket) 16 % Shore hardness yet insulation PP Amount wires 3 Outer diameter insulation 1, 25 mm Outer d	Cable identification	253
Type of Certificate cUFfus Amount stranding 1 Stranding 3 wires twisted wire arrangement brown, black, blue No. of bending cycles (C-track) 10 Mio. @ 25 °C Cable weight 29,7 g/m Material packet PUR Froedom from ingradients (jacket) lead-free, cadmium-free, CFC-free, halogen-free, silicone-free Outer-diameter (jacket) 4,3 mm Toferance outer diameter (sheath) 2,5 % Material wire insulation PP Amount wires 3 Outer diameter insulation 1,25 mm Ingredient freeness wire insulation 1,25 mm Outer diameter to fire insulation 1,25 mm Ingredient freeness wire insulation 1,25 mm	Cable Type	5
Amount stranding 1 Stranding 3 wires twisted Wire arrangement brown, black, blue No. of bending cycles (C-track) 10 Mio. @ 25 °C Gable weight 29,7 g/m Malerial jacket PUR Shore hardness jacket 58 8.2 Shore D Freedom from ingredients (jacket) 4,3 mm Tolerance outer diameter (jacket) 4,3 mm Tolerance outer diameter (jacket) 4.3 mm Tolerance outer diameter (jacket) 4.5 % Material wire insulation PP Amount wires 3 Outer diameter insulation 77 4 ± 3 Shore D Ingredient freeness wire insulation 77 4 ± 3 Shore D Ingredient freeness wire insulation 77 4 ± 3 Shore D Ingredient freeness wire insulation 77 4 ± 3 Shore D Ingredient freeness wire insulation 78 4 ± 3 Shore D Ingredient freeness wire insulation 79 4 ± 3 Shore D Ingredient	Jacket Color	gray
Stranding 3 wires twisted	Type of Certificate	cURus
wire arrangement brown, black, blue No. of bending cycles (C-track) 10 Mis. Ø 25 °C Cable weight 29, 7g m Material jacket PUR Shore hardness jacket 58 ± 3 Shore D Freedom from ingredients (jacket) Outer-diameter (jacket) 4,3 mm Tolerance outer diameter (sheath) Material wire insulation PP Anount wives 3 Outer diameter tolerance core insulation PP Anount wives 3 Outer diameter tolerance core insulation 1,25 mm Outer diameter for ensulation 1,25 mm Outer diameter of ensulation 1,25 mm Outer diameter for ensulation 1,25 mm Outer diameter of ensulation of e	Amount stranding	1
No. of bending cycles (C-track) 29,7 g/m Shore hardness jacket PUR Shore hardness jacket S8 ± 3 Shore D Freedom from ingredients (jacket) Lead-free, cadmium-free, CFC-free, halogen-free, silicone-free Outer-diameter (jacket) 1,3 mm Tolerance outer diameter (sheath) 2 5 % Material wrie insulation PP Amount wries 3 Outer diameter insulation PP Amount wries 3 Outer diameter insulation 1,25 mm Outer diameter viberance core insulation 1,25 mm Outer diameter viberance swire insulation 1,25 mm Outer diameter viberance viberance 1,25 mm Outer diameter viberance viberance 1,25 mm Outer diameter viberance 1,25 kW @ 60 s Min. operating temperature (static) 1,25 kW @ 60 s Min. operating temperature (static) 1,25 kW @ 60 s Min. operating temperature min. (dynamic) 1,25 kW @ 60 s Min. operating temperature min. (dynamic) 1,25 kW @ 60 s Min. operating temperature min. (dynamic) 1,25 kW @ 60 s Min. operating temperature min. (dynamic) 1,25 kW @ 60 s Min. operating temperature min. (dynamic) 1,25 kW @ 60 s Min. operating temperature min. (dynamic) 1,25 kW @ 60 s Min. operating temperature min. (dynamic) 1,25 kW @ 60 s Min. operating temperature min. (dynamic) 1,25 kW @ 60 s Min. operatin	Stranding	3 wires twisted
Cable weight 29,7 g/m Material jacket PUR Material jacket 58 ± 3 Shore D Freedom from ingredients (jacket) lead-free, cadmium-free, CFC-free, halogen-free, silicone-free Outer-diameter (jacket) ± 5 % Material wire insulation PP Amount wires 3 Outer diameter insulation 1,26 mm Outer diameter tolerance core insulation ± 5 % Shore hardness wire insulation 7 ± 5 % Shore hardness wire insulation 7 ± 5 % Shore hardness wire insulation 1,26 mm Outer diameter tolerance core insulation 2 ± 5 % Shore hardness wire insulation 1,26 mm Ingredient freeness wire insulation 1,26 mm Outer diameter swire insulation 1,26 mm Outer diameter swire insulation 1,25 mm Outer diameter of single wires 0,1 mm Conductor Urban (wire) 42 Diameter of single wires 0,1 mm Material conductor wire Stranded copper wire, bare Conductor type (wire) 5 m @ 25 % (b horizontal Current lo	wire arrangement	brown, black, blue
Material jacket PUR Shore hardness jacket 58 ± 3 Shore D Freedom from Ingredients (jacket) 4.3 mm Tolerance outer diameter (jacket) 4.3 mm Tolerance outer diameter (sheath) ± 5 % Material wire insulation PP Amount wires 3 Outer diameter insulation 1.25 mm Shore hardness wire insulation 74 ± 3 Shore D Ingredient freeness wire insulation 74 ± 3 Shore D Ingredient freeness wire insulation 1.25 mm Amount strands (wire) 42 Diameter of single wires 0.1 mm Conductor crosssection (wire) 0.34 mm² Material conductor wire Stranded copper wire, bare Conductor type (wire) 5 m @ 25 °C horizontal Current load capacity (standard) to DIN VDE 0298-4 Current load capacity min. wire 6 A Electrical resistance line constant wire 60 ΩKm @ 20 °C Nominal voltage power AC max. 300 V Power frequency withstand voltage power (wire - wire) 2,5 kV @ 60 s AC withstand voltage power (wire - wire) 80 °C / 90 °C	No. of bending cycles (C-track)	10 Mio. @ 25 °C
Shore hardness jacket 58 ± 3 Shore D Freedom from ingredients (jacket) lead-free, cadmium-free, CFC-free, halogen-free, silicone-free Outer-diameter (jacket) 4,3 mm Tolerance outer diameter (sheath) ± 5 % Material wire insulation PP Annount wires 3 Outer diameter insulation 1,25 mm Outer diameter behavior of the properties of the prope	Cable weigth	29,7 g/m
Freedom from ingredients (jacket) lead-free, cadmium-free, CFC-free, halogen-free, silicone-free	Material jacket	PUR
Outer-diameter (jacket) 4,3 mm Tolerance outer diameter (sheath) ± 5 % Material wire insulation PP Amount wires 3 Outer diameter Insulation ± 5 % Shore hardness wire insulation ± 5 % Shore hardness wire insulation 74 ± 3 Shore D Ingredient freeness wire insulation lead-free, cadmium-free, CFC-free, halogen-free, silicone-free Amount strands (wire) 42 Diameter of single wires 0,1 mm Conductor strands (wire) 0,34 mm² Material conductor wire Stranded copper wire, bare Conductor type (wire) strand class 6 Traversing distance (C-track) 5 m @ 25 °C horizontal Current load capacity (standard) to DIN VDE 0298-4 Current load capacity wini. wire 6 A Electrical resistance line constant wire 60 Qkm @ 20 °C Nominal voltage power AC max. 300 V Power frequency withstand voltage power (wire - wire) 2,5 kV @ 60 s Min. operating temperature (fixed) 80 °C / 90 °C @ 10000 h Operation Operating temperature mix. (dynamic) 80 °C / 90 °C @ 10000 h Opera	Shore hardness jacket	58 ± 3 Shore D
Tolerance outer diameter (sheath) ± 5 % Material wire insulation PP Amount wires 3 Outer diameter Insulation 1,25 mm Outer diameter Insulation ± 5 % Shore Pardness wire insulation ± 5 % Shore Pardness wire insulation 1,45 mm Outer diameter tolerance core insulation ± 5 % Shore Pardness wire insulation 10 lead-free, cadmium-free, CFC-free, halogen-free, silicone-free Amount strands (wire) 42 Diameter of single wires 0,1 mm Conductor crosssection (wire) 0,34 mm² Material conductor wire Strande class 6 Traversing distance (C-track) 5 m @ 25 °C horizontal Current load capacity (standard) to DIN VDE 0298-4 Current load capacity min. wire 6 A Electrical resistance line constant wire 60 M/km @ 20 °C Nominal voltage power AC max. 300 ∨ Power frequency withstand voltage power (wire - wire) 2,5 kV @ 60 s Max. operating temperature (static) 40 °C Max. operating temperature (static) 40 °C Max. operating temperature min. (dynamic) 25 °C Operating temperature min. (dynamic) 25 °C Operating temperature min. (dynamic) 25 °C Operating temperature min. (dynamic) 36 °C / 90 °C @ 10000 h Operation Din Ensistance Good, application-related testing Oil resistance Din Ending (fixed) 5 × Outer diameter Bending radius (fixed) 5 × Outer diameter Bending radius (fixed) 10 × Outer diameter Bending radius (fixed) 35 cycles/min	Freedom from ingredients (jacket)	lead-free, cadmium-free, CFC-free, halogen-free, silicone-free
Material wire insulation PP Amount wires 3 Outer diameter insulation 1,25 mm Outer diameter tolerance core insulation ± 5 % Shore hardness wire insulation 74 ± 3 Shore D Ingredient freeness wire insulation lead-free, cadmium-free, CFC-free, halogen-free, silicone-free Amount strands (wire) 42 Diameter of single wires 0,1 mm Conductor crosssection (wire) 0,34 mm² Material conductor wire Stranded copper wire, bare Conductor type (wire) strand class 6 Traversing distance (C-track) 5 m @ 25 °C horizontal Current load capacity (standard) to DIN VDE 298-4 Current load capacity (standard) to DIN VDE 298-4 Current load capacity min. wire 6 A Electrical resistance line constant wire 60 Ωkm @ 20 °C Nominal voltage power AC max. 300 V Power frequency withstand voltage power (wire - wire) 2,5 kV @ 60 s Min. operating temperature (static) -40 °C Max. operating temperature (fixed) 80 °C / 90 °C@ 10000 h Operation Operating temperature min. (dynamic)	Outer-diameter (jacket)	4,3 mm
Amount wires 3 Outer dameter insulation 1,25 mm Outer diameter tolerance core insulation ± 5 % Shore hardness wire insulation 7 ± 3 Shore D Ingredient freeness wire insulation lead-free, cadmium-free, CFC-free, halogen-free, silicone-free Amount strands (wire) 42 Diameter of single wires 0,1 mm Conductor orosssection (wire) 0,34 mm² Material conductor wire Stranded copper wire, bare Conductor type (wire) strand class 6 Traversing distance (C-track) 5 m @ 25 °C horizontal Current load capacity (standard) to DIN VDE 0298-4 Current load capacity (with standard) 60 Ωkm @ 20 °C Nominal voltage power AC max. 300 V Power frequency withstand voltage power (wire - wire) 2,5 kV @ 60 s Min. operating temperature (static) 40 °C Max. operating temperature (fixed) 80 °C / 90 °C @ 10000 h Operation Operating te	Tolerance outer diameter (sheath)	± 5 %
Outer diameter Insulation 1,25 mm Outer diameter tolerance core insulation ± 5 % Shore hardness wire insulation 74 ± 3 Shore D Ingredient freeness wire insulation lead-free, cadmium-free, CFC-free, halogen-free, silicone-free Amount strands (wire) 42 Diameter of single wires 0.1 mm Conductor crosssection (wire) 0,34 mm² Material conductor wire Stranded copper wire, bare Conductor type (wire) strand class 6 Traversing distance (C-track) 5 m @ 25 °C horizontal Current load capacity (standard) to DIN DE 0298-4 Current load capacity (standard) to DIN DE 0298-4 Current load capacity min. wire 6 A Electrical resistance line constant wire 60 Ωkm @ 20 °C Nominal voltage power AC max. 300 V Power frequency withstand voltage power (wire - wire) 2,5 kV @ 60 s AC withstand voltage power (wire - wire) 2,5 kV @ 60 s Min. operating temperature (fixed) 80 °C / 90 °C @ 10000 h Operation Operating temperature min. (dynamic) -25 °C Operating temperature max. (dynamic) -25 °C	Material wire insulation	PP
Outer diameter tolerance core insulation ± 5 % Shore hardness wire insulation 74 ± 3 Shore D Ingredient freeness wire insulation lead-free, cadmium-free, CFC-free, halogen-free, sillicone-free Amount strands (wire) 42 Diameter of single wires 0,1 mm Conductor crosssection (wire) 0,34 mm² Material conductor wire Stranded copper wire, bare Conductor type (wire) strand class 6 Traversing distance (C-track) 5 m @ 25 °C horizontal Current load capacity (standard) to DIN VDE 0298-4 Current load capacity min, wire 6 A Electrical resistance line constant wire 60 Ω/km @ 20 °C Nominal voltage power AC max. 300 V Power frequency withstand voltage power (wire - wire) 2,5 kV @ 60 s AC withstand voltage power (wire - wire) 2,5 kV @ 60 s Min. operating temperature (fixed) 80 °C / 90 °C @ 10000 h Operation Operating temperature min. (dynamic) -25 °C Operating temperature max. (dynamic) 80 °C / 90 °C @ 10000 h Operation Chemical resistance Good, application-related testing Gasoline resistance Good,	Amount wires	3
Shore hardness wire insulation 74 ± 3 Shore D Ingredient freeness wire insulation lead-free, cadmium-free, CFC-free, halogen-free, silicone-free Amount strands (wire) 42 Diameter of single wires 0,1 mm Conductor crosssection (wire) 0,34 mm² Material conductor wire Stranded copper wire, bare Conductor type (wire) strand class 6 Traversing distance (C-track) 5 m @ 25 °C horizontal Current load capacity (standard) to DIN VDE 0298-4 Current load capacity min. wire 6 A Electrical resistance line constant wire 60 Ω/km @ 20 °C Nominal voltage power AC max. 300 V Power frequency withstand voltage power (wire - wire) 2,5 kV @ 60 s Min. operating temperature (static) -40 °C Max. operating temperature (static) -40 °C Max. operating temperature (fixed) 80 °C / 90 °C @ 10000 h Operation Clame resistance UL 1581 § 1090 IEC 60332-2-2 UL 1581 § 1100 FT2 chemical resistance Good, application-related testing Gasoline resistance Good, application-related testing Oil resistance DIN EN 60811-404	Outer diameter insulation	1,25 mm
Ingredient freeness wire insulation lead-free, cadmium-free, CFC-free, halogen-free, silicone-free Amount strands (wire) 42 Diameter of single wires 0,1 mm Conductor crosssection (wire) 0,34 mm² Material conductor wire Stranded copper wire, bare Conductor type (wire) strand class 6 Traversing distance (C-track) 5 m @ 25 °C horizontal Current load capacity (standard) to DIN VDE 0298-4 Current load capacity (standard) to DIN VDE 0298-4 Current load capacity min. wire 6 A Electrical resistance line constant wire 60 Ω/km @ 20 °C Nominal voltage power AC max. 300 V Power frequency withstand voltage power (wire - wire) 2,5 kV @ 60 s Min. operating temperature (static) -40 °C Max. operating temperature (fixed) 80 °C / 90 °C @ 10000 h Operation Operating temperature min. (dynamic) -25 °C Operating temperature max. (dynamic) 80 °C / 90 °C @ 10000 h Operation Flame resistance Good, application-related testing Gasoline resistance DIN EN 60811-404 Good, application-related testing Bending radius (fixed) 5 x Outer diameter Bending radius (dynamic) 10 x Outer diameter No. of torsion cycles 1 Mio. Torsion speed 35 cycles/min	Outer diameter tolerance core insulation	± 5 %
Amount strands (wire) 42 Diameter of single wires 0,1 mm Conductor crosssection (wire) 0,34 mm² Material conductor wire Stranded copper wire, bare Conductor type (wire) strand class 6 Traversing distance (C-track) 5 m @ 25 °C horizontal Current load capacity (standard) to DIN VDE 0298-4 Current load capacity (standard) to DIN VDE 0298-4 Electrical resistance line constant wire 60 Ω/km @ 20 °C Nominal voltage power AC max. 300 V Power frequency withstand voltage power (wire - wire) 2,5 kV @ 60 s AC withstand voltage power (wire - wire) 2,5 kV @ 60 s Min. operating temperature (static) -40 °C Max. operating temperature (fixed) 80 °C / 90 °C @ 10000 h Operation Operating temperature max. (dynamic) -25 °C Operating temperature max. (dynamic) 80 °C / 90 °C @ 10000 h Operation Flame resistance UL 1581 § 1090 IEC 60332-2-2 UL 1581 § 1100 FT2 chemical resistance Good, application-related testing Gasoline resistance DIN EN 68811-404 Good, application-related testing Bending radius (fixed) 5 × Outer diameter Bending radius (dynamic) 10 × Outer diameter No. of torsion cycles 1 Min. Torsion speed 35 cycles/min	Shore hardness wire insulation	74 ± 3 Shore D
Diameter of single wires 0,1 mm Conductor crosssection (wire) 0,34 mm² Material conductor wire Stranded copper wire, bare Conductor type (wire) strand class 6 Traversing distance (C-track) 5 m @ 25 °C horizontal Current load capacity (standard) to DIN VDE 0298-4 Current load capacity min. wire 6 A Electrical resistance line constant wire 60 \(\Omega \text{km} \) @ 20 °C Nominal voltage power AC max. 300 V Power frequency withstand voltage power (wire - wire) 2,5 kV @ 60 s Min. operating temperature (static) 40 °C Max. operating temperature (static) 40 °C Max. operating temperature (static) 25 °C Operating temperature min. (dynamic) 25 °C Operating temperature max. (dynamic) 80 °C / 90 °C @ 10000 h Operation Flame resistance UL 1581 § 1090 IEC 60332-2-2 UL 1581 § 1100 FT2 chemical resistance Good, application-related testing Gasoline resistance DIN EN 60811-404 Good, application-related testing Bending radius (fixed) 5 x Outer diameter Bending radius (fixed) 10 x Outer diameter No. of torsion cycles 1 Mio. Torsion speed 35 cycles/min	Ingredient freeness wire insulation	lead-free, cadmium-free, CFC-free, halogen-free, silicone-free
Conductor crosssection (wire) 0,34 mm² Material conductor wire Stranded copper wire, bare Conductor type (wire) strand class 6 Traversing distance (C-track) 5 m @ 25 °C horizontal Current load capacity (standard) to DIN VDE 0298-4 Current load capacity min. wire 6 A Electrical resistance line constant wire 60 Ω/km @ 20 °C Nominal voltage power AC max. 300 V Power frequency withstand voltage power (wire - jacket) 2,5 kV @ 60 s AC withstand voltage power (wire - wire) 2,5 kV @ 60 s Min. operating temperature (static) -40 °C Max. operating temperature (static) -8 °C / 90 °C @ 10000 h Operation Operating temperature min. (dynamic) -25 °C Operating temperature max. (dynamic) 80 °C / 90 °C @ 10000 h Operation Flame resistance UL 1581 § 1090 IEC 60332-2-2 UL 1581 § 1100 FT2 chemical resistance Good, application-related testing Gasoline resistance Good, application-related testing Oil resistance DIN EN 60811-404 Good, application-related testing Bending radius (fixed) 5 x Outer diameter No. of torsion cycles 1 Mio. Torsion speed 35 cycles/min	Amount strands (wire)	42
Material conductor wire Stranded copper wire, bare Conductor type (wire) strand class 6 Traversing distance (C-track) 5 m @ 25 °C horizontal Current load capacity (standard) to DIN VDE 0298-4 Current load capacity min. wire 6 A Electrical resistance line constant wire 60 Ω/km @ 20 °C Nominal voltage power AC max. 300 V Power frequency withstand voltage power (wire - jacket) 2,5 kV @ 60 s AC withstand voltage power (wire - wire) 2,5 kV @ 60 s Max. operating temperature (static) -40 °C Max. operating temperature (fixed) 80 °C / 90 °C @ 10000 h Operation Operating temperature min. (dynamic) -25 °C Operating temperature max. (dynamic) 80 °C / 90 °C @ 10000 h Operation Flame resistance UL 1581 § 1090 IEC 60332-2-2 UL 1581 § 1100 FT2 chemical resistance Good, application-related testing Oil resistance Good, application-related testing Oil resistance DIN EN 60811-404 Good, application-related testing Bending radius (fixed) 5 x Outer diameter Bending radius (dynamic) 10 x Outer diameter No. of torsion cycles 1 Mio. Tor	Diameter of single wires	0,1 mm
Conductor type (wire) strand class 6 Traversing distance (C-track) 5 m @ 25 °C horizontal Current load capacity (standard) to DIN VDE 0298-4 Current load capacity min. wire 6 A Electrical resistance line constant wire 60 Ω/km @ 20 °C Nominal voltage power AC max. 300 V Power frequency withstand voltage power (wire - wire) 2,5 kV @ 60 s Min. operating temperature (static) -40 °C Max. operating temperature (fixed) 80 °C / 90 °C @ 10000 h Operation Operating temperature max. (dynamic) -25 °C Operating temperature max. (dynamic) 80 °C / 90 °C @ 10000 h Operation Flame resistance UL 1581 § 1090 IEC 60332-2-2 UL 1581 § 1100 FT2 chemical resistance Good, application-related testing Gasoline resistance DIN EN 60811-404 Good, application-related testing Bending radius (fixed) 5 x Outer diameter Bending radius (dynamic) 10 x Outer diameter No. of torsion cycles 1 Mio. Torsion speed 35 cycles/min	Conductor crosssection (wire)	0,34 mm ²
Traversing distance (C-track) 5 m @ 25 °C horizontal Current load capacity (standard) to DIN VDE 0298-4 Current load capacity min. wire 6 A Electrical resistance line constant wire 60 Ω/km @ 20 °C Nominal voltage power AC max. 300 V Power frequency withstand voltage power (wire - wire) 2.5 kV @ 60 s AC withstand voltage power (wire - wire) 2.5 kV @ 60 s Min. operating temperature (static) -40 °C Max. operating temperature (fixed) 80 °C / 90 °C @ 10000 h Operation Operating temperature min. (dynamic) -25 °C Operating temperature max. (dynamic) 80 °C / 90 °C @ 10000 h Operation Flame resistance UL 1581 § 1090 IEC 60332-2-2 UL 1581 § 1100 FT2 chemical resistance Good, application-related testing Gasoline resistance DIN EN 60811-404 Good, application-related testing Bending radius (fixed) 5 x Outer diameter Bending radius (dynamic) 10 x Outer diameter No. of torsion cycles 1 Mio. Torsion speed 35 cycles/min	Material conductor wire	Stranded copper wire, bare
Current load capacity (standard) Current load capacity min. wire 6 A Electrical resistance line constant wire 60 Ω/km @ 20 °C Nominal voltage power AC max. 300 V Power frequency withstand voltage power (wire - jacket) AC withstand voltage power (wire - wire) 2,5 kV @ 60 s Min. operating temperature (static) 40 °C Max. operating temperature (fixed) 80 °C / 90 °C @ 10000 h Operation Operating temperature min. (dynamic) -25 °C Operating temperature max. (dynamic) Flame resistance UL 1581 § 1090 IEC 60332-2-2 UL 1581 § 1100 FT2 chemical resistance Good, application-related testing Gasoline resistance DIN EN 60811-404 Good, application-related testing Bending radius (fixed) 5 x Outer diameter Bending radius (dynamic) 10 x Outer diameter No. of torsion cycles 1 Mio. Torsion speed	Conductor type (wire)	strand class 6
Current load capacity min. wire 6 A Electrical resistance line constant wire 60 Ω/km @ 20 °C Nominal voltage power AC max. 300 V Power frequency withstand voltage power (wire - gacket) 2,5 kV @ 60 s AC withstand voltage power (wire - wire) 2,5 kV @ 60 s Min. operating temperature (static) -40 °C Max. operating temperature (fixed) 80 °C / 90 °C @ 10000 h Operation Operating temperature min. (dynamic) -25 °C Operating temperature max. (dynamic) 80 °C / 90 °C @ 10000 h Operation Flame resistance UL 1581 § 1090 IEC 60332-2-2 UL 1581 § 1100 FT2 chemical resistance Good, application-related testing Gasoline resistance Good, application-related testing Oil resistance DIN EN 60811-404 Good, application-related testing Bending radius (fixed) 5 x Outer diameter Bending radius (dynamic) 10 x Outer diameter No. of torsion cycles 1 Mio. Torsion speed 35 cycles/min	Traversing distance (C-track)	5 m @ 25 °C horizontal
Electrical resistance line constant wire 60 Ω/km @ 20 °C Nominal voltage power AC max. 300 V Power frequency withstand voltage power (wire - jacket) 2,5 kV @ 60 s AC withstand voltage power (wire - wire) 2,5 kV @ 60 s Min. operating temperature (static) 40 °C Max. operating temperature (fixed) 80 °C / 90 °C @ 10000 h Operation Operating temperature min. (dynamic) -25 °C Operating temperature max. (dynamic) 80 °C / 90 °C @ 10000 h Operation Flame resistance UL 1581 § 1090 IEC 60332-2-2 UL 1581 § 1100 FT2 chemical resistance Good, application-related testing Gasoline resistance DIN EN 60811-404 Good, application-related testing Bending radius (fixed) 5 x Outer diameter Bending radius (dynamic) 10 x Outer diameter No. of torsion speed 35 cycles/min	Current load capacity (standard)	to DIN VDE 0298-4
Nominal voltage power AC max. 300 V Power frequency withstand voltage power (wire - jacket) AC withstand voltage power (wire - wire) 2,5 kV @ 60 s Min. operating temperature (static) 40 °C Max. operating temperature (fixed) 80 °C / 90 °C @ 10000 h Operation Operating temperature min. (dynamic) -25 °C Operating temperature max. (dynamic) 80 °C / 90 °C @ 10000 h Operation Flame resistance UL 1581 § 1090 IEC 60332-2-2 UL 1581 § 1100 FT2 chemical resistance Good, application-related testing Gasoline resistance Oil resistance DIN EN 60811-404 Good, application-related testing Bending radius (fixed) 5 x Outer diameter Bending radius (dynamic) 10 x Outer diameter No. of torsion speed 35 cycles/min	Current load capacity min. wire	6 A
Power frequency withstand voltage power (wire - wire) AC withstand voltage power (wire wire) AC withstand voltage power (wire wire) AC with and woltage power (wire wire) AC withstand voltage power (wire wire) AC with an ac with a with	Electrical resistance line constant wire	60 Ω/km @ 20 °C
(wire - jacket) AC withstand voltage power (wire - wire) 2,5 kV @ 60 s Min. operating temperature (static) 40 °C Max. operating temperature (fixed) 80 °C / 90 °C @ 10000 h Operation Operating temperature min. (dynamic) -25 °C Operating temperature max. (dynamic) 80 °C / 90 °C @ 10000 h Operation Flame resistance UL 1581 § 1090 IEC 60332-2-2 UL 1581 § 1100 FT2 chemical resistance Good, application-related testing Gasoline resistance Oil resistance DIN EN 60811-404 Good, application-related testing Bending radius (fixed) 5 x Outer diameter Bending radius (dynamic) 10 x Outer diameter No. of torsion cycles 1 Mio. Torsion speed 35 cycles/min	Nominal voltage power AC max.	300 V
Min. operating temperature (static) Max. operating temperature (fixed) 80 °C / 90 °C @ 10000 h Operation Operating temperature min. (dynamic) -25 °C Operating temperature max. (dynamic) 80 °C / 90 °C @ 10000 h Operation Flame resistance UL 1581 § 1090 IEC 60332-2-2 UL 1581 § 1100 FT2 chemical resistance Good, application-related testing Gasoline resistance Oil resistance DIN EN 60811-404 Good, application-related testing Bending radius (fixed) 5 x Outer diameter Bending radius (dynamic) 10 x Outer diameter No. of torsion cycles 1 Mio. Torsion speed	Power frequency withstand voltage power (wire - jacket)	2,5 kV @ 60 s
Max. operating temperature (fixed) Operating temperature min. (dynamic) Operating temperature max. (dynamic) Operating temperature min. (dynamic) UL 1581 § 1000 IEC 60332-2-2 UL 1581 § 1100 FT2 Chemical resistance Good, application-related testing Good, application-related testing Oil resistance DIN EN 60811-404 Good, application-related testing Bending radius (fixed) 5 x Outer diameter Bending radius (dynamic) 10 x Outer diameter No. of torsion cycles 1 Mio. Torsion speed 35 cycles/min	AC withstand voltage power (wire - wire)	2,5 kV @ 60 s
Operating temperature min. (dynamic) Operating temperature max. (dynamic) 80 °C / 90 °C @ 10000 h Operation Flame resistance UL 1581 § 1090 IEC 60332-2-2 UL 1581 § 1100 FT2 chemical resistance Good, application-related testing Gasoline resistance Good, application-related testing Oil resistance DIN EN 60811-404 Good, application-related testing Bending radius (fixed) 5 x Outer diameter Bending radius (dynamic) 10 x Outer diameter No. of torsion cycles 1 Mio. Torsion speed 35 cycles/min	Min. operating temperature (static)	-40 °C
Operating temperature min. (dynamic) Operating temperature max. (dynamic) 80 °C / 90 °C @ 10000 h Operation Flame resistance UL 1581 § 1090 IEC 60332-2-2 UL 1581 § 1100 FT2 chemical resistance Good, application-related testing Gasoline resistance Good, application-related testing Oil resistance DIN EN 60811-404 Good, application-related testing Bending radius (fixed) 5 x Outer diameter Bending radius (dynamic) 10 x Outer diameter No. of torsion cycles 1 Mio. Torsion speed 35 cycles/min	Max. operating temperature (fixed)	80 °C / 90 °C @ 10000 h Operation
Flame resistance UL 1581 § 1090 IEC 60332-2-2 UL 1581 § 1100 FT2 chemical resistance Good, application-related testing Gasoline resistance Good, application-related testing Oil resistance DIN EN 60811-404 Good, application-related testing Bending radius (fixed) 5 x Outer diameter Bending radius (dynamic) 10 x Outer diameter No. of torsion cycles 1 Mio. Torsion speed 35 cycles/min	Operating temperature min. (dynamic)	
chemical resistance Good, application-related testing Gasoline resistance Good, application-related testing Oil resistance DIN EN 60811-404 Good, application-related testing Bending radius (fixed) 5 x Outer diameter Bending radius (dynamic) 10 x Outer diameter No. of torsion cycles 1 Mio. Torsion speed 35 cycles/min	Operating temperature max. (dynamic)	80 °C / 90 °C @ 10000 h Operation
Gasoline resistance Good, application-related testing Oil resistance DIN EN 60811-404 Good, application-related testing Bending radius (fixed) 5 x Outer diameter Bending radius (dynamic) 10 x Outer diameter No. of torsion cycles 1 Mio. Torsion speed 35 cycles/min	Flame resistance	UL 1581 § 1090 IEC 60332-2-2 UL 1581 § 1100 FT2
Oil resistance DIN EN 60811-404 Good, application-related testing Bending radius (fixed) 5 x Outer diameter Bending radius (dynamic) 10 x Outer diameter No. of torsion cycles 1 Mio. Torsion speed 35 cycles/min	chemical resistance	Good, application-related testing
Bending radius (fixed) 5 x Outer diameter Bending radius (dynamic) 10 x Outer diameter No. of torsion cycles 1 Mio. Torsion speed 35 cycles/min	Gasoline resistance	Good, application-related testing
Bending radius (dynamic) 10 x Outer diameter No. of torsion cycles 1 Mio. Torsion speed 35 cycles/min	Oil resistance	DIN EN 60811-404 Good, application-related testing
No. of torsion cycles 1 Mio. Torsion speed 35 cycles/min	Bending radius (fixed)	5 x Outer diameter
Torsion speed 35 cycles/min	Bending radius (dynamic)	10 x Outer diameter
<u> </u>	No. of torsion cycles	1 Mio.
Torsion stress ± 360 °/m	Torsion speed	35 cycles/min
	Torsion stress	± 360 °/m