

## M8 male $0^{\circ}$ / M8 female $90^{\circ}$ A-cod. snap-in LED

PUR 3x0.25 ye UL/CSA+robot+drag ch. 2m


Male straight – female 90°
M8 (Snap In) – M8 (Snap In), 3-pole
2× LED (PNP), (NPN) on request
Further cable lengths on request.

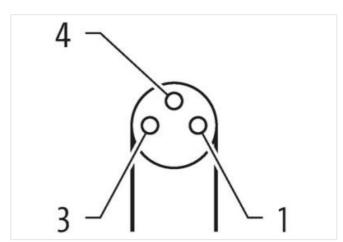
Plastic housings with good resistance against chemicals and oils.

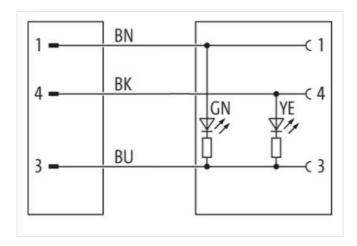
The resistance to aggressive media should be individually tested for your application. Further details on request.

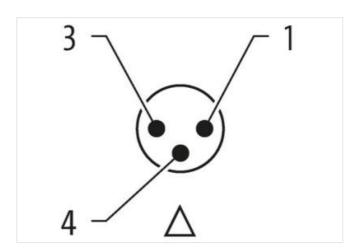
## **Link to Product**

## Illustration





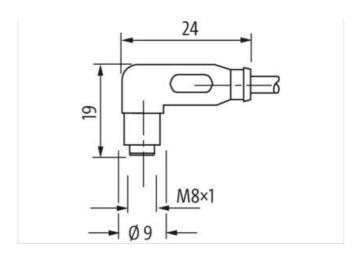






stay connected





Product may differ from Image











Cable length	2 m
Side 1	
Thread	M8
suitable for corrugated tube (internal Ø)	6,5 mm
Commercial data	
ECLASS-6.0	27061801
customs tariff number	85444290
Packaging unit	1
Electrical data   Supply	
Operating voltage DC	24 V
Operating voltage DC min.	18 V
Operating voltage DC max.	30 V
Operating voltage DC max. (UL-listed)	30 V
Current operating per contact max.	4 A
Diagnostics	
Status indication LED	green, yellow
Device protection   Electrical	
Degree of protection (EN IEC 60529)	IP65
Additional condition protection degree	inserted, locked
Pollution Degree	3
Rated surge voltage	0,8 kV
Material group (IEC 60664-1)	I
Mechanical data   Material data	
Material housing	PUR
Mechanical data   Mounting data	
Looking techniques	Snap In
Environmental characteristics   Climatic	
Operating temperature min.	-25 °C
Operating temperature max.	85 °C
Additional condition temperature range	depending on cable quality
Conformity	

The information in this Product-PDF has been compiled with the utmost care. Liability for the correctness completeness and topicality of the information is restricted to gross negligence. Version: 2024-04-25



Product standard DIN EN 61076-2-114 (M8)

Product standard	DIN EN 610/6-2-114 (M8)
Installation   Cable	
Cable identification	050
Cable Type	5
Jacket Color	yellow
Type of Certificate	cURus
Amount stranding	1
Stranding	3 wires twisted
wire arrangement	brown, black, blue
No. of bending cycles (C-track)	10 Mio. @ 25 °C
Cable weigth	26,4 g/m
Material jacket	PUR
Shore hardness jacket	58 ± 3 Shore D
Freedom from ingredients (jacket)	lead-free, cadmium-free, CFC-free, halogen-free, silicone-free
Outer-diameter (jacket)	4,3 mm
Tolerance outer diameter (sheath)	± 5 %
Material wire insulation	PP
Amount wires	3
Outer diameter insulation	1,25 mm
Outer diameter tolerance core insulation	± 5 %
Shore hardness wire insulation	74 ± 3 Shore D
Ingredient freeness wire insulation	lead-free, cadmium-free, CFC-free, halogen-free, silicone-free
Amount strands (wire)	32
Diameter of single wires	0,1 mm
0 1	
Conductor crosssection (wire)	0,25 mm <sup>2</sup>
Material conductor wire	0,25 mm² Stranded copper wire, bare
. ,	· · · · · · · · · · · · · · · · · · ·
Material conductor wire	Stranded copper wire, bare
Material conductor wire  Conductor type (wire)	Stranded copper wire, bare strand class 6
Material conductor wire Conductor type (wire) Traversing distance (C-track)	Stranded copper wire, bare strand class 6 5 m @ 25 °C   horizontal
Material conductor wire  Conductor type (wire)  Traversing distance (C-track)  Current load capacity (standard)  Current load capacity min. wire  Electrical resistance line constant wire	Stranded copper wire, bare  strand class 6  5 m @ 25 °C   horizontal  to DIN VDE 0298-4
Material conductor wire  Conductor type (wire)  Traversing distance (C-track)  Current load capacity (standard)  Current load capacity min. wire	Stranded copper wire, bare strand class 6 5 m @ 25 °C   horizontal to DIN VDE 0298-4 4,5 A
Material conductor wire  Conductor type (wire)  Traversing distance (C-track)  Current load capacity (standard)  Current load capacity min. wire  Electrical resistance line constant wire	Stranded copper wire, bare strand class 6 5 m @ 25 °C   horizontal to DIN VDE 0298-4 4,5 A 79 Ω/km @ 20 °C
Material conductor wire  Conductor type (wire)  Traversing distance (C-track)  Current load capacity (standard)  Current load capacity min. wire  Electrical resistance line constant wire  Nominal voltage power AC max.  Power frequency withstand voltage power	Stranded copper wire, bare strand class 6  5 m @ 25 °C   horizontal  to DIN VDE 0298-4  4,5 A  79 Ω/km @ 20 °C  300 V
Material conductor wire  Conductor type (wire)  Traversing distance (C-track)  Current load capacity (standard)  Current load capacity min. wire  Electrical resistance line constant wire  Nominal voltage power AC max.  Power frequency withstand voltage power (wire - jacket)  AC withstand voltage power (wire - wire)  Min. operating temperature (static)	Stranded copper wire, bare  strand class 6  5 m @ 25 °C   horizontal  to DIN VDE 0298-4  4,5 A  79 Ω/km @ 20 °C  300 V  2,5 kV @ 60 s  -40 °C
Material conductor wire  Conductor type (wire)  Traversing distance (C-track)  Current load capacity (standard)  Current load capacity min. wire  Electrical resistance line constant wire  Nominal voltage power AC max.  Power frequency withstand voltage power (wire - jacket)  AC withstand voltage power (wire - wire)  Min. operating temperature (static)  Max. operating temperature (fixed)	Stranded copper wire, bare  strand class 6  5 m @ 25 °C   horizontal  to DIN VDE 0298-4  4,5 A  79 Ω/km @ 20 °C  300 V  2,5 kV @ 60 s  2,5 kV @ 60 s
Material conductor wire  Conductor type (wire)  Traversing distance (C-track)  Current load capacity (standard)  Current load capacity min. wire  Electrical resistance line constant wire  Nominal voltage power AC max.  Power frequency withstand voltage power (wire - jacket)  AC withstand voltage power (wire - wire)  Min. operating temperature (static)  Max. operating temperature (fixed)  Operating temperature min. (dynamic)	Stranded copper wire, bare  strand class 6  5 m @ 25 °C   horizontal  to DIN VDE 0298-4  4,5 A  79 Ω/km @ 20 °C  300 V  2,5 kV @ 60 s  2,5 kV @ 60 s  -40 °C  80 °C / 90 °C @ 10000 h Operation  -25 °C
Material conductor wire  Conductor type (wire)  Traversing distance (C-track)  Current load capacity (standard)  Current load capacity min. wire  Electrical resistance line constant wire  Nominal voltage power AC max.  Power frequency withstand voltage power (wire - jacket)  AC withstand voltage power (wire - wire)  Min. operating temperature (static)  Max. operating temperature (fixed)  Operating temperature min. (dynamic)	Stranded copper wire, bare  strand class 6  5 m @ 25 °C   horizontal  to DIN VDE 0298-4  4,5 A  79 Ω/km @ 20 °C  300 V  2,5 kV @ 60 s  2,5 kV @ 60 s  -40 °C  80 °C / 90 °C @ 10000 h Operation  -25 °C  80 °C / 90 °C @ 10000 h Operation
Material conductor wire  Conductor type (wire)  Traversing distance (C-track)  Current load capacity (standard)  Current load capacity min. wire  Electrical resistance line constant wire  Nominal voltage power AC max.  Power frequency withstand voltage power (wire - jacket)  AC withstand voltage power (wire - wire)  Min. operating temperature (static)  Max. operating temperature (fixed)  Operating temperature min. (dynamic)  Operating temperature max. (dynamic)  Flame resistance	Stranded copper wire, bare  strand class 6  5 m @ 25 °C   horizontal  to DIN VDE 0298-4  4,5 A  79 Ω/km @ 20 °C  300 V  2,5 kV @ 60 s  2,5 kV @ 60 s  -40 °C  80 °C / 90 °C @ 10000 h Operation  -25 °C  80 °C / 90 °C @ 10000 h Operation  UL 1581 § 1090   UL 1581 § 1100 FT2   IEC 60332-2-2
Material conductor wire  Conductor type (wire)  Traversing distance (C-track)  Current load capacity (standard)  Current load capacity min. wire  Electrical resistance line constant wire  Nominal voltage power AC max.  Power frequency withstand voltage power (wire - jacket)  AC withstand voltage power (wire - wire)  Min. operating temperature (static)  Max. operating temperature (fixed)  Operating temperature min. (dynamic)  Operating temperature max. (dynamic)  Flame resistance  chemical resistance	Stranded copper wire, bare  strand class 6  5 m @ 25 °C   horizontal  to DIN VDE 0298-4  4,5 A  79 Ω/km @ 20 °C  300 V  2,5 kV @ 60 s  2,5 kV @ 60 s  2,5 kV @ 60 s  -40 °C  80 °C / 90 °C @ 10000 h Operation  -25 °C  80 °C / 90 °C @ 10000 h Operation  UL 1581 § 1090   UL 1581 § 1100 FT2   IEC 60332-2-2  Good, application-related testing
Material conductor wire  Conductor type (wire)  Traversing distance (C-track)  Current load capacity (standard)  Current load capacity min. wire  Electrical resistance line constant wire  Nominal voltage power AC max.  Power frequency withstand voltage power (wire - jacket)  AC withstand voltage power (wire - wire)  Min. operating temperature (static)  Max. operating temperature (fixed)  Operating temperature min. (dynamic)  Operating temperature max. (dynamic)  Flame resistance  chemical resistance  Gasoline resistance	Stranded copper wire, bare  strand class 6  5 m @ 25 °C   horizontal  to DIN VDE 0298-4  4,5 A  79 Ω/km @ 20 °C  300 V  2,5 kV @ 60 s  2,5 kV @ 60 s  -40 °C  80 °C / 90 °C @ 10000 h Operation  -25 °C  80 °C / 90 °C @ 10000 h Operation  UL 1581 § 1090   UL 1581 § 1100 FT2   IEC 60332-2-2  Good, application-related testing  Good, application-related testing
Material conductor wire  Conductor type (wire)  Traversing distance (C-track)  Current load capacity (standard)  Current load capacity min. wire  Electrical resistance line constant wire  Nominal voltage power AC max.  Power frequency withstand voltage power (wire - jacket)  AC withstand voltage power (wire - wire)  Min. operating temperature (static)  Max. operating temperature (fixed)  Operating temperature min. (dynamic)  Operating temperature max. (dynamic)  Flame resistance  chemical resistance	Stranded copper wire, bare  strand class 6  5 m @ 25 °C   horizontal  to DIN VDE 0298-4  4,5 A  79 Ω/km @ 20 °C  300 V  2,5 kV @ 60 s  2,5 kV @ 60 s  2,5 kV @ 60 s  -40 °C  80 °C / 90 °C @ 10000 h Operation  -25 °C  80 °C / 90 °C @ 10000 h Operation  UL 1581 § 1090   UL 1581 § 1100 FT2   IEC 60332-2-2  Good, application-related testing
Material conductor wire  Conductor type (wire)  Traversing distance (C-track)  Current load capacity (standard)  Current load capacity min. wire  Electrical resistance line constant wire  Nominal voltage power AC max.  Power frequency withstand voltage power (wire - jacket)  AC withstand voltage power (wire - wire)  Min. operating temperature (static)  Max. operating temperature (fixed)  Operating temperature min. (dynamic)  Operating temperature max. (dynamic)  Flame resistance  chemical resistance  Gasoline resistance  Oil resistance  Bending radius (fixed)	Stranded copper wire, bare  strand class 6  5 m @ 25 °C   horizontal  to DIN VDE 0298-4  4,5 A  79 \( \Omega \text{/rm} \text{ @ 20 °C} \)  300 V  2,5 kV @ 60 s  2,5 kV @ 60 s  -40 °C  80 °C / 90 °C @ 10000 h Operation  -25 °C  80 °C / 90 °C @ 10000 h Operation  UL 1581 \( \graphi \text{ 1090   UL 1581 \( \graphi \text{ 1100 FT2   IEC 60332-2-2} \)  Good, application-related testing  Good, application-related testing  DIN EN 60811-404   Good, application-related testing  5 x Outer diameter
Material conductor wire  Conductor type (wire)  Traversing distance (C-track)  Current load capacity (standard)  Current load capacity min. wire  Electrical resistance line constant wire  Nominal voltage power AC max.  Power frequency withstand voltage power (wire - jacket)  AC withstand voltage power (wire - wire)  Min. operating temperature (static)  Max. operating temperature (fixed)  Operating temperature min. (dynamic)  Operating temperature max. (dynamic)  Flame resistance  chemical resistance  Gasoline resistance  Oil resistance  Bending radius (fixed)  Bending radius (dynamic)	Stranded copper wire, bare  strand class 6  5 m @ 25 °C   horizontal  to DIN VDE 0298-4  4,5 A  79 Ω/km @ 20 °C  300 V  2,5 kV @ 60 s  2,5 kV @ 60 s  -40 °C  80 °C / 90 °C @ 10000 h Operation  -25 °C  80 °C / 90 °C @ 10000 h Operation  UL 1581 § 1090   UL 1581 § 1100 FT2   IEC 60332-2-2  Good, application-related testing  Good, application-related testing  DIN EN 60811-404   Good, application-related testing  5 x Outer diameter
Material conductor wire  Conductor type (wire)  Traversing distance (C-track)  Current load capacity (standard)  Current load capacity min. wire  Electrical resistance line constant wire  Nominal voltage power AC max.  Power frequency withstand voltage power (wire - jacket)  AC withstand voltage power (wire - wire)  Min. operating temperature (static)  Max. operating temperature (fixed)  Operating temperature min. (dynamic)  Operating temperature max. (dynamic)  Flame resistance  chemical resistance  Gasoline resistance  Oil resistance  Bending radius (fixed)  Bending radius (dynamic)  No. of torsion cycles	Stranded copper wire, bare  strand class 6  5 m @ 25 °C   horizontal  to DIN VDE 0298-4  4,5 A  79 \( \Omega \)/km @ 20 °C  300 V  2,5 kV @ 60 s  2,5 kV @ 60 s  -40 °C  80 °C / 90 °C @ 10000 h Operation  -25 °C  80 °C / 90 °C @ 10000 h Operation  UL 1581 \( \gred \) 1090   UL 1581 \( \gred \) 1100 FT2   IEC 60332-2-2  Good, application-related testing  Good, application-related testing  DIN EN 60811-404   Good, application-related testing  5 x Outer diameter  1 Mio.
Material conductor wire  Conductor type (wire)  Traversing distance (C-track)  Current load capacity (standard)  Current load capacity min. wire  Electrical resistance line constant wire  Nominal voltage power AC max.  Power frequency withstand voltage power (wire - jacket)  AC withstand voltage power (wire - wire)  Min. operating temperature (static)  Max. operating temperature (fixed)  Operating temperature min. (dynamic)  Operating temperature max. (dynamic)  Flame resistance  chemical resistance  Gasoline resistance  Oil resistance  Bending radius (fixed)  Bending radius (dynamic)	Stranded copper wire, bare  strand class 6  5 m @ 25 °C   horizontal  to DIN VDE 0298-4  4,5 A  79 Ω/km @ 20 °C  300 V  2,5 kV @ 60 s  2,5 kV @ 60 s  -40 °C  80 °C / 90 °C @ 10000 h Operation  -25 °C  80 °C / 90 °C @ 10000 h Operation  UL 1581 § 1090   UL 1581 § 1100 FT2   IEC 60332-2-2  Good, application-related testing  Good, application-related testing  DIN EN 60811-404   Good, application-related testing  5 x Outer diameter