

M12 male 0° / M8 female 90° A-cod.

PUR 4x0.25 bk UL/CSA+drag ch. 0.8m

Male straight - female 90°

M12 - M8, 4-pole

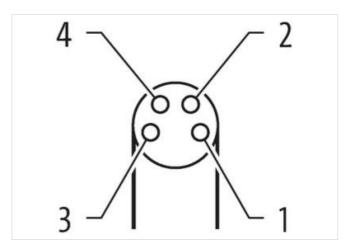
Plastic housings with good resistance against chemicals and oils.

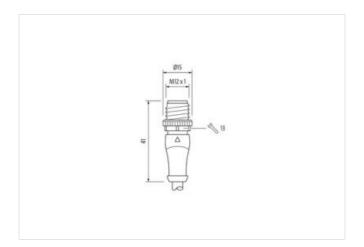
The resistance to aggressive media should be individually tested for your application. Further details on request. Further cable lengths on request.

Link to Product

Illustration



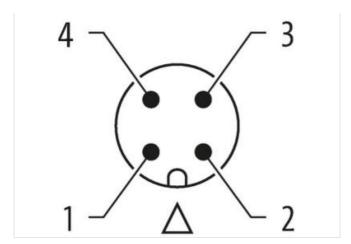


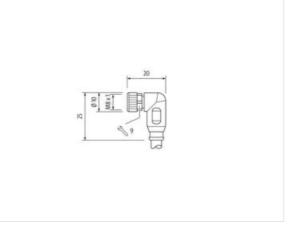






stay connected

















Cable length	0,8 m
Side 1	
Tightening torque	0,6 Nm
Mounting method	inserted, screwed
Family construction form	M12
Thread	M12 x 1
suitable for corrugated tube (internal Ø)	10 mm
Cable outlet	straight
Coding	A
Material	PUR
No. of poles	4
Width across flats	SW13
Side 2	
Tightening torque	0,4 Nm
Mounting method	inserted, screwed
Family construction form	M8
Thread	M8 x 1
suitable for corrugated tube (internal Ø)	6,5 mm
Cable outlet	angled
Coding	A
Material	PUR
No. of poles	4
Width across flats	SW9
Commercial data	
ECLASS-6.0	27061801
ECLASS-10.1	27060311
ECLASS-11.1	27060311
ECLASS-12.0	27060311
customs tariff number	85444290
GTIN	4048879842259
Packaging unit	1
Electrical data Supply	



stay connected

Coperating voltage PC mix. 60 V	Operating voltage AC max.	50 V	
Operating voltage AC (UL island) 30 V Current operating voltage DC (UL island) 30 V Device protection (ENEC 6002) 4 A Device protection (ENEC 6002) IPOS, IPO7, IPO8K Additional condition protection degree insented, screwed Pollution Dugroe 3 Rated surge voltage 1,5 kV Material growing (EC 80884-1) 1 Mechanical data Material data INC. Application of the pland of Country of Rising Control rectaining No. Application of Rising Color rectaining No. Application of Country of Rising Malerial screw connection Zinc do casing Mechanical data Mounting data No. Application of Country Mechanical data Mounting data Insented, Apreced, Shaking protection Environmental characteristics Climatic Concerning proporature min. 25 °C Operating representation in emperature range 25 °C Concerning proporature min. 25 °C Additional condition temperature range 25 °C Concerning proporature min. 25 °C Contine trype of Certification 631 Cube desiritation Cube contine trype of Certification Cube contine trype			
Operating variety bDC, LIL-steeled 30 V Device procession [Exercisa] 4 A Degree of protection [EN IES 60529) IPSS, IPSS, IPSG, IP			
Device protection Electrical			
Degree of protection EN IEC 000290 IP65, IP67, IP66K Additional condition protection degree Inserted, screwed Inserted Inserted, screwed Inserted, scr			
Degree of princetion (EN IEC 60529) IP65, IP67, IP66K Additional condition protection degree inserted, screwed Pibliution Degree 3 Raled surgoy voltage 1,5 kV Macterial group (IEC 60664-1) I Mechanical data (Material data) Mickeled Coating boking Nickeled Coating boking Nickeled Color contact carrier green Color contact carrier 2 inc die casting Macterial screw connection 2 inc die casting Macterial date (Material date) 4 inc die casting Macterial date (Material date) 4 85 °C Operating temperature max. 28 °C 2 °C Additional condition temperature range 85 °C 3 °C Casting in surgitation (Cable		4 A	
Additional condition protection degree inserted, screwed Pollution Degree 3 Ratiol surge voltage 1,5 k/V Raterial group (IEC 60664-1) 1 Rechanical data Material data Rechanical data Material data Coating locking Nickeled Coating of fitting rickel plated Coating of fitting rickel plated Coating raterial Zim die casting Color contact carrier green Locking material Zim die casting Rechanical data Mounting data Material screw connection Zim die casting Rechanical data Mounting data Mounting method inserted, screwed, Shaking protection Environmental characteristics Climatic Operating temperature min. -25 °C Operating temperature min. -25 °C Operating temperature mac. 85 °C Additional condition temperature range depending on cable quality Conformity Product standard DIN EN 61076-2-101 (M12), DIN EN 51076-2-114 (M8) Installation Cable Cable (dentification 631 Cable Type 3 Jackert Color black Type of Certificate CURus Annount stranding 1 Stranding 4 kines twisted wire surrangement brown, black, blue, write wire surrangement brown, black, blue, write No or I bonding sycles (C track) 10 Mo. (@ 25 °C Cable weigh 33 grm Material jackest PUR Tolerance outer diameter (sheath) 5 % Material wire insulation 2.5 °m Outer diameter (special) 4.5 °m Tolerance outer diameter (sheath) 5 % Material wire insulation 70 + 5 Shore D Ingrodent freeness were insulation 77 + 5 Shore D Ingrodent freeness were insulation 2.55 °m Shore hardness were insulation 2.55 °m	Device protection Electrical		
Pollution Degree 3 Rated surge voltage 1,5 kV Material group (EC 60684-1) I Mechanical data Material data Coaling of litting Coaling of litting nickel plated Color contact carrier green Locking material Zim die casting Material scow connection Zim die casting Material product stand data Mounting method insertad, screwed, Shaking protection Environmental characteristics Climatic Connection Operating temperature max. 25 °C Additional condition temperature range depending on cable quality Conformity Product standard Din En 61076 2-101 (M12), DIN En 61076 2-114 (M8) Installation Cable Cable identification Cable identification 631 <tr< td=""><td>Degree of protection (EN IEC 60529)</td><td>IP65, IP67, IP66K</td></tr<>	Degree of protection (EN IEC 60529)	IP65, IP67, IP66K	
Rater sizing voltage 1,5 kV Material group (EC 6066+1) I Coating looking Nickeled Chairing looking Nickeled Coating looking black Color contact carrier green Looking material Zin de-easting Material screw connection Zins de easting Mechanical datal [Mounting data Mechanical datal [Mounting data] Mounting method inserted, screwed, Shaking protection Environmental characteristics [Climatic Coperating temperature min. Operating temperature min. 25 °C Operating temperature max. 85 °C Additional condition temperature range depending on cable quality Conformity Product standard Product standard S1 Cable identification 631 Cable identification 631 Cable Type 3 Jacket Color black Type of Certificate cURus Amount stranding 1 Type of Certificate cURus Amount stranding 4 wires twisted <td>Additional condition protection degree</td> <td>inserted, screwed</td>	Additional condition protection degree	inserted, screwed	
Metarial group (IEC 60664-1) I Mechanical datal Material data Nickeled Ceating of filting nickel plated Color contact carrier green Locking material Zinc die-casting Material screw connection Zinc die-casting Mechanical datal Mounting data Mechanical datal Mounting data Mechanical datal Mounting data Mechanical screw connection Environmental Characteristics [Climatic For C Operating temperature min. 25 °C Operating temperature max. 85 °C Additional condition temperature range depending on cable quality Product standard DIN EN 61076-2-101 (M12), DIN EN 61076-2-114 (M8) Installation Cable Cable identification Cable identification 631 Cable identification 631 Cable identification 631 Standing 1 Frequency of Certricate cURus Amount stranding 1 Stranding 4 wires twisted No. of bending cycles (C-track) 10 Mio. @ 25 °C Cable weight	Pollution Degree	3	
Mechanical data Material data Nickeled Coating of Riting nickel plated Color contact carrier groen Locking material Zinc die-casting Material screw connection Zinc die-casting Mechanical data Mounting data Incerted, screwed, Shaking protection Environmental characteristics Climatic Environmental characteristics Climatic Operating temperature min. -25 °C Operating temperature max. 85 °C Additional condition temperature range depending on cable quality Conformity Product standard Installation Cable Since Standard Installation Cable Since Standard Cable identification 631 Cable identification 631 Cable identification 631 Cable identification 40 Amount stranding 1 Stranding 4 wires twisted wire arrangement brown, black, blue, white No. of bunding cycles (C-track) 10 Min. @ 25 °C Cable weight 33 gm Material since outer diameter (fesheath)		1,5 kV	
Coaling locking Nickeled Coaling of fitting nickel plated Coaling of fitting nickel plated Color housing Batch Color contact carrier green Locking material Zinco die-casting Material screw connection Zinc die-casting Material screw connection Zinc die-casting Mechanical data Mounting data Mounting method inserted, screwed, Shaking protection Environmental characteristics Climatic Coperating temperature min.	Material group (IEC 60664-1)	I	
Coating of fitting nickel plated Color contact carrier black Color contact carrier green Locking material Zinc die-casting Material screw connection Zinc die-casting Mechanical data [Mounting data Mechanical data [Mounting data Environmental characteristics [Climatic Control Environmental characteristics [Climatic Control Operating temperature min. -25 °C Operating temperature many. 85 °C Additional condition temperature range depending on cable quality Controlly Virolate standard DIN En 61076-2-101 (M12), DIN En 61076-2-114 (M8) Installation [Cable Signal (Ministry) (Ministry	Mechanical data Material data		
Color nousing black Color contact carrier green Coding matorial Zinc die-casting Material screw connection Zinc die-casting Mechanical data [Mounting date Mechanical data [Mounting date Environmental characteristics [Climatic Coperating temperature min. 25 °C Operating temperature max. 85 °C Additional condition temperature range 95 °C Conformity Veroluce standard DIN EN 61076-2-101 (M12), DIN EN 61076-2-114 (M8) DIN EN 61076-2-101 (M12), DIN EN 61076-2-114 (M8) Installation [Cable Cable indentification 631 Cable indentification 631 Cable indentification 631 Cable indentification [Cable Cable indentification [Cable Cable indentification [Cable Cable Type] 3 Cable indentification [Cable Cable Type] 3 Cable indentification [Cable Cable Type] 3 Cable indentification [Cable Cable Type] 4 wire stwisted Manount stranding 4 wires twisted <th colspan<="" td=""><td>Coating locking</td><td>Nickeled</td></th>	<td>Coating locking</td> <td>Nickeled</td>	Coating locking	Nickeled
Color contact carrier green Locking material Zinc die-casting Material serve connection Zinc die-casting Mechanical data Mounting data Mounting method inserted, screwed, Shaking protection Environmental characteristics Climatic Commenter Commenter Environmental properature min 25° C Operating temperature may 85° C Additional condition temperature range depending on cable quality Conformity Total cast and research and product standard DIN EN 61076-2-101 (M12), DIN EN 81076-2-114 (M8) Installation Cable Cable installation Cable Cable installation Cable Cable of Entification 631 Cable installation Cable Cable installation Cable Cable of Entification 631 Cable installation Cable	Coating of fitting	nickel plated	
Locking material Zinc die-casting Material sorew connection Zinc die-casting Mechanical data Mounting data Mounting method Inserted, screwed, Shaking protection Environmental characteristics Climatic Operating temperature min. 25 °C Operating temperature range depending on cable quality Conformity Product standard DIN EN 61076-2-101 (M12), DIN EN 61076-2-114 (M8) Installation Cable Sale Cable Installation Cable Sale Cable (Activation) 631 Cable (Activation) 3 Jacket Color black Type of Certificate cURus Amount stranding 1 Stranding 4 vires twisted wire arrangement brown, black, blue, white No. of bending cycles (C-track) 10 Mio. @ 25 °C Cable weight 33 g/m Material jacket PUR Freedom from ingredients (jacket) lead-free, cadmium-free, CFC-free, halogen-free, silicone-free Outer-diameter (jacket) 4.5 mm Tolerance outer diameter (sheath) 2.	Color housing	black	
Material screw connection Zinc die-casting Mechaical data Mounting data Inserted, screwed, Shaking protection Environmental characteristics Climatic Coperating temperature min. 25 °C Operating temperature max. 85 °C Additional condition temperature range depending on cable quality Conformity Product standard DIN EN 61076-2-101 (M12), DIN EN 61076-2-114 (M8) Installation Cable Cable identification 631 Cable identification 631 Cable (Cabre of Cabre of C	Color contact carrier	green	
Mechanical data Mounting method inserted, screwed, Shaking protection Environmental characteristics Climatic Operating temperature min. -25 °C Operating temperature max. 85 °C Additional condition temperature range depending on cable quality Confermity Product standard DIN EN 61076-2-101 (M12), DIN EN 61076-2-114 (M8) Installation Cable Cable identification Cable identification 631 Cable Type 3 Jacket Color black Type of Contribute CURUs Amount stranding 1 Stranding 4 wires twisted wire arrangement brown, black, blue, white No. of bending cycles (C-track) 10 Mio. @ 25 °C Cable weigh 33 g/m Material jacket PUR Shore hardness jacket 90 ± 5 Shore A Freedom from ingredients [sacket] lead-free, cadmium-free, CFC-free, halogen-free, silicone-free Outer-diameter (jacket) 4,5 mm Outer diameter (sheath) ± 5 % Material we'n insulation p 2.5 S	Locking material	Zinc die-casting	
Mounting method inserted, screwed, Shaking protection Environmental characteristics Climatic Operating temperature min25 °C Operating temperature max. 85 °C Additional condition temperature range depending on cable quality Conformity Product standard DIN EN 61076-2-101 (M12), DIN EN 61076-2-114 (M8) Installation Cable Cable identification 631 Cable Type 3 Jacket Color black Type of Certificate cURus Amount stranding 1 Stranding 4 wires twisted wire arrangement brown, black, blue, white No. of bending cycles (C-track) 39 m Material jacket PUR Shore hardness jacket 90 ± 5 Shore A Freedom from ingredients (jacket) lead-free, cadmium-free, CFC-free, halogen-free, silicone-free Outer diameter (sheath) ± 5 % Material wire insulation 70 ± 5 Shore D Ingredient freeness wire insulation 1 pad free, cadmium-free, CFC-free, halogen-free, silicone-free Amount strands (wire) 32 Diameter of single wires 0,1 mm Conductor crosssection (wire) 0,25 mm Cuter diameter folerance core insulation 1 pad free, cadmium-free, CFC-free, halogen-free, silicone-free Amount strands (wire) 32 Diameter of single wires 0,1 mm Conductor crosssection (wire) 0,25 mm Material conductor wire Stranded copper wire, bare	Material screw connection	Zinc die-casting	
Environmental characteristics Climatic Operating temperature min. -25 °C Operating temperature max. 85 °C Additional condition temperature range depending on cable quality Conformity Product standard DIN EN 61076-2-101 (M12), DIN EN 61076-2-114 (M8) Installation Cable Cable Identification 631 Cable I Type 3 Jacket Color black Type of Cartificate cJURus Amount stranding 1 Stranding 4 wires twisted wire arrangement brown, black, blue, white No. of bending cycles (C-track) 10 Mio. @ 25 °C Cable weigth 33 g/m Material jacket PUR Shore hardness jacket PUR Freedom from ingredients (jacket) load-free, cadmium-free, CFC-free, halogen-free, silicone-free Outer-diameter (jacket) 4,5 mm Tolerance outer diameter (sheath) ± 5 % Amount wires 4 Outer diameter insulation 1,25 mm Outer diameter insulation <t< td=""><td>Mechanical data Mounting data</td><td></td></t<>	Mechanical data Mounting data		
Operating temperature min. .25 °C Operating temperature max. 85 °C Additional condition temperature range depending on cable quality Conformity Product standard DIN EN 61076-2-101 (M12), DIN EN 61076-2-114 (M8) Installation Cable Cable identification 631 Cable Type 3 Jacket Color black Type of Cartificate cURus Amount stranding 1 Stranding 4 wires twisted wire arrangement brown, black, blue, white No. of bending cycles (C-track) 10 Mio. @ 25 °C Cable weigth 33 g/m Material jacket PUR Shore hardness jacket PUR Shore hardness jacket 90 ± 5 Shore A Freedom from ingredients (jacket) 4.5 mm Outer-diameter (jacket) 4.5 mm Tolerance outer diameter (sheath) ± 5 % Material wire insulation PR Amount wires 4 Outer diameter insulation 1.25 mm Outer diameter in	Mounting method	inserted, screwed, Shaking protection	
Operating temperature max. 85 °C Additional condition temperature range depending on cable quality Conformity Product standard DIN EN 61076-2-101 (M12), DIN EN 61076-2-114 (M8) Installation Cable Cable identification Cable identification 631 Cable Type 3 Jacket Color black Type of Certificate cURus Amount stranding 1 Stranding 4 wires twisted wire arrangement brown, black, blue, white No. of bending cycles (C-track) 10 Mio. @ 25 °C Cable weight 33 g/m Material jacket PUR Shore hardness jacket 90 ± 5 Shore A Freedom from ingretients (jacket) lead-free, cadmium-free, CFC-free, halogen-free, silicone-free Outer-diameter (jacket) 4.5 mm Tolerance outer diameter (sheath) ± 5 % Material wire insulation PP Amount wires 4 Outer diameter insulation 1,25 mm Outer diameter insulation 70 ± 5 Shore D Ingredient freeness wire in	Environmental characteristics Climatic		
Additional condition temperature range depending on cable quality Product standard DIN EN 61076-2-101 (M12), DIN EN 61076-2-114 (M8) Installation Cable Cable identification 631 Cable Type 3 Jacket Color black Type of Certificate cURus Amount stranding 1 Stranding 4 wires twisted wire arrangement brown, black, blue, white No. of bending cycles (C-track) 10 Mio. @ 25 °C Cable weigth 33 g/m Material jacket PUR Shore hardness jacket 90 ± 5 Shore A Freedom from ingredients (jacket) lead-free, cadmium-free, CFC-free, halogen-free, silicone-free Outer-diameter (jacket) ± 5 % Material wire insulation PP Amount wires 4 Outer diameter folerance core insulation 12.5 mm Under diameter loerance core insulation 70 ± 5 Shore D Ingredient freeness wire insulation lead-free, cadmium-free, CFC-free, halogen-free, silicone-free Amount strands (wire) 32 Diameter of single wire insulation lead-free, cadmium-free, CFC-free, halogen-free, silicone-free Amount strands (wire) 32 Diameter of single wire insulation lead-free, cadmium-free, CFC-free, halogen-free, silicone-free Amount strands (wire) 32 Diameter of single wires (insulation lead-free, cadmium-free, CFC-free, halogen-free, silicone-free Amount strands (wire) 32 Diameter of single wires 0,1 mm Material conductor wire Stranded copper wire, bare	Operating temperature min.	-25 °C	
Conformity DIN EN 61076-2-101 (M12), DIN EN 61076-2-114 (M8) Installation Cable Cable identification 631 Cable Type 3 Jacket Color black Type of Certificate cURus Amount stranding 1 Stranding 4 wires twisted wire arrangement brown, black, blue, white No. of bending cycles (C-track) 10 Mio. @ 25 °C Cable weigth 33 g/m Material jacket PUR Shore hardness jacket 90 ± 5 Shore A Freedom from ingredients (jacket) lead-free, cadmium-free, CFC-free, halogen-free, silicone-free Outer-diameter (jacket) 4,5 mm Outer-diameter (sheath) ± 5 % Material wire insulation PP Amount strands (wire) 4 Outer diameter tolerance core insulation 70 ± 5 Shore D Ingredient freeness wire insulation 70 ± 5 Shore D Ingredient freeness wire insulation 125 Shore D Jameter of single wires 0,1 mm Conductor crosssection (wire) 0,25 mm² Materia	Operating temperature max.	85 °C	
Product standard DIN EN 61076-2-101 (M12), DIN EN 61076-2-114 (M8) Installation Cable Cable identification 631 Cable Type 3 Jacket Color black Type of Certificate cURus Amount stranding 1 Stranding 4 wires twisted wire arrangement brown, black, blue, white No. of bending cycles (C-track) 10 Nio. @ 25° C Cable weigh 33 g/m Material jacket PUR Shore hardness jacket 90 ± 5 Shore A Freedom from ingredients (jacket) lead-free, cadmium-free, CFC-free, halogen-free, silicone-free Outer-diameter (jacket) 4,5 mm Tolerance outer diameter (sheath) ± 5 % Material wire insulation PP Amount strands (wire) 3 5 mm Outer diameter tolerance core insulation 70 ± 5 Shore D Ingredient freeness wire insulation 70 ± 5 Shore D Ingredient freeness wire insulation 10 ± 3 Shore D Jameter of single wires 0,1 mm Conductor crosssection (wire) 0,25 mm² <	Additional condition temperature range	depending on cable quality	
Product standard DIN EN 61076-2-101 (M12), DIN EN 61076-2-114 (M8) Installation Cable Cable identification 631 Cable Type 3 Jacket Color black Type of Certificate cURus Amount stranding 1 Stranding 4 wires twisted wire arrangement brown, black, blue, white No. of bending cycles (C-track) 10 Nio. @ 25° C Cable weigh 33 g/m Material jacket PUR Shore hardness jacket 90 ± 5 Shore A Freedom from ingredients (jacket) lead-free, cadmium-free, CFC-free, halogen-free, silicone-free Outer-diameter (jacket) 4,5 mm Tolerance outer diameter (sheath) ± 5 % Material wire insulation PP Amount strands (wire) 3 5 mm Outer diameter tolerance core insulation 70 ± 5 Shore D Ingredient freeness wire insulation 70 ± 5 Shore D Ingredient freeness wire insulation 10 ± 3 Shore D Jameter of single wires 0,1 mm Conductor crosssection (wire) 0,25 mm² <	Conformity		
Installation Cable Cable identification 631 Cable Type 3 Jacket Color black Type of Certificate cURus Amount stranding 1 Stranding 4 wires twisted wire arrangement brown, black, blue, white No. of bending cycles (C-track) 10 Mio. @ 25 °C Cable weigth 33 g/m Material jacket PUR Shore hardness jacket 90 ± 5 Shore A Freedom from ingredients (jacket) lead-free, cadmium-free, CFC-free, halogen-free, silicone-free Outer-diameter (jacket) 4,5 mm Tolerance outer diameter (sheath) ± 5 % Material wire insulation PP Amount wires 4 Outer diameter insulation 1,25 mm Outer diameter tolerance core insulation ± 5 % Shore hardness wire insulation 70 ± 5 Shore D Ingredient freeness wire insulation lead-free, cadmium-free, CFC-free, halogen-free, silicone-free Amount strands (wire) 32 Diameter of single wires 0,1 mm <t< td=""><td></td><td>DIN EN 61076-2-101 (M12) DIN EN 61076-2-114 (M8)</td></t<>		DIN EN 61076-2-101 (M12) DIN EN 61076-2-114 (M8)	
Cable identification 631 Cable Type 3 Jacket Color black Type of Certificate cURus Amount stranding 1 Stranding 4 wires twisted wire arrangement brown, black, blue, white No. of bending cycles (C-track) 10 Mio. @ 25 °C Cable weigth 33 g/m Material jacket PUR Shore hardness jacket 90 ± 5 Shore A Freedom from ingredients (jacket) lead-free, cadmium-free, CFC-free, halogen-free, silicone-free Outer-diameter (jacket) 4,5 mm Tolerance outer diameter (sheath) ± 5 % Material wire insulation PP Amount wires 4 Outer diameter insulation 1,25 mm Outer diameter tolerance core insulation ± 5 % Shore hardness wire insulation 70 ± 5 Shore D Ingredient freeness wire insulation 1 ad-free, cadmium-free, CFC-free, halogen-free, silicone-free Amount strands (wire) 32 Diameter of single wires 0,1 mm Conductor crossection (wire) 0,25 mm² <td></td> <td>DIVERVOTOTO 2 TOT (WIT2), DIVERVOTOTO 2 TT4 (WIO)</td>		DIVERVOTOTO 2 TOT (WIT2), DIVERVOTOTO 2 TT4 (WIO)	
Cable Type 3 Jacket Color black Type of Certificate cURus Amount stranding 1 Stranding 4 wires twisted wire arrangement brown, black, blue, white No. of bending cycles (C-track) 10 Mio. @ 25 °C Cable weigth 33 g/m Material jacket PUR Shore hardness jacket 90 ± 5 Shore A Freedom from ingredients (jacket) lead-free, cadmium-free, CFC-free, halogen-free, silicone-free Outer-diameter (jacket) 4,5 mm Tolerance outer diameter (sheath) ± 5 % Material wire insulation PP Amount wires 4 Outer diameter insulation 1,25 mm Outer diameter tolerance core insulation ± 5 % Shore hardness wire insulation 70 ± 5 Shore D Ingredient freeness wire insulation 10 ± 5 Shore D Ingredient freeness wire insulation 10 ± 5 Shore D Ingredient freeness wire insulation 22 Diameter of single wires 0,1 mm Conductor crosssection (wire) 0,25 mm²	•		
Jacket Color black Type of Certificate cURus Amount stranding 1 Stranding 4 wires twisted wire arrangement brown, black, blue, white No. of bending cycles (C-track) 10 Mio. @ 25 °C Cable weigth 33 g/m Material jacket PUR Shore hardness jacket 90 ± 5 Shore A Freedom from ingredients (jacket) lead-free, cadmium-free, CFC-free, halogen-free, silicone-free Outer-diameter (jacket) ± 5 % Material wire insulation PP Amount wires 4 Outer diameter insulation 1,25 mm Outer diameter insulation 1,25 mm Outer diameter tolerance core insulation 2 ± 5 % Shore hardness wire insulation 7 ± 5 Shore D Ingredient freeness wire insulation lead-free, cadmium-free, CFC-free, halogen-free, silicone-free Amount strands (wire) 32 Diameter of single wires 0,1 mm Conductor crosssection (wire) 0,25 mm² Material conductor wire Stranded copper wire, bare			
Type of Certificate cURus Amount stranding 1 Stranding 4 wires twisted wire arrangement brown, black, blue, white No. of bending cycles (C-track) 10 Mio. @ 25 °C Cable weigth 33 g/m Material jacket PUR Shore hardness jacket 90 ± 5 Shore A Freedom from ingredients (jacket) lead-free, cadmium-free, CFC-free, halogen-free, silicone-free Outer-diameter (jacket) ± 5 % Material wire insulation PP Amount wires 4 Outer diameter insulation 1,25 mm Outer diameter tolerance core insulation ± 5 % Shore hardness wire insulation 1 ± 5 % Shore hardness wire insulation 2 + 5 % Shore hardness wire insulation 1 ead-free, cadmium-free, CFC-free, halogen-free, silicone-free Amount strands (wire) 32 Diameter of single wires 0,1 mm Ocnductor crosssection (wire) 0,25 mm² Material conductor wire Stranded copper wire, bare			
Amount stranding 1 Stranding 4 wires twisted wire arrangement brown, black, blue, white No. of bending cycles (C-track) 10 Mio. @ 25 °C Cable weigth 33 g/m Material jacket PUR Shore hardness jacket 90 ± 5 Shore A Freedom from ingredients (jacket) lead-free, cadmium-free, CFC-free, halogen-free, silicone-free Outer-diameter (jacket) 4,5 mm Tolerance outer diameter (sheath) ± 5 % Material wire insulation PP Amount wires 4 Outer diameter tolerance core insulation 1,25 mm Outer diameter tolerance core insulation 5 % Shore hardness wire insulation 70 ± 5 Shore D Ingredient freeness wire insulation lead-free, cadmium-free, CFC-free, halogen-free, silicone-free Amount strands (wire) 32 Diameter of single wires 0,1 mm Conductor crosssection (wire) 0,25 mm² Material conductor wire Stranded copper wire, bare			
Stranding 4 wires twisted wire arrangement brown, black, blue, white No. of bending cycles (C-track) 10 Mio. @ 25 °C Cable weigth 33 g/m Material jacket PUR Shore hardness jacket 90 ± 5 Shore A Freedom from ingredients (jacket) lead-free, cadmium-free, CFC-free, halogen-free, silicone-free Outer-diameter (jacket) 4,5 mm Tolerance outer diameter (sheath) ± 5 % Material wire insulation PP Amount wires 4 Outer diameter tolerance core insulation 1,25 mm Outer diameter tolerance core insulation ± 5 % Shore hardness wire insulation 70 ± 5 Shore D Ingredient freeness wire insulation lead-free, cadmium-free, CFC-free, halogen-free, silicone-free Amount strands (wire) 32 Diameter of single wires 0,1 mm Conductor crosssection (wire) 0,25 mm² Material conductor wire Stranded copper wire, bare			
wire arrangement brown, black, blue, white No. of bending cycles (C-track) 10 Mio. @ 25 °C Cable weigth 33 g/m Material jacket PUR Shore hardness jacket 90 ± 5 Shore A Freedom from ingredients (jacket) lead-free, cadmium-free, CFC-free, halogen-free, silicone-free Outer-diameter (jacket) 4,5 mm Tolerance outer diameter (sheath) ± 5 % Material wire insulation PP Amount wires 4 Outer diameter insulation 1,25 mm Outer diameter tolerance core insulation ± 5 % Shore hardness wire insulation 70 ± 5 Shore D Ingredient freeness wire insulation lead-free, cadmium-free, CFC-free, halogen-free, silicone-free Amount strands (wire) 32 Diameter of single wires 0,1 mm Conductor crosssection (wire) 0,25 mm² Material conductor wire Stranded copper wire, bare			
No. of bending cycles (C-track) 10 Mio. @ 25 °C Cable weigth 33 g/m Material jacket PUR Shore hardness jacket 90 ± 5 Shore A Freedom from ingredients (jacket) lead-free, cadmium-free, CFC-free, halogen-free, silicone-free Outer-diameter (jacket) 4,5 mm Tolerance outer diameter (sheath) ± 5 % Material wire insulation PP Amount wires 4 Outer diameter insulation 1,25 mm Outer diameter tolerance core insulation 25 % Shore hardness wire insulation 70 ± 5 Shore D Ingredient freeness wire insulation Ingredient freeness wire insulation Amount strands (wire) 32 Diameter of single wires 0,1 mm Conductor crosssection (wire) 0,25 mm² Material conductor wire Stranded copper wire, bare			
Cable weigth 33 g/m Material jacket PUR Shore hardness jacket 90 ± 5 Shore A Freedom from ingredients (jacket) lead-free, cadmium-free, CFC-free, halogen-free, silicone-free Outer-diameter (jacket) 4,5 mm Tolerance outer diameter (sheath) ± 5 % Material wire insulation PP Amount wires 4 Outer diameter insulation 1,25 mm Outer diameter tolerance core insulation ± 5 % Shore hardness wire insulation 70 ± 5 Shore D Ingredient freeness wire insulation lead-free, cadmium-free, CFC-free, halogen-free, silicone-free Amount strands (wire) 32 Diameter of single wires 0,1 mm Conductor crosssection (wire) 0,25 mm² Material conductor wire Stranded copper wire, bare			
Material jacket PUR Shore hardness jacket 90 ± 5 Shore A Freedom from ingredients (jacket) lead-free, cadmium-free, CFC-free, halogen-free, silicone-free Outer-diameter (jacket) 4,5 mm Tolerance outer diameter (sheath) ± 5 % Material wire insulation PP Amount wires 4 Outer diameter insulation 1,25 mm Outer diameter tolerance core insulation ± 5 % Shore hardness wire insulation 70 ± 5 Shore D Ingredient freeness wire insulation lead-free, cadmium-free, CFC-free, halogen-free, silicone-free Amount strands (wire) 32 Diameter of single wires 0,1 mm Conductor crosssection (wire) 0,25 mm² Material conductor wire Stranded copper wire, bare			
Shore hardness jacket 90 ± 5 Shore A Freedom from ingredients (jacket) lead-free, cadmium-free, CFC-free, halogen-free, silicone-free Outer-diameter (jacket) 4,5 mm Tolerance outer diameter (sheath) ± 5 % Material wire insulation PP Amount wires 4 Outer diameter insulation 1,25 mm Outer diameter tolerance core insulation ± 5 % Shore hardness wire insulation 70 ± 5 Shore D Ingredient freeness wire insulation lead-free, cadmium-free, CFC-free, halogen-free, silicone-free Amount strands (wire) 32 Diameter of single wires 0,1 mm Conductor crosssection (wire) 0,25 mm² Material conductor wire Stranded copper wire, bare			
Freedom from ingredients (jacket) Outer-diameter (jacket) A,5 mm Tolerance outer diameter (sheath) ± 5 % Material wire insulation PP Amount wires 4 Outer diameter insulation 1,25 mm Outer diameter tolerance core insulation 5 % Shore hardness wire insulation 70 ± 5 Shore D Ingredient freeness wire insulation Ingredient freeness wire insulation Diameter of single wires 0,1 mm Conductor crosssection (wire) 0,25 mm² Material conductor wire Stranded copper wire, bare			
Outer-diameter (jacket) 4,5 mm Tolerance outer diameter (sheath) ± 5 % Material wire insulation PP Amount wires 4 Outer diameter insulation 1,25 mm Outer diameter tolerance core insulation ± 5 % Shore hardness wire insulation 70 ± 5 Shore D Ingredient freeness wire insulation lead-free, cadmium-free, CFC-free, halogen-free, silicone-free Amount strands (wire) 32 Diameter of single wires 0,1 mm Conductor crosssection (wire) 0,25 mm² Material conductor wire Stranded copper wire, bare			
Tolerance outer diameter (sheath) ± 5 % Material wire insulation PP Amount wires 4 Outer diameter insulation 1,25 mm Outer diameter tolerance core insulation ± 5 % Shore hardness wire insulation 70 ± 5 Shore D Ingredient freeness wire insulation lead-free, cadmium-free, CFC-free, halogen-free, silicone-free Amount strands (wire) 32 Diameter of single wires 0,1 mm Conductor crosssection (wire) 0,25 mm² Material conductor wire Stranded copper wire, bare		-	
Material wire insulation PP Amount wires 4 Outer diameter insulation 1,25 mm Outer diameter tolerance core insulation ± 5 % Shore hardness wire insulation 70 ± 5 Shore D Ingredient freeness wire insulation lead-free, cadmium-free, CFC-free, halogen-free, silicone-free Amount strands (wire) 32 Diameter of single wires 0,1 mm Conductor crosssection (wire) 0,25 mm² Material conductor wire Stranded copper wire, bare		· · · · · · · · · · · · · · · · · · ·	
Amount wires 4 Outer diameter insulation 1,25 mm Outer diameter tolerance core insulation 5 % Shore hardness wire insulation 70 ± 5 Shore D Ingredient freeness wire insulation lead-free, cadmium-free, CFC-free, halogen-free, silicone-free Amount strands (wire) 32 Diameter of single wires 0,1 mm Conductor crosssection (wire) 0,25 mm² Material conductor wire Stranded copper wire, bare			
Outer diameter insulation 1,25 mm Outer diameter tolerance core insulation ±5 % Shore hardness wire insulation 70 ± 5 Shore D Ingredient freeness wire insulation lead-free, cadmium-free, CFC-free, halogen-free, silicone-free Amount strands (wire) 32 Diameter of single wires 0,1 mm Conductor crosssection (wire) 0,25 mm² Material conductor wire Stranded copper wire, bare			
Outer diameter tolerance core insulation ± 5 % Shore hardness wire insulation 70 ± 5 Shore D Ingredient freeness wire insulation lead-free, cadmium-free, CFC-free, halogen-free, silicone-free Amount strands (wire) 32 Diameter of single wires 0,1 mm Conductor crosssection (wire) 0,25 mm² Material conductor wire Stranded copper wire, bare			
Shore hardness wire insulation 70 ± 5 Shore D Ingredient freeness wire insulation lead-free, cadmium-free, CFC-free, halogen-free, silicone-free Amount strands (wire) 32 Diameter of single wires 0,1 mm Conductor crosssection (wire) 0,25 mm² Material conductor wire Stranded copper wire, bare		· · · · · · · · · · · · · · · · · · ·	
Ingredient freeness wire insulation lead-free, cadmium-free, CFC-free, halogen-free, silicone-free Amount strands (wire) 32 Diameter of single wires 0,1 mm Conductor crosssection (wire) 0,25 mm² Material conductor wire Stranded copper wire, bare			
Amount strands (wire) 32 Diameter of single wires 0,1 mm Conductor crosssection (wire) 0,25 mm² Material conductor wire Stranded copper wire, bare			
Diameter of single wires 0,1 mm Conductor crosssection (wire) 0,25 mm² Material conductor wire Stranded copper wire, bare			
Conductor crosssection (wire) 0,25 mm² Material conductor wire Stranded copper wire, bare			
Material conductor wire Stranded copper wire, bare			
	<u> </u>	· · · · · · · · · · · · · · · · · · ·	

The information in this Product-PDF has been compiled with the utmost care. Liability for the correctness completeness and topicality of the information is restricted to gross negligence. Version: 2024-04-19



Traversing distance (C-track)	10 m @ 25 °C horizontal
Current load capacity (standard)	to DIN VDE 0298-4
Current load capacity min. wire	3,6 A
Electrical resistance line constant wire	79 Ω/km @ 20 °C
Nominal voltage power AC max.	300 V
Power frequency withstand voltage power (wire - jacket)	2,5 kV @ 60 s
AC withstand voltage power (wire - wire)	2,5 kV @ 60 s
Min. operating temperature (static)	-40 °C
Max. operating temperature (fixed)	80 °C / 90 °C @ 10000 h Operation
Operating temperature min. (dynamic)	-25 °C
Operating temperature max. (dynamic)	80 °C / 90 °C @ 10000 h Operation
UV resistance	DIN EN ISO 4892-2 A
Flame resistance	UL 1581 § 1090 UL 1581 § 1100 FT2 IEC 60332-2-2
chemical resistance	Good, application-related testing
Gasoline resistance	Good, application-related testing
Oil resistance	Good, application-related testing DIN EN 60811-404
Bending radius (fixed)	5 x Outer diameter
Bending radius (dynamic)	10 x Outer diameter
No. of torsion cycles	2 Mio.
Torsion speed	35 cycles/min
Torsion stress	± 180 °/m