

## M12 male 90° / M12 female 90° A-cod.

PUR 3x0.34 ye UL/CSA+robot+drag ch. 0.6m

Male 90° – female 90° M12 – M12, 3-pole bridged

Art-No. 7005 - M12 Lite - (plastic hexagonal screw) on request

Plastic housings with good resistance against chemicals and oils.

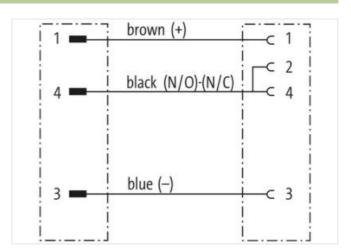
The resistance to aggressive media should be individually tested for your application. Further details on request.

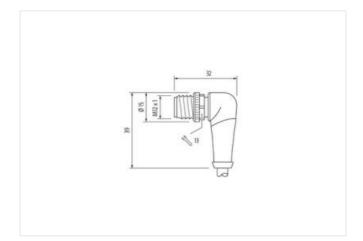
Further cable lengths on request.

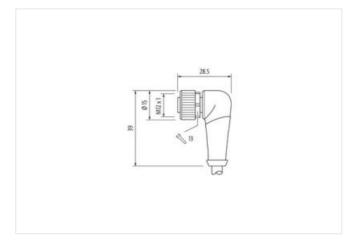
## **Link to Product**

## Illustration



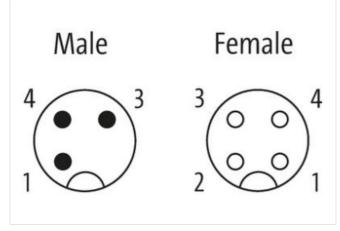








stay connected



Product may differ from Image













Tightening torque 0,6 Nm  Mounting method inserted, screwed  Family construction form M12  Thread M12 x 1  suitable for corrugated tube (internal Ø) 10 mm  Coding A  Material PUR  Width across flats SW13  Degree of protection (EN IEC 60529) IP66K, IP67  Side 2  Tightening torque 0,6 Nm  Mounting method inserted, screwed  Family construction form M12  Thread M12 x 1	
Mounting method inserted, screwed  Family construction form M12  Thread M12 x 1  suitable for corrugated tube (internal Ø) 10 mm  Coding A  Material PUR  Width across flats SW13  Degree of protection (EN IEC 60529) IP66K, IP67  Side 2  Tightening torque 0,6 Nm  Mounting method inserted, screwed  Family construction form M12  Thread M12 x 1	
Family construction form  M12  Thread  M12 x 1  suitable for corrugated tube (internal Ø)  Coding  A  Material  PUR  Width across flats  SW13  Degree of protection (EN IEC 60529)  IP66K, IP67  Side 2  Tightening torque  0,6 Nm  Mounting method  inserted, screwed  Family construction form  M12  Thread  M12 x 1	
Thread M12 x 1  suitable for corrugated tube (internal Ø) 10 mm  Coding A  Material PUR  Width across flats SW13  Degree of protection (EN IEC 60529) IP66K, IP67  Side 2  Tightening torque 0,6 Nm  Mounting method inserted, screwed  Family construction form M12  Thread M12 x 1	
suitable for corrugated tube (internal ∅)         10 mm           Coding         A           Material         PUR           Width across flats         SW13           Degree of protection (EN IEC 60529)         IP66K, IP67           Side 2         Tightening torque           Mounting method         inserted, screwed           Family construction form         M12           Thread         M12 x 1	
Coding  Material  PUR  Width across flats  SW13  Degree of protection (EN IEC 60529)  IP66K, IP67  Side 2  Tightening torque  Mounting method  Family construction form  M12  Thread  M12 x 1	
Material PUR Width across flats SW13  Degree of protection (EN IEC 60529) IP66K, IP67  Side 2  Tightening torque 0,6 Nm  Mounting method inserted, screwed  Family construction form M12  Thread M12 x 1	
Width across flats  Degree of protection (EN IEC 60529)  Side 2  Tightening torque  Mounting method  Family construction form  M12  Thread  SW13  IP66K, IP67  IP	
Degree of protection (EN IEC 60529)  Side 2  Tightening torque  0,6 Nm  Mounting method  inserted, screwed  Family construction form  M12  Thread  M12 x 1	
Side 2       Tightening torque     0,6 Nm       Mounting method     inserted, screwed       Family construction form     M12       Thread     M12 x 1	
Tightening torque 0,6 Nm  Mounting method inserted, screwed  Family construction form M12  Thread M12 x 1	
Mounting method inserted, screwed Family construction form M12 Thread M12 x 1	
Family construction form         M12           Thread         M12 x 1	
Thread M12 x 1	
suitable for corrugated tube (internal $\emptyset$ ) 10 mm	
Coding A	
Material PUR	
Width across flats SW13	
Degree of protection (EN IEC 60529) IP66K, IP67	
Commercial data	
ECLASS-6.0 27061801	
customs tariff number 85444290	
Packaging unit 1	
Electrical data   Supply	
Operating voltage AC max. 250 V	
Operating voltage DC max. 250 V	
Operating voltage AC (UL-listed) 30 V	
Operating voltage DC (UL-listed) 30 V	
Current operating per contact max. 4 A	
Installation   Connection	

The information in this Product-PDF has been compiled with the utmost care. Liability for the correctness completeness and topicality of the information is restricted to gross negligence. Version: 2024-04-25



Mounting set M12 x 1

•	
Device protection   Electrical	
Additional condition protection degree	inserted, screwed
Pollution Degree	3
Material group (IEC 60664-1)	
Mechanical data   Material data	
Coating locking	safe-cover coated
Coating of fitting	nickel plated
Locking material	Zinc die-casting
Material screw connection	Zinc die-casting Zinc die-casting
Mechanical data   Mounting data	Zino die daeting
Mounting method	inserted, screwed, Shaking protection
	inserted, screwed, Snaking protection
Environmental characteristics   Climatic	
Operating temperature min.	-25 °C
Operating temperature max.	85 °C
Additional condition temperature range	depending on cable quality
Conformity	
Product standard	DIN EN 61076-2-101 (M12)
Installation   Cable	
Cable identification	053
Cable Type	5
Jacket Color	yellow
Type of Certificate	cURus
Amount stranding	1
Stranding	3 wires twisted
wire arrangement	brown, black, blue
No. of bending cycles (C-track)	10 Mio. @ 25 °C
Cable weigth	29,7 g/m
Material jacket	PUR
Shore hardness jacket	58 ± 3 Shore D
Freedom from ingredients (jacket)	lead-free, cadmium-free, CFC-free, halogen-free, silicone-free
Outer-diameter (jacket)	4,3 mm
Tolerance outer diameter (sheath)	±5%
Material wire insulation	PP
Amount wires	3
Outer diameter insulation	1,25 mm
Outer diameter tolerance core insulation	±5%
Shore hardness wire insulation	74 ± 3 Shore D
Ingredient freeness wire insulation	lead-free, cadmium-free, CFC-free, halogen-free, silicone-free
Amount strands (wire)	42
Diameter of single wires	0,1 mm
Conductor crosssection (wire)	0,34 mm²
Material conductor wire	Stranded copper wire, bare
Conductor type (wire)	strand class 6
Traversing distance (C-track)	5 m @ 25 °C   horizontal
Current load capacity (standard)	to DIN VDE 0298-4
Current load capacity min. wire	6 A
Electrical resistance line constant wire	60 Ω/km @ 20 °C
Nominal voltage power AC max.  Power frequency withstand voltage power	300 V
(wire - jacket)	2,5 kV @ 60 s
AC withstand voltage power (wire - wire)	2,5 kV @ 60 s

The information in this Product-PDF has been compiled with the utmost care. Liability for the correctness completeness and topicality of the information is restricted to gross negligence. Version: 2024-04-25



Min. operating temperature (static)	-40 °C
Max. operating temperature (fixed)	80 °C / 90 °C @ 10000 h Operation
Operating temperature min. (dynamic)	-25 °C
Operating temperature max. (dynamic)	80 °C / 90 °C @ 10000 h Operation
Flame resistance	UL 1581 § 1090   UL 1581 § 1100 FT2   IEC 60332-2-2
chemical resistance	Good, application-related testing
Gasoline resistance	Good, application-related testing
Oil resistance	Good, application-related testing   DIN EN 60811-404
Bending radius (fixed)	5 x Outer diameter
Bending radius (dynamic)	10 x Outer diameter
No. of torsion cycles	1 Mio.
Torsion speed	35 cycles/min
Torsion stress	± 360 °/m