

M12 male 0° A-cod. with cable shielded

PVC 5x0.34 shielded gy 1m

Male straight M12, 5-pole shielded


with cable sleeves

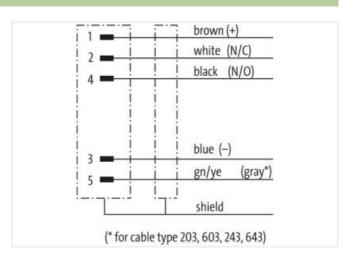
Plastic housings with good resistance against chemicals and oils.

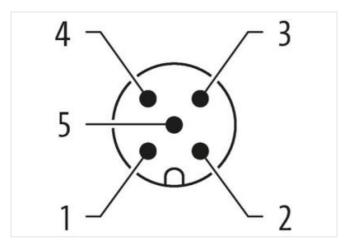
The resistance to aggressive media should be individually tested for your application. Further details on request. Further cable lengths on request.

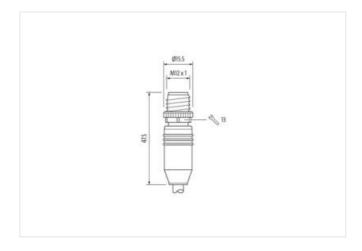
Link to Product

Illustration









Product may differ from Image









Cable length

1 m

Side 1

Tightening torque

0,6 Nm

The information in this Product-PDF has been compiled with the utmost care.

Liability for the correctness completeness and topicality of the information is restricted to gross negligence. Version: 2024-04-19

Murrelektronik GmbH | Falkenstraße 3 | 71570 Oppenweiler | Fon +49 (71 91) 47-0 | Fax +49 (71 91) 47-491000 | shop@murrelektronik.com | shop.murrelektronik.com



Mounting method	inserted, screwed
Coating contact	gold plated
Family construction form	M12
Thread	M12 x 1
Coding	A
Material contact	Copper alloy
Material	PUR
No. of poles	5
Width across flats	SW13
Degree of protection (EN IEC 60529)	IP65, IP66K, IP67
Side 2	
Stripping length (jacket)	20 mm
Coating contact	gold plated
Commercial data	
ECLASS-6.0	27279218
ECLASS-7.0	27279218
ECLASS-8.0	27279218
ECLASS-9.0	27060311
ECLASS-10.1	27060311
ECLASS-11.1	27060311
ECLASS-12.0	27060311
ETIM-5.0	EC001855
customs tariff number	85444290
GTIN	4048879425568
Packaging unit	1
Electrical data Supply	
Operating voltage AC max.	60 V
Operating voltage DC max.	60 V
Current operating per contact max.	4 A
Diagnostics	
Status indication LED	no
Installation Connection	
Stripping length (jacket)	20 mm
Mounting set	M12 x 1
Device protection Electrical	
Additional condition protection degree	inserted, screwed
Pollution Degree Rated surge voltage	3 1,5 kV
Material group (IEC 60664-1)	יא ט, ו
	•
Mechanical data	
Contour for corrugated hose	without
Mechanical data Material data	
Coating locking	Nickeled
Coating of fitting	nickel plated
Locking material	Zinc die-casting
Material screw connection	Zinc die-casting
Mechanical data Mounting data	
Mounting method	inserted, screwed, Shaking protection
Environmental characteristics Climatic	
Operating temperature min.	-25 °C

The information in this Product-PDF has been compiled with the utmost care. Liability for the correctness completeness and topicality of the information is restricted to gross negligence. Version: 2024-04-19



stay connected	
----------------	--

85 °C
depending on cable quality
DIN EN 61076-2-101 (M12)
348
gray
1
5 wires around Core filler twisted
75 mm
75 mm
copper braid, tinned
85 %
Foil
brown, black, blue, white, green-yellow
72,05 g/m
PVC
75 Shore A
lead-free, cadmium-free, CFC-free
5,9 mm
±5%
PVC
5
1,4 mm
±5%
85 Shore A
lead-free, CFC-free
42
0,1 mm
0,34 mm ²
Stranded copper wire, bare
strand class 6
to DIN VDE 0298-4
4,8 A
57 Ω/km @ 20 °C
300 V
500 V
1,5 kV @ 60 s
1,5 kV @ 60 s
1,5 kV @ 60 s
-30 °C
80 °C
-5 ℃
70 °C
UL 1581 § 1100 FT2 UL 1581 § 1090 IEC 60332-2-2
Good, application-related testing
Good, application-related testing Good, application-related testing DIN EN 60811-404