

M12 female 90° A-cod. with cable LED

PUR 4x0.34 bk UL/CSA+drag ch. 0.6m

Female 90° M12, 4-pole 3× LED (PNP)

Art-No. 7005 - M12 Lite - (plastic hexagonal screw) on request


Plastic housings with good resistance against chemicals and oils.

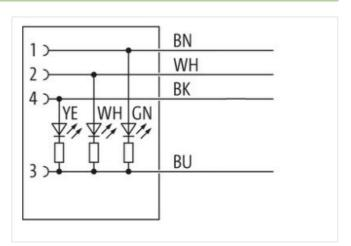
The resistance to aggressive media should be individually tested for your application. Further details on request.

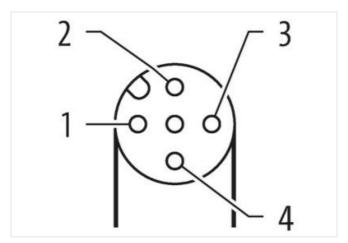
Further cable lengths on request.

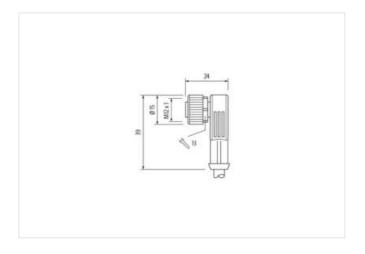
Link to Product

Illustration









Product may differ from Image











Cable length

0,6 m

Side 1

Tightening torque

0,6 Nm

The information in this Product-PDF has been compiled with the utmost care.

Liability for the correctness completeness and topicality of the information is restricted to gross negligence. Version: 2024-04-26



stay connected

Mounting method	inserted, screwed
Family construction form	M12
Thread	M12 x 1
suitable for corrugated tube (internal Ø)	10 mm
Coding	A
Material	PUR
Width across flats	SW13
Degree of protection (EN IEC 60529)	IP65, IP66K, IP67
Commercial data	
ECLASS-6.0	27279218
ECLASS-6.1	27279218
ECLASS-7.0	27279218
ECLASS-8.0	27279218
ECLASS-9.0	27060311
ECLASS-10.1	27060311
ECLASS-11.1	27060311
ECLASS-12.0	27060311
ETIM-5.0	EC001855
customs tariff number	85444290
GTIN	4048879606820
Packaging unit	1
Electrical data Supply	
	24.V
Operating voltage DC Operating voltage DC min.	24 V 18 V
Operating voltage DC max.	30 V
Operating voltage DC max. (UL-listed)	30 V
Current operating per contact max.	4 A
	47
Diagnostics	
Status indication LED	green, white, yellow
Installation Connection	
Mounting set	M12 x 1
Device protection Electrical	
Additional condition protection degree	inserted, screwed
<u> </u>	inserted, screwed
Additional condition protection degree Pollution Degree Rated surge voltage	·
Pollution Degree	3
Pollution Degree Rated surge voltage	3
Pollution Degree Rated surge voltage Material group (IEC 60664-1)	3
Pollution Degree Rated surge voltage Material group (IEC 60664-1) Mechanical data Material data Coating locking	3 0,8 kV I Nickeled
Pollution Degree Rated surge voltage Material group (IEC 60664-1) Mechanical data Material data	3 0,8 kV I Nickeled nickel plated
Pollution Degree Rated surge voltage Material group (IEC 60664-1) Mechanical data Material data Coating locking Coating of fitting	3 0,8 kV I Nickeled
Pollution Degree Rated surge voltage Material group (IEC 60664-1) Mechanical data Material data Coating locking Coating of fitting Locking material	3 0,8 kV I Nickeled nickel plated Zinc die-casting
Pollution Degree Rated surge voltage Material group (IEC 60664-1) Mechanical data Material data Coating locking Coating of fitting Locking material Material screw connection	3 0,8 kV I Nickeled nickel plated Zinc die-casting
Pollution Degree Rated surge voltage Material group (IEC 60664-1) Mechanical data Material data Coating locking Coating of fitting Locking material Material screw connection Mechanical data Mounting data	3 0,8 kV I Nickeled nickel plated Zinc die-casting Zinc die-casting inserted, screwed, Shaking protection
Pollution Degree Rated surge voltage Material group (IEC 60664-1) Mechanical data Material data Coating locking Coating of fitting Locking material Material screw connection Mechanical data Mounting data Mounting method Environmental characteristics Climatic	3 0,8 kV I Nickeled nickel plated Zinc die-casting Zinc die-casting inserted, screwed, Shaking protection
Pollution Degree Rated surge voltage Material group (IEC 60664-1) Mechanical data Material data Coating locking Coating of fitting Locking material Material screw connection Mechanical data Mounting data Mounting method Environmental characteristics Climatic Operating temperature min.	3 0,8 kV I Nickeled nickel plated Zinc die-casting Zinc die-casting inserted, screwed, Shaking protection
Pollution Degree Rated surge voltage Material group (IEC 60664-1) Mechanical data Material data Coating locking Coating of fitting Locking material Material screw connection Mechanical data Mounting data Mounting method Environmental characteristics Climatic Operating temperature min. Operating temperature max.	3 0,8 kV 1 Nickeled nickel plated Zinc die-casting Zinc die-casting inserted, screwed, Shaking protection -25 °C 85 °C
Pollution Degree Rated surge voltage Material group (IEC 60664-1) Mechanical data Material data Coating locking Coating of fitting Locking material Material screw connection Mechanical data Mounting data Mounting method Environmental characteristics Climatic Operating temperature min. Operating temperature max. Additional condition temperature range	3 0,8 kV I Nickeled nickel plated Zinc die-casting Zinc die-casting inserted, screwed, Shaking protection
Pollution Degree Rated surge voltage Material group (IEC 60664-1) Mechanical data Material data Coating locking Coating of fitting Locking material Material screw connection Mechanical data Mounting data Mounting method Environmental characteristics Climatic Operating temperature min. Operating temperature max. Additional condition temperature range Important installation notes	3 0,8 kV 1 Nickeled nickel plated Zinc die-casting Zinc die-casting inserted, screwed, Shaking protection -25 °C 85 °C depending on cable quality
Pollution Degree Rated surge voltage Material group (IEC 60664-1) Mechanical data Material data Coating locking Coating of fitting Locking material Material screw connection Mechanical data Mounting data Mounting method Environmental characteristics Climatic Operating temperature min. Operating temperature max. Additional condition temperature range	3 0,8 kV 1 Nickeled nickel plated Zinc die-casting Zinc die-casting inserted, screwed, Shaking protection -25 °C 85 °C

The information in this Product-PDF has been compiled with the utmost care. Liability for the correctness completeness and topicality of the information is restricted to gross negligence. Version: 2024-04-26



stay connected

Conformity	
Product standard	DIN EN 61076-2-101 (M12)
Installation Cable	
Cable identification	634
Cable Type	3
Jacket Color	black
Type of Certificate	cURus
Amount stranding	1
Stranding	4 wires twisted
wire arrangement	brown, black, blue, white
Cable weigth	36,3 g/m
Material jacket	PUR
Shore hardness jacket	90 ± 5 Shore A
Freedom from ingredients (jacket)	lead-free, cadmium-free, CFC-free, halogen-free, silicone-free
Outer-diameter (jacket)	4,5 mm
Tolerance outer diameter (sheath)	± 5 %
Material wire insulation	PP
Amount wires	4
Outer diameter insulation	1,25 mm
Outer diameter tolerance core insulation	± 5 %
Shore hardness wire insulation	70 ± 5 Shore D
Ingredient freeness wire insulation	lead-free, cadmium-free, CFC-free, halogen-free, silicone-free
Amount strands (wire)	42
Diameter of single wires	0,1 mm
Conductor crosssection (wire)	0,34 mm ²
Material conductor wire	Stranded copper wire, bare
Conductor type (wire)	strand class 6
Traversing distance (C-track)	10 m @ 25 °C horizontal
Current load capacity (standard)	to DIN VDE 0298-4
Current load capacity min. wire	4,8 A
Electrical resistance line constant wire	57 Ω/km @ 20 °C
Nominal voltage power AC max.	300 V
Power frequency withstand voltage power (wire - jacket)	2,5 kV @ 60 s
AC withstand voltage power (wire - wire)	2,5 kV @ 60 s
Min. operating temperature (static)	-40 °C
Max. operating temperature (fixed)	80 °C / 90 °C @ 10000 h Operation
Operating temperature min. (dynamic)	-25 °C
Operating temperature max. (dynamic)	80 °C / 90 °C @ 10000 h Operation
UV resistance	DIN EN ISO 4892-2 A
Flame resistance	UL 1581 § 1090 IEC 60332-2-2 UL 1581 § 1100 FT2
chemical resistance	Good, application-related testing
Gasoline resistance	Good, application-related testing
Oil resistance	Good, application-related testing DIN EN 60811-404
No. of bending cycles (C-track)	10 Mio. @ 25 °C
Bending radius (fixed)	5 x Outer diameter
Bending radius (dynamic)	10 x Outer diameter
No. of torsion cycles	2 Mio.
Torsion speed	35 cycles/min
Torsion stress	± 180 °/m